

Environmental Product Declaration

Date of Issue: September 29th, 2021

Date of Expiration: September 29th, 2026

Product Category Rules

BIFMA PCR for Storage, UNCPC 3812 ISO 14025/14040/14044 and EN 15804

Functional Unit

0.25 m³ of storage space maintained for a 10-year period (1.02 storage units required to meet functional unit)

This EPD was not written to support comparative assertions. EPDs based on different PCRs or different calculation models may not be comparable. When attempting to compare EPDs or life cycle impacts of products from different companies, the user should be aware of the uncertainty in the final results due to and not limited to the practitioner's assumptions, the source of the data used in the study, the specifics of the product modeled, and the software tool used to conduct the study.





Environmental Product Declaration

Canvas Wood Tower

Program Operator	NSF Certification LLC 789 N. Dixboro, Ann Arbor, MI 48105 NSF Certified Environmental Product professor www.m.targs								
Manufacturer Name and Address	www.nsf.org Herman Miller 855 East Main Ave. PO Box 302 Zeeland, MI 49464-0302 USA								
Declaration Number	EPD10635								
Declared Product and Functional Unit	Canvas Wood Tower General Storage Functional Unit: 0.25 m ³ storage maintained for 10 years								
Reference PCR and Version Number	BIFMA PCR for Storage								
Product's intended Application and Use	General Office Storage								
Product RSL	10 years								
Markets of Applicability	North/South America, EMEA, APAC								
Date of Issue	September 29 th , 2021								
Period of Validity	5 years from date of issue								
EPD Type	Product Specific								
Intended Audience	Business-to-Business, Business-to-Consumer								
Range of Dataset Variability	N/A								
EPD Scope	Cradle to Grave								
Year of reported manufacturer primary data	2019								
LCA Software and Version Number	GaBi 9.5.2.49								
LCI Database and Version Number	GaBi Database, Service Pack 40								
LCIA Methodology and Version Number	TRACI 2.1 CML 2001-Oct 2012								
The PCR review was conducted by:	Review Panel Chaired by Dr. Thomas Gloria								
This declaration was independently verified in accordance with ISO 14025: 2006. CEN Norm EN 15804 (2012) serves as the core PCR, with additional considerations from the BIFMA PCR for Storage. □ Internal □ External	Tony Favilla tfavilla@nsf.org								
This reference life cycle assessment was conducted in accordance with ISO 14044 and the reference PCRs:	Herman Miller Background Report for LCA/EPD Creation Tool v1.4 Matt Van Duinen - WAP Sustainability Consulting matt@wapsustainability.com								
This life cycle assessment was independently verified in accordance with ISO 14044 and the reference PCR by:	Jack Geibig - EcoForm jgeibig@ecoform.com Jack Heilig								
References	BIFMA PCR for Storage: UNCPC 3812 ISO 14025/40/44; 2006 EN 15804:2012+A1; 2013 Herman Miller Background Report for LCA/EPD Creation Tool v1.4								

Environmental declarations from different programs (ISO 14025) may not be comparable. Comparison of the environmental performance of Products using EPD information shall be based on the product's use and impacts at the building level, and therefore EPDs may not be used for comparability purposes when not considering the building energy use phase as instructed under this PCR. Full conformance with the PCR allows EPD comparability only when all stages of a life cycle have been considered. However, variations and deviations are possible". Example of variations: Different LCA software and background LCI datasets may lead to differences results for upstream or downstream of the life cycle stages declared.

Product Description

Canvas Storage is multifunctional storage that routes power and data and houses personal items and work tools. More than a place to keep your snacks, the system supports work surfaces and provides seating for colleagues who stop by to chat. Multiple material options harmonize with the rest of the Canvas Office Landscape.

Canvas Storage is designed as a kit of parts, offering a number of options to customize your workstation. These include credenzas, surfaces, screens, lateral files, towers, hutches, and various accessories allowing for a customized solution to match your needs.



Company Description

Herman Miller creates inspiring designs to help people do great things at work, for learning, for wellness, at home, wherever people are. Our designs and the designers who work with us solve real problems for people and their organizations. This way of thinking about design has led us to be recognized as an innovator in furnishings, personal work accessories, and strategic services.

Our Sustainability Goals

We will be Resource Smart, Eco-inspired, and Community Driven.

Resource Smart

- · Zero Waste
- Net Zero Water
- Net Zero Energy

Eco-inspired Design

- · All products designed for the environment
- · All products BIFMA level 3 certified
- · Closed-Loop recycling of used product

Community Driven

- · All employees engaged in Earthright
- · All suppliers committed to being Resource Smart

Supplier Support

At Herman Miller, we are committed to working closely with our suppliers to reduce our collective impact on the environment. We encourage our suppliers to minimize their operations' environmental impacts and require they assist us in decreasing our facilities' environmental effects.

Manufacturing Location

10201 Adams St, Holland, MI 49423, United States 1 Portal Rd, Bowerhill, Melksham, SN12 6GN, United Kingdom

Warranty

Backed by Herman Miller's 12-year, 24/7 warranty

Design for the Environment Criteria

Our commitment to corporate sustainability naturally includes minimizing the environmental impact of each of our products. Our Design for the Environment team applies environmentally sensitive design standards to both new and existing Herman Miller products, and goes beyond regulatory compliance to thoroughly evaluate new product designs in key areas:

Material Chemistry and Safety of Inputs

What chemicals are in the materials we specify, and are they the safest available?

Disassembly

Can we take products apart at the end of their useful life, to recycle their materials?

Recyclability

Do the materials contain recycled content, and more importantly, can the materials be recycled at the end of the product's useful life?

Life Cycle Assessment (LCA)

Have we optimized the product based on the entire life cycle?

Product Environmental Data

80% Recycled Content 1% Post-Consumer 79% Pre-Consumer Up to 4% Recyclability *

Environmental Certifications

BIFMA level[™] 3 Indoor Advantage[™] Gold

Packaging

Returnable packaging is available.

Additional information, including installation and recycling instructions, can be found at https://www.hermanmiller.com

MATERIAL DECLARATION

Functional Unit

0.25 m³ of general storage space maintained over a 10-year period, including packaging materials used for the final assembled product.

Reference Flow and Product Specifications

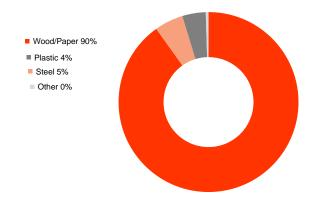
This study modeled 1.02 Canvas wood tower storage units (product number FF50M.512242WRL3L919191KC) with 0.25 m³ of storage space, a lock, and a coat rod under a high fixed shelf. This storage unit is determined to be a representative product based on sales of the variations.

System Boundary

Cradle-to-Grave

Content Declaration

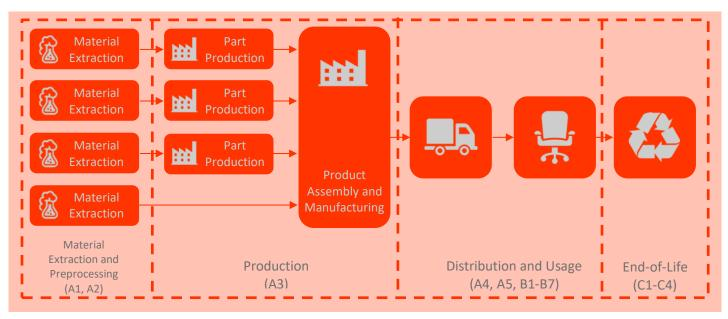
The table to the right details the materials included in the full product detailed above and summarized in the chart below. In order to achieve the functional unit, 1.02 tower storage units is required.



Material	Mass (kg)	Mass (%)	Resource
Particle Board	34.25	92%	Recycled Content
Polypropylene	1.43	4%	Virgin Non-renewable
Steel	1.20	1%	Recycled Content
Adhesive	0.18	<1%	Virgin Non-renewable
Zinc	0.13	<1%	Virgin Non-renewable
Polyamide 6/6 (PA66)	0.08	<1%	Virgin Non-renewable
Polyamide 6 (PA6)	0.06	<1%	Virgin Non-renewable
Other Materials	0.05	<1%	Virgin Non-renewable
Tota	I 37.38	100%	

Packaging*	Mass (kg)	Mass (%)	Resource
Corrugate	5.44	95%	Recycled Content
Expanded polystyrene	0.15	3%	Virgin Non-renewable
PET Banding (Polyester)	0.14	2%	Virgin Non-renewable
Tota	ıl 5.73	100%	

^{*}Returnable/reusable shipping blankets also available



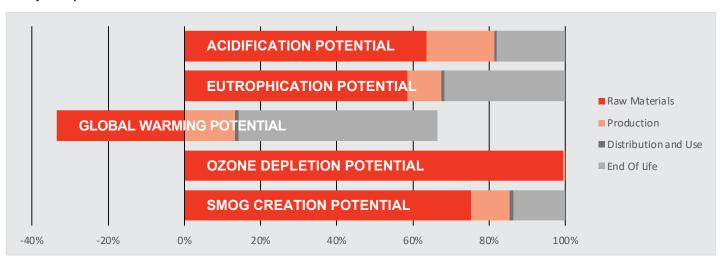
Overview of Life Cycle Stages

Life Cycle Impact Assessment – BIFMA PCR for United States Production

Environmental Impacts were calculated using the GaBi software platform. Impact results according to the BIFMA PCR have been calculated using TRACI 2.1 characterization factors, as well as LCI indicators for primary energy and water usage. Results presented in this report are for 0.25 m³ of storage maintained for 10 years. Additionally, the results are relative expressions and do not predict impacts on category endpoints, the exceeding of thresholds, safety margins, or risks.

	LCIA Impact Category	Unit	Total	Raw Material Production	Product Production	Distribution and Retail	End of Life	
8	Acidification Potential	kg SO₂ eq	6.39E-02	4.06E-02	1.14E-02	4.62E-04	1.15E-02	
*	Eutrophication Potential	kg N eq	1.07E-02	6.27E-03	9.57E-04	7.42E-05	3.40E-03	
*	Global Warming Potential	kg CO₂ eq	8.21E+00	-8.38E+00	3.30E+00	2.53E-01	1.30E+01	
Sm	Photochemical Ozone Creation Potential (Smog)	kg O₃ eq	8.61E-01	6.48E-01	8.71E-02	9.08E-03	1.17E-01	
© °	Ozone Depletion Potential	kg CFC-11 eq	2.71E-07	2.70E-07	1.37E-09	3.80E-17	1.70E-15	
	LCI Impact Category	Unit	Total	Raw Material Production	Product Production	Distribution and Retail	End of Life	
*	Primary Energy Demand (Renewable and Non-Renewable)	MJ (net cal value)	4.30E+02	3.69E+02	4.93E+01	1.91E+00	1.02E+01	
**	Fresh Water Consumption	kg	7.10E+01	5.35E+01	1.05E+01	3.70E-01	6.64E+00	

Life Cycle Impacts of Canvas Wood Tower



APPENDIX: EN 15804

In addition to the previous results, impact results according to EN 15804 have been calculated using CML characterization factors, as well as LCI indicators required. Results presented in this report are relative expressions and do not predict impacts on category endpoints, the exceeding of thresholds, safety margins, or risks.

Modeling Assumptions

In order to comply with EN 15804, several modeling assumptions had to be altered from the previous BIFMA PCR-based results, as outlined here. The life cycle modules are aggregated differently according to the table below and Module D is included to calculate the benefits from the end-of-life scenarios including recycling materials, landfill gas capture, and waste-to-energy. Modules for which specific scenario data are not provided below were considered within the scope of study but had no relevant impact. As such, the relevant tables for these stages are not presented here.

Functional Unit

Parameter	Value
Functional Unit	0.25 m ³ of Storage
Reference Flow	0.47 storage units
Reference Service Life Required	10 years

A4: Transport to the Building Site

Parameter	Value per functional unit
Transportation Type	Diesel Truck
Fuel Consumption	0.164 kg
Distance	2253 km
Capacity Utilization	61%

A5: Installation in the Building

Parameter	Value per functional unit
Packaging Waste Produced	2.69 kg

Reference Service Life

Parameter	Value per functional unit
Reference Service Life	10 Years
Design Application Parameters	Use as indicated in product brochure and warranty
Declared Product Properties	Properties given in product description on page 4

End-of-Life

Parameter	Value per functional unit
Weight of Product Collected	20.6 kg
Weight to Recycling	2.9 kg
Weight to Energy Recovery	3.6 kg
Weight to Landfill	14.1 kg
Distance to Recycling	64 km
Distance to Energy Recovery	64 km
Distance to Landfill	64 km

Life Cycle Stages

The results are provided according to the following life cycle modules:

Module	Description	Module	Description	Module	Description
A1	Product Stage: Raw Material Supply	B1	Use Stage: Use	C1	EOL: Deconstruction
A2	Product Stage: Transport	B2	Use Stage: Maintenance	C2	EOL: Transport
А3	Product Stage: Manufacturing	В3	Use Stage: Repair	C3	EOL: Waste Processing
A4	Construction Process Stage: Transport	B4	Use Stage: Replacement	C4	EOL: Disposal
A5	Construction Process Stage: Installation	B5	Use Stage: Refurbishment	D	Benefits beyond system
		B6	Operational Energy Use		
		B7	Operational Water Use		

LCA Results - United States Production

CML Results - United States Production - 0.25 m³ of storage space maintained for 10 Years

Impact Category	A1-A3	A4	A5	B1	B2	В3	B4	B5	В6	В7	C1	C2	C3	C4	D
ADP-elements [kg Sb eq]	1.19E-04	3.79E-08	8.84E-10	0.00E+00	3.75E-08	0.00E+00	5.09E-08	-3.66E-05							
ADP-fossil fuel [MJ]	1.43E+02	1.45E+00	8.44E-02	0.00E+00	1.44E+00	0.00E+00	7.01E+00	-1.16E+01							
AP [kg SO ₂ eq]	4.28E-02	2.55E-04	3.31E-05	0.00E+00	2.52E-04	0.00E+00	3.05E-03	-4.58E-03							
EP [kg Phosphate eq]	8.08E-03	6.97E-05	8.37E-05	0.00E+00	6.90E-05	0.00E+00	8.30E-03	-1.07E-03							
GWP [kg CO ₂ eq]	-5.08E+00	1.23E-01	1.30E-01	0.00E+00	1.21E-01	0.00E+00	1.29E+01	-1.45E-01							
ODP [kg CFC 11 eq]	2.49E-07	2.10E-17	1.70E-17	0.00E+00	2.07E-17	0.00E+00	1.68E-15	-1.74E-13							
POCP [kg Ethene eq]	5.62E-03	-8.64E-05	2.47E-05	0.00E+00	-8.56E-05	0.00E+00	2.55E-03	-3.56E-04							

ADP=Abiotic Depletion Potential; AP=Acidification Potential; EP=Eutrophication Potential; GWP=Global Warming Potential; ODP=Ozone Depletion Potential; POCP=Photochemical ozone creation potential

Resource Use and Waste - United States Production - 0.25 m³ of storage space maintained for 10 Years

Impact Category	A1-A3	A4	A5	B1	B2	В3	B4	B5	B6	В7	C1	C2	C3	C4	D
RPR _E [MJ]	2.14E+02	7.02E-02	6.28E-03	0.00E+00	6.95E-02	0.00E+00	5.58E-01	-1.56E+01							
RPR _M [MJ]	0.00E+00														
RPR _T [MJ]	2.14E+02	7.02E-02	6.28E-03	0.00E+00	6.95E-02	0.00E+00	5.58E-01	-1.56E+01							
NRPR _E [MJ]	2.04E+02	1.73E+00	9.58E-02	0.00E+00	1.72E+00	0.00E+00	7.86E+00	-1.80E+01							
NRPR _M [MJ]	0.00E+00														
NRPR _⊤ [MJ]	2.04E+02	1.73E+00	9.58E-02	0.00E+00	1.72E+00	0.00E+00	7.86E+00	-1.80E+01							
SM [kg]	1.80E-01	0.00E+00													
RSF [MJ]	0.00E+00														
NRSF [MJ]	0.00E+00														
FW [m ³]	6.40E-02	3.03E-04	6.64E-05	0.00E+00	3.00E-04	0.00E+00	6.34E-03	-7.44E-03							
HWD [kg]	4.07E-07	1.46E-10	1.45E-11	0.00E+00	1.44E-10	0.00E+00	1.31E-09	-1.39E-08							
NHWD [kg]	1.89E+00	1.57E-04	4.18E-02	0.00E+00	1.56E-04	0.00E+00	4.18E+00	-1.07E-01							
RWD [kg]	9.34E-03	4.16E-06	1.13E-06	0.00E+00	4.12E-06	0.00E+00	1.08E-04	-6.63E-04							
CRU [kg]	0.00E+00														
MFR [kg]	4.97E-01	0.00E+00	1.34E-02	0.00E+00	1.34E+00	0.00E+00	0.00E+00	0.00E+00	0.00E+00						
MER [kg]	0.00E+00	0.00E+00	1.64E-02	0.00E+00	1.64E+00	0.00E+00	0.00E+00	0.00E+00	0.00E+00						
EE [MJ]	0.00E+00														

RPR_E=Renewable Primary Energy from Non-Materials; RPR_M =Renewable Primary Energy from Materials; RPR_M = Total Renewable Primary Energy from Materials; RPR_M = Total Renewable Primary Energy from Materials; RPR_M = Total Renewable Primary Energy from Materials; RPR_M = Non-Renewable Primary Energy from Non-Renewable Primary Energy from Materials; RPR_M = Non-Renewable Primary Energy from Non-Renewable Primary