

UWL REPOSITORY

repository.uwl.ac.uk

Privacy protection for e-health systems by means of dynamic authentication and three-factor key agreement

Zhang, Liping, Zhang, Yixin, Tang, Shanyu ORCID: https://orcid.org/0000-0002-2447-8135 and Luo, He (2018) Privacy protection for e-health systems by means of dynamic authentication and three-factor key agreement. IEEE Transactions on Industrial Electronics, 65 (3). pp. 2795-2805. ISSN 0278-0046

http://dx.doi.org/10.1109/TIE.2017.2739683

This is the Accepted Version of the final output.

UWL repository link: https://repository.uwl.ac.uk/id/eprint/3646/

Alternative formats: If you require this document in an alternative format, please contact: <u>open.research@uwl.ac.uk</u>

Copyright:

Copyright and moral rights for the publications made accessible in the public portal are retained by the authors and/or other copyright owners and it is a condition of accessing publications that users recognise and abide by the legal requirements associated with these rights.

Take down policy: If you believe that this document breaches copyright, please contact us at <u>open.research@uwl.ac.uk</u> providing details, and we will remove access to the work immediately and investigate your claim.

Privacy Protection for E-health Systems by Means of Dynamic Authentication and Three-factor Key Agreement

L.P. Zhang, Y.X. Zhang, Shanyu Tang, Senior Member, IEEE and H. Luo

Abstract—During the past decade, the electronic healthcare (e-health) system has been evolved into a more patient-oriented service with smaller and smarter wireless devices. However, these convenient smart devices have limited computing capacity and memory size, which makes it harder to protect the user's massive private data in the e-health system. Although some works have established a secure session key between the user and the medical server, the weaknesses still exist in preserving the anonymity with low energy consumption. Moreover, the misuse of biometric information in key agreement process may lead to privacy disclosure, which is irreparable. In this study, we design a dynamic privacy protection mechanism offering the biometric authentication at the server side whereas the exact value of the biometric template remains unknown to the server. And the user anonymity can be fully preserved during the authentication and key negotiation process because the messages transmitted with the proposed scheme are untraceable. Furthermore, the proposed scheme is proved to be semantic secure under the Real-or-Random Model. The performance analysis shows that the proposed scheme suits the e-health environment at the aspect of security and resource occupation.

Index Terms—electronic healthcare system, authentication, privacy protection, key agreement

I. INTRODUCTION

ELECTRONIC healthcare (e-health) systems are getting increasingly popular in moving patients from hospital ward rooms into their homes. Many applications such as Home Health Monitoring (HHM) and Personal Health Records (PHRs) are developed in order to manage chronic diseases and enable patients' self-care. During the last decade, Internet-capable terminals with smaller size have been replacing the old-fashioned desktops and medical equipment. Various handhold and wearable devices (e.g. tablets, smart watches and smart bands) may act as communicators, sensors and monitors with the advances in Internet of Things (IoT) technologies [1]. Usually, these devices are deployed on a patient's body or in surrounding environments collecting real-time data, transmitting them to the remote server, and then to the clients. Diagnoses and emergency decisions can be made according to the received information and the personal electronic health records. In the e-health systems, for example, a patient suffering from a cardiac disease is equipped with a number of small sensors on her/his body to monitor some vital signs such as heart rate, blood pressure, blood oxygen level, etc. The medical sensors collect the physical data and then transmit them to a medical server. After receiving the physical data, the medical server establishes a PHR for each patient. So the doctor checks the patient's PHR and gives a more accurate diagnosis for the patient according to the PHR and the continuous monitoring data collected by the sensors. Through the e-health system, the patients can enjoy the health care and medical treatment timely at home. Moreover, emergency circumstances such as a heart attack can be detected quickly and the patient's life can be saved.

However, the natural defect of wireless communications raises a big concern about privacy preserving in e-health services. As shown in Figure 1, most of the entities in the system are connected to each other wirelessly where the adversaries may extract numerous useful information by passive attacks. Tracing the origin of data is one of these means, which are easily overlooked. Generally speaking, the user's location can be acquired and the login time and frequency can be derived immediately. Combined with some information by googling that particular place, it is easy to conclude the user's job, work place, home address and many other information, which largely reduces the difficulty of guessing the real identity and the correct password of the user. And when the least expected thing happens, unauthorized adversaries may get access to the patient's current health condition, medical history and other binding information like mobile phone number and credit card number. The patient will suffer much more than the illness itself. Considering the worst condition, if the adversary has an attempt at harming the patient, she/he may modify the patient's vital health information. And when these modified messages are transmitted to doctors, wrong prescription can be made and the patient's life may be threatened.

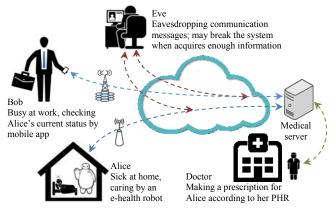


Fig. 1. An application scenario and the potential attacks of the e-health.

Since medical data are transmitted and exposed to the unsecured public network, the patients' privacy is susceptible to several attacks [2]. To deal with this situation, authenticated key agreement schemes have been applied to provide mutual authentication and session key negotiation between the authorized user and the server with various technologies [3-8]. And the shared session key can be used to encrypt/decrypt the medical information over the public network to ensure the confidentiality and integrity of the data communications in an e-health system.

In order to construct a secure session key as required, some key agreement schemes have been proposed [3-5]. Yoon and Yoo employed elliptic curve cryptography (ECC) to generate a shared session key [3]. Based on Chebyshev chaotic maps, Farash et al.'s scheme [4] achieved mutual authentication and key agreement between the user and the server. Das et al. applied passwords and smart cards to design a two-factor key agreement scheme with the help of hash functions [5]. However in 2014, two-factor key agreement schemes without adopting asymmetric primitives were proved to be not privacy-preserving, as they were unable to preserve the user anonymity [9]. Furthermore, if the user's password is verified with a related value in the

smart card, these schemes are subject to smart card breach attacks [9]. Since user anonymity including the untraceability is not considered or not provided in above schemes [3-5], these key agreement schemes are not suitable for e-health systems.

To achieve privacy-preserving in designing an authenticated key agreement scheme, one solution is applying public-key mechanisms. Li et al. adopted ECC to construct a key agreement scheme with user anonymity and the untraceability by using the technology of smart cards [6]. Tsai et al. also proposed a privacy preserving authentication scheme based on ECC [7], which was an improvement of Li et al.'s scheme [6]. Although both schemes realize user anonymity and the untraceability, they are not suitable for an e-health circumstance due to the usage of time-consuming operations such as the scalar multiplication and the point addition of an elliptic curve. And the smart sensors deployed in the e-health system cannot afford the large power consumption at the aspect of computation and communication, especially the wearable devices and implanted smart chips. So the time-consuming operations should be avoided in the design of authenticated key agreement schemes for an e-health system. In addition, Li et al.'s scheme [6] and Tsai et al.'s scheme [7] are both suffered from the smart card loss attack.

Another approach is to perform a symmetric three-factor authentication, which means adding a step of matching biometric features to the scheme. Amin et al. [8] took a step in designing a secure three-factor key agreement scheme using biometrics, passwords and smartcards for e-health systems. Their scheme is efficient since only hash functions and biohash functions are involved. Though their scheme employs random numbers and biohash functions to achieve user anonymity, it fails to provide the untraceability. In theory, a lightweight three-factor key agreement scheme could be adaptable to the e-health system environment better with the help of biohash technology. However, the usage of the biometrics should be more careful in some existing schemes [3, 10-16], since the leakage of the biometrics could lead to more security problems. Moreover, it is also known that the biometric characteristics are not like passwords that can be changed at will. Once the biometric template is revealed, the damage to user's privacy is irreparable.

In 2009, Fan and Lin proposed an idea of truly three-factor authentication [17]. Their studies showed that

the biometric characteristics should be verified at the server side rather than at the user's smart card while the exact value of the biometric information remains unknown to the server. However, this idea is not easy to achieve. The difficulty lies not only in the aforementioned verification process, but also in the transmission forms of the biometric information to make sure that even if the adversary controls the entire communication channel, she/he is unlikely to obtain the user's real identity or to find the connection between any two messages.

In this study, we present a practical authenticated key agreement scheme, which can meet the security needs and the computational demands of e-health systems. We focus on solving the aforesaid problems in biometric authentication and key negotiation process and providing the user's privacy effectively and efficiently. The main contributions of our work are described below.

Secure biometric authentication on the server. In our proposed scheme, the medical server is responsible for checking the user's validity. To prevent the server from knowing the biometric template, a random string is combined with it using the exclusive-or operation and then the two masked strings are matched at the server side instead of matching the real template with the biometric characteristic. Besides, all these masked strings are protected by hash or biohash functions during the authentication and key negotiation process. Thus, the medical server can verify the biometric characteristics without storing and obtaining the exact values in our design.

Strong privacy protection. In the storage devices like smart cards and the database, the biometric templates are protected by random numbers, which makes sure that only the user has the possession of the real value. Aiming at anonymity and untraceability, a dynamic mechanism is proposed to break the linkage of the transmitted messages. The relevant values in the database and the smart card will be updated after each successful login. Furthermore, we have proved our scheme to be semantic secure under Real-or-Random Model.

Efficiency. The proposed scheme is lightweight since only hash functions and biohash functions are adopted during the whole procedure. In addition, no verification process needs to be performed at the user

side, which reduces the redundancy in authentication process.

The rest of our paper is organized as follows. Section II introduces the related work including a brief development history and some common mistakes in designing three-factor authentication schemes. We describe the detail of our proposed scheme in Section III and prove it to be secure under the Real-or-Random Model in Section IV. Section V shows the evaluation result of the proposed scheme. The paper is concluded in Section VI.

II. RELATED WORK

Public key cryptography has already been applied to control the access to the remote healthcare server. Three-factor schemes based on discrete logarithm problem [18, 19], extended chaotic maps [4, 10, 20] and bilinear pairing [11] have been proposed regardless of large computational cost. To reduce the execution time, many schemes based on ECC [3, 6, 7, 21-24] have been suggested. In 2009, Fan and Lin [17] proposed a three-factor authentication scheme using both asymmetric and symmetric cryptosystems which could meet most security needs. But Yeh et al. [21] showed that Fan and Lin's scheme could not resist the insider attack and presented a new three-factor scheme based on elliptic curve discrete logarithm problem (ECDLP). Unfortunately, Wu et al. [23] found some weaknesses in Yeh et al.'s scheme, such as useless user identity, no session key, no mutual authentication and suffering from impersonation attacks. And then they proposed another new scheme. Although these schemes have been improved gradually with better security and efficiency [24], the cost is still not low enough for the mobile devices and the smart chips, which are widely deployed in e-health systems.

To solve this problem, many schemes adopted one-way hash functions to improve the efficiency [12-16, 25, 26]. However, design flaws occurred more frequently in hash-based schemes than asymmetric ones. In 2010, Li and Hwang [12] proposed a three-factor authentication scheme by applying only hash functions. Soon after their publication, Li et al. [13] pointed out that the man-in-the-middle attack existed in their scheme. Later on, Das [14] claimed that Li and Hwang's scheme had some disadvantages and then presented a new

biometric-based scheme. Li et al.'s scheme was also improved by Das [14] for lack of password updating phase. However, An [15] pointed out that Das's scheme suffered from the insider attack, the password guessing attack and the impersonation attack. An also presented an improved scheme. Unfortunately, Khan and Kumari [16] demonstrated that An's scheme was vulnerable to the password guessing attack and other security failures occurred like lack of mutual authentication and user anonymity. Recently, some solutions using biohash functions have been proposed to balance the contradictory of security and efficiency in e-health systems [25, 26]. As only hash function and biohash function are involved, these schemes achieve high performance.

In 2014, Wang and Wang [9] proved that the two-factor schemes adopting symmetric algorithms failed to preserve user anonymity. Additionally, they drew a conclusion that smart card breach attacks may break the entire system if the verification value is stored in the smart card. Through rigorous analysis, biometric features could be used to solve the problem. Many attempts have been proposed involving three-factor authentication techniques [3, 10-16]. But this method is not easy to accomplish. During our study of existing three-factor schemes, we witnessed many common misuses of biometric information. For example, great hidden hazards exist because of the biometric template is stored in the smart card or transmitted on an insecure channel without any protection [3, 10]. If the smart card is obtained by an adversary, the biometric template can be easily extracted by side-channel attacks or reverse engineering. The transmitted biometric data can be obtained by eavesdropping the communication channel. In some schemes, biometric information is used as a part of the input of a hash function [11-16]. In this situation, valid biometric data cannot pass the verification process unless they are exactly the same with the template in a tiny probability. Thus, these schemes cannot be put into practice.

In fact, these misuses can be avoided by applying biohash functions into the scheme. The biohash function is designed to map an individual's biometric feature to a specific binary string that has a tolerance of noise [27, 28]. It means that if the inputs are not exactly the same but in a bearable threshold, the outputs of the biohash function will be equal. Also, the biohash function holds one-way property like the hash function.

There are many ideas proposed in the literature, such as error-correcting codes [29], fuzzy commitments [30], fuzzy extractors [27, 31] and fuzzy vaults [32, 33]. These algorithms have already been referenced in newly presented key agreement schemes. In 2011, Huang et al. [34] proposed a generic framework for three-factor authentication using fuzzy extractors. They claimed that their scheme could provide secure three-factor authentication and preserve user privacy. Later in 2014, Yu et al. [35] presented an improvement of Huang et al.'s framework by applying fuzzy vaults. More efficiency and practicality have been achieved in their approach; and they proved their scheme in the random oracle model.

Apparently, applying biohash functions is just a proper way of using biometric information in the scheme. Some biohash-based authentication schemes cannot solve the problems of suffering the smart card breach attack and not providing the user anonymity [3, 10-16]. After analyzing the existing schemes, we draw a conclusion that the weakness lies in verifying biometric information stored in the smart card rather than on the server. Thus the server has no idea about whether the verification is performed correctly. In addition, the user's anonymity including untraceability should be protected to provide strong privacy protection. If the adversary breaks into a database containing the user's biometric templates, these data can be used as a dictionary to break other systems with similar structure. Although the biometric database is not revealed on a large scale like the identity and password databases, a prevention step should be taken before it really happens.

III. OUR PROPOSED SCHEME

Since our scheme only adopts hash functions and biohash functions, extra steps should be taken to meet the security needs of e-health systems. In this section, we first introduce a dynamic mechanism in our proposed scheme including a dynamic table maintained on the medical server. After that, the details of the scheme are presented. Some notations are used to describe the scheme clearly, as shown in Table I.

TABLE I

NOTATIONS USED IN THIS PAPER

Notation	Description				
U_i	The i^{th} user (could be a patient, a				
	doctor or a relative) participates in a				
	phase				
S	The medical server of the e-health				
	system				
ID_i, PW_i	The identity and the password of U_i				
T_i, B_i	The biometric template and the				
	biometric data of U_i				
S	The master key of the medical server				
IDsc	The identity of the smart card				
<i>r</i> _x	High-entropy random numbers				
C_j	The j^{th} transmitted value in this				
	scheme				
$h(\cdot)$	A collision free hash function				
$h_{Bio}(\cdot)$	A secure biohash function				
Δ	A matching algorithm of biometrics				
\oplus	The exclusive-or operation				
//	The concatenation operation				
$f(\cdot)$	Dynamic strings generating				
	algorithm				

Traditionally, an identity-password table is stored in the remote database offering verification at the server. The login request message usually consists of a pair of the identity and the password or its hash value. After receiving the login message, the server searches for the identity in the database and then compares the corresponding password or the hash value with the receiving string. However, this table structure is likely to suffer from the stolen verifier attack and the insider attack, let alone the violence of the user anonymity and untraceability. To deal with these weaknesses, a dynamic verification table and a new authentication process are presented in our scheme as shown in Figure 2.

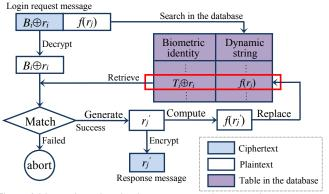
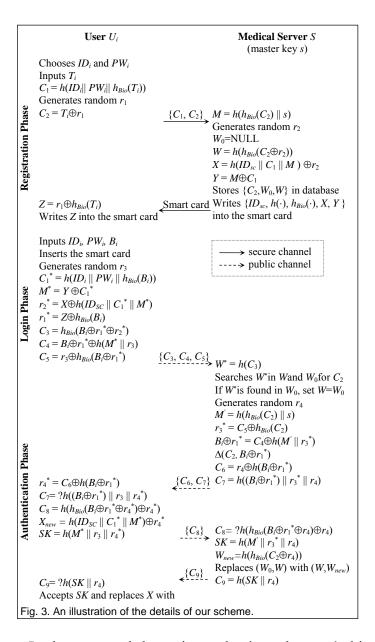


Fig. 2. A biometric authentication process on the server in our proposed scheme.

The login request message contains the user's biometric feature B_i which has just been scanned on the remote terminal and combined with the random number r_i (extracted from the smart card) by using an exclusive-or operation. With the help of another random number r_j , a dynamic string generated by a particular algorithm $f(\cdot)$ is also included to locate the corresponding masked biometric template $T_i \oplus r_i$ in the database. Here $f(\cdot)$ is a one-way and collision-free algorithm. Then the server matches two masked strings $B_i \oplus r_i$ and $T_i \oplus r_i$. If the result is beyond a bearable threshold, the server aborts the session. Otherwise, a new random number r_j' is generated for next login and $f(r_j)$ is replaced by $f(r_j')$ in the database. Meanwhile the smart card updates the random number r_j with r_j' . Note that $B_i \oplus r_i$ in the login request message and r_j' in the response message are not in plaintext during the transmitting process.



In the proposed dynamic mechanism, the user's biometric characteristics are not exposed to the server whereas the verification process can still be performed successfully. Even if the dynamic verification table is stolen, the adversary cannot obtain the biometric templates. Furthermore, a new random number will be generated after every successful login preparing for next conversation. The linkage in the messages that come from the same user has been greatly reduced due to its randomness. Thus, the users in this mechanism are anonymous and untraceable literally. Next, we describe the details of our proposed dynamic authentication and three-factor key agreement scheme for e-health systems, as shown in Figure 3.

A. Registration Phase

In order to be a legal member of the system, a new user U_i needs to register with the medical server S by performing the following three steps. Thereafter, the user U_i is issued with a smart card; the medical server S stores the protected biometric information of the user U_i in its database.

Step R1: the user U_i chooses his/her identity ID_i and password PW_i which she/he can remember easily. The terminal device then acquires U_i 's biometric data T_i as a template and uses it to compute $C_1=h(ID_i||PW_i||h_{Bio}(T_i))$. Next, the terminal device masks the user U_i 's biometric template T_i with a random integer r_1 by computing $C_2=T_i\oplus r_1$. Then the user U_i sends $\{C_1,C_2\}$ as a registration request message to the medical server S in a secure channel.

Step R2: after receiving the registration request from the user U_i , the medical server *S* combines its master key *s* with U_i 's private information C_2 by calculating $M=h(h_{Bio}(C_2)||s)$. For the further verification process, the medical server *S* selects another random integer r_2 and computes $W=h(h_{Bio}(C_2\oplus r_2))$, $X=h(ID_{sc}||C_1||M)\oplus r_2$ and $Y=M\oplus C_1$. Next the medical server *S* stores $\{C_2, W_0, W\}$ in its database where W_0 equals NULL. Then the medical server *S* writes $\{ID_{sc}, h(\cdot), h_{Bio}(\cdot), X, Y\}$ into the smart card. And the smart card is delivered to the patient user U_i in a secure way.

*Step R*3: the user U_i writes $Z=r_1 \oplus h_{Bio}(T_i)$ into the receiving smart card, thus finishing the registration phase successfully.

B. Login Phase

The user U_i needs to perform the following operations in order to be authenticated by the medical server *S* when the user U_i wants to get some information from the medical server *S*.

Step L1: the user U_i inputs her/his identity ID_i and password PW_i into the terminal device and then allows a scan to gain the patient user U_i 's biometric information B_i . Also, the user U_i should insert her/his smart card into the terminal card reader.

Step L2: next, the user U_i chooses a random integer r_3 and uses the messages stored in the smart card to

compute some valuable information $C_1^* = h(ID_i || PW_i || h_{Bio}(B_i)), M^* = Y \oplus h(C_1^*), r_2^* = X \oplus h(ID_{SC} || C_1^* || M^*)$ and $r_1^* = Z \oplus h_{Bio}(T_i).$

Step L3: for the login request message, the smart card calculates $C_3 = h_{Bio}(B_i \oplus r_1^* \oplus r_2^*)$, $C_4 = B_i \oplus r_1^* \oplus h(M^* || r_3)$ and $C_5 = r_3 \oplus h_{Bio}(B_i \oplus r_1^*)$ and then sends $\{C_3, C_4, C_5\}$ to the medical server *S*.

C. Authentication Phase

This phase should be executed after the medical server receives a login request. The user U_i and the medical server *S* can authenticate each other and then negotiate a common session key *SK* by performing the following steps.

Step A1: firstly, the medical server S searches W^* in the dynamic verification table (shown in Fig. 4) and obtains the corresponding C_2 . The medical server S first searches the column "Dynamic string (W)", and if a value equals to W^* , the corresponding value in column "Biometric identity" will be extracted as C_2 . Otherwise, the medical server continues to search the column "Dynamic string (W_0)" to see if a value equals to W^* . If successful, the medical server extracts the corresponding value C_2 and replaces W with the value of W_0 . Otherwise, the medical server S rejects the user U_i 's login request.

Biometric identity (C_2)	Dynamic string (W ₀)	Dynamic string (W)	
01001011	NULL	01110100	
01100110	11001010	10111011	
:	:	:	_
10101010	10110101	01011111	< <u>−</u> W [*]
:			

Fig. 4. Our proposed dynamic verification table.

Step A2: next, the medical server S generates a random number r_4 and computes $M'=h(h_{Bio}(C_2)||s)$, $r_3^*=C_5\oplus h_{Bio}(C_2)$ and $B_i\oplus r_1^*=C_4\oplus h(M'||r_3^*)$. Then it checks if $B_i\oplus r_1^*$ and C_2 are within a bearable threshold [20]. The session is terminated immediately if the threshold is larger than a presupposed value. On the contrary, the medical server S sends { C_6 , C_7 } to the user U_i where C_6 equals to $r_4\oplus h(B_i\oplus r_1^*)$ and C_7 equals to $h((B_i\oplus r_1^*)||r_3^*||r_4)$.

Step A3: after receiving the information $\{C_6, C_7\}$ from the medical server S, the user U_i computes

 $r_4^* = C_6 \oplus h(B_i \oplus r_1^*)$ and verifies whether the equation $C_7 = ?h((B_i \oplus r_1^*) ||r_3||r_4^*)$ holds or not. If the verification succeeds, the user U_i computes the session key $SK = h(M^* ||r_3||r_4^*)$ and $X_{new} = h(ID_{SC} ||C_1^*||M^*) \oplus r_4^*$. After that, the user U_i sends $C_8 = h(h_{Bio}(B_i \oplus r_1^* \oplus r_4^*) \oplus r_4^*)$ as a confirmation value to the medical server S.

Step A4: after receiving the confirmation of the user, the medical server *S* checks the validity of *C*₈ by comparing it with $h(h_{Bio}(B_i \oplus r_1^* \oplus r_4) \oplus r_4)$. If these two values are the same, the medical server *S* accepts the session key $SK=h(M'||r_3^*||r_4)$ and computes $W_{new}=h(h_{Bio}(C_2 \oplus r_4))$. Then it replaces (W_0 , W) with (W, W_{new}) for the user U_i 's next login and sends $C_9=h(SK||r_4)$ to the user as an acknowledgement.

Step A5: after receiving *C*₉ from the medical server, the user checks the validity of *C*₉ by comparing it with $h(SK||r_4)$. If these two values are the same, the user accepts the session key *SK* and replaces *X* with *X_{new}* in the smart card for next login. If the checking of *C*₉ fails or the user does not receive*C*₉ in a given time, the session will be terminated immediately and the user will start another session.

Finally, the user U_i and the medical server S authenticates each other and negotiates a common session key securely. Let SK_u be the session key of the user and SK_s represents the session key of the medical server. Suppose that the user and the medical server are legal. The scheme is correct if equation $SK_u=SK_s$ holds. Then we have:

$$SK_{u} = h(M^{*}||r_{3}||r_{4}^{*})$$

$$= h(Y \oplus C_{1}^{*}||r_{3}||C_{6} \oplus h(B_{i} \oplus r_{1}^{*})$$

$$= h(M \oplus C_{1} \oplus C_{1}^{*}||r_{3}||r_{4} \oplus h(B_{i} \oplus r_{1}^{*}) \oplus h(B_{i} \oplus r_{1}^{*}))$$

$$= h(M||r_{3}||r_{4})$$

$$= h(M||r_{3} \oplus h_{Bio}(B_{i} \oplus r_{1}^{*}) \oplus h_{Bio}(T_{i} \oplus r_{1}^{*})||r_{4})$$

$$= h(h(h_{Bio}(C_{2})//s)||C_{5} \oplus h_{Bio}(C_{2})||r_{4})$$

$$= h(M'||r_{3}^{*}||r_{4})$$

$$= SK_{s}$$

IV. SECURITY ANALYSIS

In this section, we show that our proposed scheme is provably secure under Real-Or-Random Model. Moreover, some other security features are discussed in the last subsection.

A. Security Model

The security model of password-based authenticated key exchange protocol has been introduced by Bellare et al. [36]. We extended their model into a three-factor one by adding some new oracles in Abdalla et al.'s Real-or-Random Model [37]. Those definitions are described below.

Participants. Let \mathcal{U} be the set of users and S be the set of servers. The set of all participants \mathcal{P} is the union of \mathcal{U} and S. The symbol u represents an instance of \mathcal{U} and s denotes an instance of S. Any participant instance p of set \mathcal{P} is an oracle.

Partnering. Session identifications (*sid*) are unique for each key agreement conversation in practice. We say that u and s are partnered if these two instances share the same non-null session identifications (*sid*_u).

Adversary. The adversary A in this model runs in polynomial time. The ability of the adversary A is defined by the following queries.

Execute(u, S): This query models the eavesdropping attacks and returns a copy of the messages transmitted between u and its partner S during their last authentication conversation.

Send(p, m): The adversary sends a message *m* to *p* and receives a respond message in this query. It models the active attacks such as replay attacks, modification attacks and impersonation attacks.

CorruptSC(u): This query returns the current information stored in u's smart card to simulate the smart card lost attacks such as offline password guessing attacks with smart card.

CorruptDB(s): The current table { C_2 , W_0 , W} of s will be returned to the adversary when she/he queries the instance s. The stolen verifier attack is simulated by this query.

Note that in *CorruptSC* and *CorruptDB* queries, only the current information will be delivered since the data stored in the smart card and the database changes dynamically.

Test(u/S): The semantic security of the session key is simulated by flipping an unbiased coin *b* in *Test* query. The instance *u* returns a random binary string if the hidden bit *b*=0 or the session key if *b*=1. If the adversary asks many *Test* queries, the output should be based on the same value of *b*.

Hash(x, h(x)): The *Hash* oracle searches for x in its table when one makes a query and returns h(x) if x exists; otherwise, it returns a uniformly random string k and stores $\{x, k\}$ in the table.

 $Biohash(x, h_{Bio}(x))$: When a query with x is made, the *Biohash* oracle compares every existing element x^* with x and returns $h_{Bio}(x)$ if the number of different bits between x^* and x is within a threshold value; otherwise, a uniformly random string k is returned and $\{x, k\}$ is stored in the table.

Semantic security. Providing the above queries, the adversary A may interact with the instances to help she/he determine the value of bit b. If she/he guesses correctly, the scheme fails to provide semantic security. Let *Succ* denote the event that A wins. A has an advantage $Adv^{ake}(A)=|2\cdot\Pr[Succ]-1|$ in breaking the semantic security of the scheme. If $Adv^{ake}(A)$ is negligible, the scheme is secure under the Real-Or-Random Model.

B. Formal Analysis in Real-Or-Random Model

Theorem 1: Let D_1 , D_2 and D_3 be uniformly distributed dictionaries of user identity, password and biometric template, respectively. $|D_1|$, $|D_2|$ and $|D_3|$ denote the size of D_1 , D_2 and D_3 . Then we have:

$$Adv^{ake} \leq \frac{q_h^2}{|H_1|} + \frac{q_b^2}{|H_2|} + \max\left\{\frac{2q_s}{|D_1| \cdot |D_2| \cdot |D_3|}, \frac{q_t}{2^{l-1} \cdot |T|}\right\},\$$

where q_h , q_b and q_s denote the number of *Hash* queries, *Biohash* queries and *Send* queries, respectively. $|H_1|$, $|H_2|$ and |T| denote the range space of the hash function, the range space of the biohash function and the number of the items in the server's table, respectively. q_t is the number of A's guessing attempt towards the server. As the matter of fact, $|D_3|$ is much larger than $|D_1|$ and $|D_2|$.

Proof: Let *Succi* be the event that the adversary A wins game G_i . In each game, A is supposed to guess the hidden bit b which is chosen before the starting game G_0 .

Game G₀: This game models a real attack by the adversary *A*. According to definitions above, we have: $Adv^{ake}(A) = 2 \cdot \Pr[Succ_0] - 1.$ (1) **Game G1**: To increase the advantage of winning, the adversary *A* launches an eavesdropping attack by querying the *Execute*(*u*, *S*) oracle. Then *A* has to decide the value of *b* in the *Test*(*u*/*S*) oracle. Since the session key *SK* is computed by *M*, *r*₃ and *r*₄, *A* tries to extract these values from { $C_3,...,C_9$ }. According to section III, we know that $M=Y\oplus h(ID_i||PW_i||h_{Bio}(B_i))=h(h_{Bio}(C_2)||s)$, $r_3=C_5\oplus h_{Bio}(C_2)$ and $r_4=C_6\oplus h(B_i\oplus r_1)$. Therefore, *A* cannot compute *SK* before corrupting the smart card or the server's database. The identity, the password and the biometric template of user and server's master key remain unknown. Thus, the eavesdropping attack does not provide any advantage compared to game G₀ and we get:

$$\Pr[Succ_1] = \Pr[Succ_0]. \tag{2}$$

Game G₂: We transfer game G₁ to this game by adding a *Send* query to simulate an active attack. *Hash* oracle and *Biohash* oracle also need to create fabricate messages. No collisions will be found while querying *Hash* oracle and *Biohash* oracle because every message contains some different random factors such as biometric information and random numbers. By using the birthday paradox, we have:

$$\left|\Pr[Succ_{2}] - \Pr[Succ_{1}]\right| \le q_{h}^{2}/2 \cdot |H_{1}| + q_{h}^{2}/2 \cdot |H_{2}|.$$
(3)

Game G₃: In this game, the adversary *A* queries the *CorruptSC* oracle and the *CorruptDB* oracle. Game G₃ is transformed from game G₂.

Case 1: the adversary *A* receives ID_{SC} , *X*, *Y* and *Z* stored in the user's smart card by querying the *CorruptSC* oracle. Then *A* tries a dictionary attack with the possible identity, password and biometric information of the user in D_1 , D_2 and D_3 . Since the scale of the dictionary is $|D_1| \cdot |D_2| \cdot |D_3|$, the dictionary attacks are not available. Thus, we have:

$$\left|\Pr[Succ_3] - \Pr[Succ_2]\right| \le q_s / |D_1| \cdot |D_2| \cdot |D_3|. \tag{4}$$

Case 2: Instead of querying the *CorruptSC* oracle, the *CorruptDB* oracle is queried to simulate a stolen verification table attack. After receiving the server's table $\{C_2, W_0, W\}$, the adversary A tries every C_2 in it and starts a different online dictionary attack by calculating $M=h(h_{Bio}(C_2)||s)$, $C_4^*=C_2\oplus h(M||r)$ and $C_5^*=r\oplus h_{Bio}(C_2)$ where r is a randomly chosen number. C_3^* is left for the *Biohash* oracle and *Send*(s, $\{C_3^*, C_4^*, C_5^*\}$) is queried.

A uses a random string with *l* bits to replace the server's master key s; so we have:

$$\left|\Pr[Succ_3] - \Pr[Succ_2]\right| \le q_t/2^l \cdot |T|.$$
(5)

The adversary A can choose case 1 or case 2 as the last game G₃. From game G₀ to game G₃, all the oracles are simulated and A has no choice but querying the *Test* oracle and guessing the bit b in the last game. Therefore,

$$\Pr[Succ_3] = 1/2.$$
 (6)

Combining equations (1)-(4) and (6), we have:

$$Adv^{ake} \le \frac{q_h^2}{|H_1|} + \frac{q_b^2}{|H_2|} + \frac{2q_s}{|D_1| \cdot |D_2| \cdot |D_3|}$$

And combining equations (1)-(3) and (5)-(6), we have:

$$Adv^{ake} \leq \frac{q_h^2}{|H_1|} + \frac{q_b^2}{|H_2|} + \frac{q_t}{2^{l-1} \cdot |T|}.$$

Thus, $Adv^{ake} \leq \frac{q_h^2}{|H_1|} + \frac{q_b^2}{|H_2|} + \max\left\{\frac{2q_s}{|D_1| \cdot |D_2| \cdot |D_3|}, \frac{q_t}{2^{l-1} \cdot |T|}\right\}.$

The adversary doesn't have a non-negligible advantage since $|H_1|$, $|H_2|$, $|D_1| \cdot |D_2| \cdot |D_3|$ and $2^{l-1} \cdot |T|$ are beyond the polynomial time. The proposed scheme provides semantic security in our security model.

C. Discussion on possible attacks

In this subsection, we discuss the security of our proposed protocol by analyzing some possible attacks. Some possible attacks have already been analyzed by Real-or-Random Model in the former subsection *B* such as replay attacks, modification attacks and impersonation attacks by *Send* oracle. We omit the analysis of these attacks and focus on some attributes we have not discussed in detail like the resistance to man-in-the-middle attacks, perfect forward secrecy, biometric protection etc. The following discussion shows how our proposed scheme resists the possible attacks.

Resistance to man-in-the-middle attacks. In our scheme, a session key *SK* is established between the user U_i and the medical server *S* only after the mutual authentication. In order to make an independent connection with the medical server *S*, the adversary *A* needs to deliver a legal login request message { C_3 , C_4 ,

 C_5 } to pass the verification process of the medical server *S*. However, without any knowledge of C_1X , *Y*, ID_{SC} and $B_i \oplus r_1$, the adversary *A* cannot construct a legal *C*₃. If the adversary *A* cannot forge a legal *C*₃ called *C*₃', the server *S* will reject the login request for no corresponding C_2 is found using the $W'=h(C_3')$. Even if the adversary *A* constructs a legal *C*₃, this attack can be found when the server compares the computed value of $B_i \oplus r_1^*$ and the value of C_2 from the dynamic verification table. That because without the knowledge of U_i 's biometric data B_i and the master key *s* of the server, the adversary *A* cannot generate legal *C*₄ and *C*₅ to pass the verification process of the server *S*. For the same reason, the adversary *A* cannot make an independent connection with the user U_i . Since the adversary *A* does not know the $B_i \oplus r_1^*$ and r_3 , she/he is not able to generatevalid C_6 and C_7 to pass the verification process of the user *S* or the user *U*_i. If the adversary *A* tries to be a man in the middle to communicate with U_i and *S* independently, the U_i and *S* will detect the error and terminate the session immediately. The above analysis shows that the proposed scheme can resist the man-in-middle attack.

Resistance to offline password guessing attacks with/ without smart cards. Assuming an adversary A intercepts all the messages transmitting between the user U_i and the medical server S, and launches an offline dictionary attack. Since none of the transmitted messages { $C_3, ..., C_9$ } possesses the user U_i 's password PW_i , the adversary A cannot determine whether each of she/he guessed passwords is correct or not via the intercepted messages { $C_3, ..., C_9$ }. Therefore, the adversary A cannot perform the offline dictionary attack without smart cards successfully.

Considering another case, the adversary *A* compromises the secret information { ID_{SC} , $h(\cdot)$, $h_{Bio}(\cdot)$, *X*, *Y*, *Z*} stored in the smart card of U_i and launches the offline dictionary attack with smart cards. Compared with the offline dictionary attack without smart cards, the addition information known by *A* in this attack is { ID_{SC} , $h(\cdot)$, $h_{Bio}(\cdot)$, *X*, *Y*, *Z*}. In order to obtain U_i 's password PW_i , the adversary needs to compromise C_1 from *X* or *Y*. Since C_1 is protected by a high entropy random integer r_2 , the secret message *M* and one way hash function, the adversary *A* cannot guess C_1 correctly. Furthermore, the adversary *A* cannot obtain C_1 from *Y* without the

knowledge of $M=h(h_{Bio}(C_2)||s)$ which is constructed by medical server's master key *s* and *C*₂. Even if the adversary *A* obtain $C_1=h(ID_i||PW_i||h_{Bio}(T_i))$, she/he cannot guess the user U_i 's password PW_i successfully without the knowledge of U_i 's biometric data T_i and identity ID_i . Thus, the offline password guessing attack with/without smart cards cannot violate our proposed scheme.

Resistance to de-synchronization attacks. In the proposed scheme, after the medical server *S* computes *SK*, it sends an acknowledgement message C_9 to the user. If the user receives the acknowledgement message, it stores the computed *SK* as the shared session key. If the message C_8 or C_9 is blocked, the user will not receive the acknowledgement message C_9 in a given time. In this case, the user will delete *SK* and restart the login and authentication process. And during the restart authentication phase, the medical server searches W^* in the dynamic verification table and obtains the corresponding C_2 by using the matched value W_0 (old value). So the user and the server can negotiate a shared session key in the restart authentication process. Thus, the proposed scheme can resist de-synchronization attacks.

Resistance to stolen verifier attacks. In our scheme, the verifier is the current dynamic verification table which consists $C_2=T_i\oplus r_1$, $W=h(h_{Bio}(T_i\oplus r_1\oplus r_2))$, and W_0 . The W_0 could be a value of NULL or a previous W. Suppose that the dynamic verification table is obtained by the adversary A. She/he guesses a secret key s' of the server and tries to compute $C_2'=C_4\oplus h(h((h_{Bio}(C_2)||s')||C_5\oplus h_{Bio}(C_2)))$ by every C_2 in the table where C_4 and C_5 are eavesdropped by the adversary A. Then the adversary A determines whether the computed C_2' and the corresponding C_2 are within a bearable threshold. Unfortunately, she/he will fail because the master key s of the medical server S is a high-entropy random number with a length of a secure parameter l. The chance of guessing a correct s can be ignored. Thus, the stolen verifier attack will not violate the session key. Furthermore, the biometric information is still safe under this circumstance according to our analysis in paragraph "**Biometric protection**" we state below. Therefore, our scheme can resist stolen verifier attacks.

Resistance to insider attacks. On one hand, any malicious legal users will fail to impersonate other users, since they have to provide the correct biometric characteristic B_i of the targeted user. On the other hand, the dynamic verification table does not consist of any information about passwords and the real biometric

information in the database. The scheme remains secure even if the entire table is leaked to the adversary according to the above formal proof in Real-or-Random Model. Therefore, any privileged-insiders of the medical server or any malicious legal users will find the insider attack is invalid in this scheme.

Known key security. In the proposed scheme, the session key $SK=h(M||r_3||r_4)$ is computed by M, r_3 and r_4 . The r_3 and r_4 are two random integers which are generated by the user U_i and the medical server S respectively and independently for each session. Since r_3 and r_4 are different in each session, the session key SK in each run of the proposed scheme is unique. Therefore, the proposed scheme provides known-key security.

Perfect forward secrecy. In order to provide perfect forward secrecy, a dynamic verification table and a dynamic value stored in the smart card are designed in the proposed scheme. The adversary *A* can only get access to the current value rather than every previous ones. When the two private keys *PWi* and *s* are leaked, *A* cannot compute *M* since $M=Y\oplus h(ID_i||PW_i||h_{Bio}(B_i))=h(h_{Bio}(C_2)||s)$ without knowing the biometric feature *Bi* or verification list {*C*₂, *W*₀, *W*} stored at the server. Even if the verification list is stolen, the adversary *A* still fails to obtain the each-round session key *SK*= $h(M||r_3||r_4)$ because *A* cannot extract the related temporary information *r*₃ and *r*₄. Therefore, the proposed scheme provides perfect forward secrecy.

Biometric protection. In this scheme, attempts have been made to guarantee that the biometric feature B_i is possessed by only one entity, namely the user itself, which results in that the only way to acquire B_i is by scanning the user's fingerprint or iris. The related values in the storage are $Z=r_1\oplus h_{Bio}(T_i)$ in the smart card and $C_2=T_i\oplus r_1$ in the database on the medical server. The random number r_1 cannot be known unless someone provides the right biometric characteristic and one of the related values Z or C_2 is lost simultaneously. And the biometric template T_i cannot be retrieved by the related values Z or C_2 unless someone correctly guesses the random number r_1 . Thus, the proposed scheme protects the privacy of the biometric successfully.

User anonymity including the untraceability. Biological feature differs from person to person. In the proposed scheme, the biometric information acts as the identifier and provides higher anonymity since a jitter exists in the scan result of biometric features. Furthermore, a new random number r_4 is generated by the

medical server after every successful login. In the next login phase, C_3 equals $h_{Bio}(B_i \oplus r_1 \oplus r_4)$ and W equals $h_{Bio}(C_2 \oplus r_4)$. The random number r_3 in C_4 and C_5 and the random number r_4 in C_6 , C_7 and C_8 are generated again. Thus, the linkage in the messages depends on the randomness of the random numbers. Therefore, our proposed scheme achieves the user untraceability and the user anonymity can then be provided.

V. PERFORMANCE COMPARISON

In this section, we evaluate the performance of our proposed scheme with other four related schemes [8, 19, 21, 23] based on three-factor authentication. The computational cost and the communication cost in the login phase and the authentication phase are compared in detail and the security features of these schemes are also analyzed.

In the proposed scheme, the traditional verification table is improved to form a dynamic one which can resist the stolen verifier attack and the insider attack. And the biometric characteristics are authenticated at the server side, which forbids the online dictionary attack. In addition, the value stored in the smart card cannot be used for the offline dictionary attack since they are combined with high-entropy integers. Even if the smart card is lost, no user information will be leaked out. As for the transmitting messages, the linkage between any two messages is broken by the implementation of high-entropy integers and the biometric information's jitter. Thus anonymity and untraceability have been achieved.

As shown in Table II, the related schemes [8, 19, 21, 23]have some design flaws and cannot satisfy all the security features. Yeh et al.'s scheme [21] focuses on preventing the insider attack, but suffers from the impersonation attack and fails to establish a secure session key. Wu et al.'s scheme [23] satisfies most of the security requirements, whereas they ignores the insider attack. Amin et al.'s scheme [8]cannot provide several security features since the replay attack is not prevented and the perfect forward secrecy is not satisfied. In Li et al.'s scheme [19], the smart card stores a value $V=h(ID||h(PW||h_{Bio}(BD)))$ which could cause the offline smart card breach attacks and other problems. Furthermore, the schemes [8, 19, 21] suffered from de-synchronization attacks. Compared with the related works [8, 19, 21, 23], our proposed scheme can resist

most of the known attacks and provides a number of attractive security features especially privacy protection.

TABLE II

	[2	<u>го</u>	ΓO	<u>г</u> 1	0
	[2	[2	[8	[1	Ou
	1]	3]]	9]	rs
Resistance to replay	Y	v	N	Y	Y
attacks	1	1	11	1	1
Resistance to	ŊŢ	• •	* 7	• •	T 7
impersonation attacks	Ν	Ŷ	Y	Ŷ	Y
Resistance to					
man-in-the-middle	N	Y	Y	Y	Y
attacks					
Resistance to	• •	• •	• •	• •	• •
modification attacks	Y	Y	Y	Y	Y
Resistance to password		•••	•••	•••	
guessing attacks		Y	Y	Y	Y
Resistance to smart card					
lost attacks		Y	Y	Ν	Y
Resistance to					
online/offline dictionary		Y	Y	N	Y
attacks					
Resistance to stolen	_	_	_	_	
verifier attacks	Y	Y	Y	Y	Y
Resistance to insider	Y	N	Y	Y	Y

COMPARISON OF SECURITY FEATURES BETWEEN OUR SCHEME AND OTHERS

attacks					
Resistance to					
de-synchronization	N	Y	N	N	Y
attacks					
Perfect forward secrecy	N	Y	N	Y	Y
Mutual authentication	N	Y	Y	Y	Y
Session key security		Y	Y	Y	Y
User anonymity		V	N	V	V
&untraceability		Ŷ	IN	Y	Ŷ
Biometric protection	Y	N	N	N	Y
Formal security	N	V	V	NT	V
analysis/proof	N	Ŷ	Y	N	Y

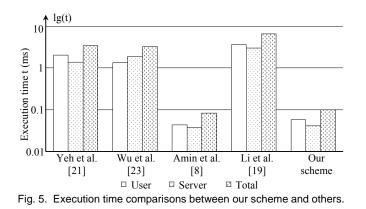
The computational cost of our proposed scheme is also compared with other related schemes. We carried out a simulation of these schemes with OpenSSL Library on two different computers. The hardware platform for the user is Inter(R) Pentium(R) CPU G630 which offers maximum clock speeds of 2.70GHz and 4.00 GB memory. The server is given an Inter(R) Core(TM) i5-3337U CPU @ 1.80GHz and 4.00 GB memory. Those two PCs were connected with a switch to simulate a practical environment. The switch we adopted is H3C S1024R which ensures the bandwidth between any two connected network devices is 100Mbps. Each of the simulation was performed for 100 times and the average results are shown in Table III. The notation T_h and T_{bh} denote the time for executing a one-way hash or biohash function respectively. And let T_s , T_m , T_a and T_e be the time for executing a symmetric key encryption/decryption operation, the time for executing a scalar multiplication operation of an elliptic curve, the time for executing a point addition operation of an elliptic curve and the time for executing a modular exponentiation operation, respectively. The hash function we adopted is SHA-1 algorithm. And the biohash algorithm we used in our simulation is based on[38]. The length of the biometrics we used in our simulation is 160 bits. During the simulation of Li et al.'s scheme [23],

we consider that the user's private key is generated in the registration phase, otherwise the result would be incredible large. Table III shows computational comparisons between the proposed scheme and other related schemes in the login and authentication phases. Note that the registration phase just needs to be executed only once for a certain user. The login phase and the authentication phase should be performed every time when a certain user needs medical service. As shown in Table III, compared with other related schemes [19, 21, 23], our proposed scheme and Amin et al.'s scheme [8] have a great advantage on computational costs, which are 0.0989 ms and 0.0819 ms respectively. That because only hash and biohash operations are adopted in our

,			
(COMPARISON OF COM	IPUTATIONAL CO	ST
	Hash &Biohash	Other	Total execute
	operations	operations	time (ms)
Yeh et al. [21]	$3T_h$	$4T_m + 12T_a$	3.4508
Wu et al. [23]	$12T_h+1T_{bh}$	$4T_m + 4T_s$	3.2252
Amin et al. [8]	$10T_h+1T_{bh}$		0.0819
Li et al. [19]	$10T_h+1T_{bh}$	$4T_e$	6.6610
Ours	$19T_h + 4T_{bh}$		0.0989

scheme and Amin et al.'s scheme.

As shown in Figure 5, the computational costs in schemes [19, 21, 23] are much higher than our proposed scheme and Amin et al.'s scheme [8]. The reason can be concluded from Table III that those schemes involving heavyweight operations such as modular exponentiation operations and scalar multiplication operations of an elliptic curve. Thus they are not suitable for e-health systems due to the limited computational capability of the devices. Compared with Amin et al.'s scheme [8], the computational overhead of our scheme costs a little more to offer more security features such as perfect forward secrecy, mutual authentication, the user anonymity and the user untraceability which are not provided by Amin et al.'s scheme.



The comparison of communication cost is shown in Table IV. In our experiments, the timestamp is 4 bytes (32 bits), the output of the hash function is 20 bytes (160 bits), the output of the biohash function and modular exponentiation operation are 32 bytes (256 bits) and a point of elliptic curve is 64 bytes (512 bits). In addition, the output of a 256 bit AES is based on the input of the plaintext. Yeh et al.'s scheme [21] takes the largest communication load which needs 448 bytes while Amin et al.'s scheme [8] takes the smallest load which is 132 bytes. Wu et al.'s scheme [23] and Li et al.'s scheme [19] need 200 bytes and 144 bytes respectively. Our proposed scheme costs 164 bytes, which is 32 bytes more than the smallest; but it does not cause a large burden to the network obviously. Besides, the proposed scheme can resist various attacks and provide more security features. The performance on computational cost is also promising since only lightweight operations are used in the proposed scheme. Therefore, our proposed scheme is a successful authenticated key agreement protocol for e-health systems.

TABLE IV

	Yeh	Wu	Amin	Li et	Our
	et al.	et al.	et al.	al.	sche
	[21]	[23]	[8]	[19]	me
Length	448	200	132	144	164
(bytes)		_ , , ,		- • •	

COMPARISON OF COMMUNICATION COST

VI. CONCLUSION

In this paper, we have proposed a three-factor authenticated key agreement scheme for e-health systems to protect the user's privacy using a dynamic authentication mechanism. The introduction of performing the biometric authentication at the server side complements the weaknesses in two-factor schemes. The traditional identity-password table is replaced by a dynamic verification table to provide untraceability thus the user anonymity can be fully preserved. In addition, our scheme only adopts lightweight hash and biohash operations, which reduces the computational cost and communication cost in comparison with other related works. We also prove the proposed scheme to be semantic secure under the Real-or-Random Model. Therefore, the proposed scheme can meet the energy consumption demands and security needs of e-health systems successfully.

REFERENCES

- J. Kim, "Energy-Efficient Dynamic Packet Downloading for Medical IoT Platforms," *IEEE Transactions on Industrial Informatics*, vol. 11, pp. 1653-1659, Dec 2015.
- [2] D. B. He and S. Zeadally, "Authentication Protocol for an Ambient Assisted Living System," *IEEE Communications Magazine*, vol. 53, pp. 71-77, Jan 2015.
- [3] E. J. Yoon and K. Y. Yoo, "Robust biometrics-based multi-server authentication with key agreement scheme for smart cards on elliptic curve cryptosystem," *Journal of Supercomputing*, vol. 63, pp. 235-255, Jan 2013.
- [4] M. S. Farash and M. A. Attari, "Cryptanalysis and improvement of a chaotic map-based key agreement protocol using Chebyshev sequence membership testing," *Nonlinear Dynamics*, vol. 76, pp. 1203-1213, Apr 2014.
- [5] A. K. Das, P. Sharma, S. Chatterjee, and J. K. Sing, "A dynamic password-based user authentication scheme for hierarchical wireless sensor networks," *Journal of Network and Computer Applications*, vol. 35, pp. 1646-1656, Sep 2012.

- [6] X. X. Li, W. D. Qiu, D. Zheng, K. F. Chen, and J. H. Li, "Anonymity Enhancement on Robust and Efficient Password-Authenticated Key Agreement Using Smart Cards," *IEEE Transactions on Industrial Electronics*, vol. 57, pp. 793-800, Feb 2010.
- [7] J. L. Tsai, N. W. Lo, and T. C. Wu, "Novel Anonymous Authentication Scheme Using Smart Cards," *IEEE Transactions on Industrial Informatics*, vol. 9, pp. 2004-2013, Nov 2013.
- [8] R. Amin, S. K. H. Islam, G. P. Biswas, M. K. Khan, and X. Li, "Cryptanalysis and Enhancement of Anonymity Preserving Remote User Mutual Authentication and Session Key Agreement Scheme for E-Health Care Systems," *Journal of Medical Systems*, vol. 39, p. 21, Nov 2015.
- [9] D. Wang and P. Wang, "Understanding security failures of two-factor authentication schemes for real-time applications in hierarchical wireless sensor networks," *Ad Hoc Networks*, vol. 20, pp. 1-15, Sep 2014.
- [10] S. K. H. Islam, "Provably secure dynamic identity-based three-factor password authentication scheme using extended chaotic maps," *Nonlinear Dynamics*, vol. 78, pp. 2261-2276, Nov 2014.
- [11]T. F. Vallent and H. Kim, "Three Factor Authentication Protocol Based on Bilinear Pairing," in *Multimedia and Ubiquitous Engineering: MUE 2013*, J. J. Park, J. K.-Y. Ng, H.-Y. Jeong, and B. Waluyo, Eds., ed Dordrecht: Springer Netherlands, 2013, pp. 253-259.
- [12]C. T. Li and M. S. Hwang, "An efficient biometrics-based remote user authentication scheme using smart cards," *Journal of Network and Computer Applications*, vol. 33, pp. 1-5, Jan 2010.
- [13]X. Li, J. W. Niu, J. Ma, W. D. Wang, and C. L. Liu, "Cryptanalysis and improvement of a biometrics-based remote user authentication scheme using smart cards," *Journal of Network and Computer Applications*, vol. 34, pp. 73-79, Jan 2011.
- [14] A. K. Das, "Analysis and improvement on an efficient biometric-based remote user authentication scheme using smart cards," *IET Information Security*, vol. 5, pp. 145-151, 2011.
- [15]Y. An, "Security Analysis and Enhancements of an Effective Biometric-Based Remote User Authentication Scheme Using Smart Cards," *Journal of Biomedicine and Biotechnology*, p. 6, 2012.

- [16] M. K. Khan and S. Kumari, "An Improved Biometrics-Based Remote User Authentication Scheme with User Anonymity," *BioMed Research International*, p. 9, 2013.
- [17]C.-I. Fan and Y.-H. Lin, "Provably Secure Remote Truly Three-Factor Authentication Scheme With Privacy Protection on Biometrics," *IEEE Transactions on Information Forensics and Security*, vol. 4, pp. 933-945, Dec 2009.
- [18]X. L. Li, Q. Y. Wen, W. M. Li, H. Zhang, and Z. P. Jin, "Secure Privacy-Preserving Biometric Authentication Scheme for Telecare Medicine Information Systems," *Journal of Medical Systems*, vol. 38, p. 8, Nov 2014.
- [19]X. L. Li, Q. Y. Wen, and W. M. Li, "A Three-Factor Based Remote User Authentication Scheme: Strengthening Systematic Security and Personal Privacy for Wireless Communications," Wireless Personal Communications, vol. 86, pp. 1593-1610, Feb 2016.
- [20] L. Zhang, S. Zhu, and S. Tang, "Privacy Protection for Telecare Medicine Information Systems Using a Chaotic Map-Based Three-Factor Authenticated Key Agreement Scheme," *IEEE Journal of Biomedical and Health Informatics*, vol. 21, pp. 465-475, Mar 2017.
- [21] H. L. Yeh, T. H. Chen, K. J. Hu, and W. K. Shih, "Robust elliptic curve cryptography-based three factor user authentication providing privacy of biometric data," *IET Information Security*, vol. 7, pp. 247-252, Sep 2013.
- [22]L. L. Xu and F. Wu, "Cryptanalysis and Improvement of a User Authentication Scheme Preserving Uniqueness and Anonymity for Connected Health Care," *Journal of Medical Systems*, vol. 39, p. 9, Feb 2015.
- [23]F. Wu, L. L. Xu, S. Kumari, and X. Li, "A novel and provably secure biometrics-based three-factor remote authentication scheme for mobile client-server networks," *Computers & Electrical Engineering*, vol. 45, pp. 274-285, Jul 2015.
- [24]Q. Jiang, M. K. Khan, X. Lu, J. F. Ma, and D. B. He, "A privacy preserving three-factor authentication protocol for e-Health clouds," *Journal of Supercomputing*, vol. 72, pp. 3826-3849, Oct 2016.

- [25]O. Mir and M. Nikooghadam, "A Secure Biometrics Based Authentication with Key Agreement Scheme in Telemedicine Networks for E-Health Services," *Wireless Personal Communications*, vol. 83, pp. 2439-2461, Aug 2015.
- [26] J. Srinivas, S. Mukhopadhyay, and D. Mishra, "Secure and efficient user authentication scheme for multi-gateway wireless sensor networks," *Ad Hoc Networks*, vol. 54, pp. 147-169, Jan 2017.
- [27] Y. Dodis, R. Ostrovsky, L. Reyzin, and A. Smith, "Fuzzy extractors: How to generate strong keys from biometrics and other noisy data," *Siam Journal on Computing*, vol. 38, pp. 97-139, 2008.
- [28] A. B. J. Teoh, Y. W. Kuan, and S. Lee, "Cancellable biometrics and annotations on BioHash," *Pattern Recognition*, vol. 41, pp. 2034-2044, Jun 2008.
- [29]F. Hao, R. Anderson, and J. Daugman, "Combining crypto with biometrics effectively," *IEEE Transactions on Computers*, vol. 55, pp. 1081-1088, Sep 2006.
- [30] E. J. C. Kelkboom, J. Breebaart, I. Buhan, and R. N. J. Veldhuis, "Maximum Key Size and Classification Performance of Fuzzy Commitment for Gaussian Modeled Biometric Sources," *IEEE Transactions on Information Forensics and Security*, vol. 7, pp. 1225-1241, Aug 2012.
- [31]H. Kang, Y. Hori, T. Katashita, M. Hagiwara, K. Iwamura, and Ieee, "Cryptographic Key Generation from PUF Data Using Efficient Fuzzy Extractors," in 2014 16th International Conference on Advanced Communication Technology, ed New York: IEEE, 2014, pp. 23-26.
- [32]K. Nandakumar, A. K. Jain, and S. Pankanti, "Fingerprint-based fuzzy vault: Implementation and performance," *IEEE Transactions on Information Forensics and Security*, vol. 2, pp. 744-757, Dec 2007.
- [33]Z. Jin, A. B. J. Teoh, B. M. Gor, and Y. H. Tay, "Biometric cryptosystems: A new biometric key binding and its implementation for fingerprint minutiae-based representation," *Pattern Recognition*, vol. 56, pp. 50-62, Aug 2016.

- [34]X. Y. Huang, Y. Xiang, A. Chonka, J. Y. Zhou, and R. H. Deng, "A Generic Framework for Three-Factor Authentication: Preserving Security and Privacy in Distributed Systems," *IEEE Transactions on Parallel and Distributed Systems*, vol. 22, pp. 1390-1397, Aug 2011.
- [35]J. S. Yu, G. L. Wang, Y. Mu, and W. Gao, "An Efficient Generic Framework for Three-Factor Authentication With Provably Secure Instantiation," *IEEE Transactions on Information Forensics and Security*, vol. 9, pp. 2302-2313, Dec 2014.
- [36] M. Bellare, D. Pointcheval, and P. Rogaway, "Authenticated key exchange secure against dictionary attacks," in Advances in Cryptology - Eurocrypt 2000. vol. 1807, B. Preneel, Ed., ed Berlin: Springer-Verlag Berlin, 2000, pp. 139-155.
- [37] M. Abdalla, P. A. Fouque, and D. Pointcheval, "Password-based authenticated key exchange in the three-party setting," in *Public Key Cryptography - Pkc 2005*. vol. 3386, S. Vaudenay, Ed., ed Berlin: Springer-Verlag Berlin, 2005, pp. 65-84.
- [38] A. Lumini and L. Nanni, "An improved BioHashing for human authentication," *Pattern Recognition*, vol. 40, pp. 1057-1065, Mar 2007.