Relic Abundance Predicts Universal Mass-Width Relations for Dark Matter Interactions

Mihailo Backović and John P. Ralston Department of Physics & Astronomy, The University of Kansas, Lawrence, KS 66045

We find new and universal relations for the properties of dark matter particles consistent with standard relic abundances. Analysis is based on first characterizing the s-channel resonant annihilation process in great detail, keeping track of all velocity-dependence, the presence of multiple scales and treating each physical regime above, below, and close to thresholds separately. The resonant regime as well as extension to include non-resonant processes are then reduced to analytic formulas and inequalities that describe the full range of multi-dimensional numerical work. These results eliminate the need to recompute relic abundance model by model, and reduce calculations to verifying certain scale and parameter combinations are consistent. Remarkably simple formulas describe the relation between the total width of an s-channel intermediate particle, the masses and the couplings involved. Eliminating the width in terms of the mass produces new consistency relations between dark matter masses and the intermediate masses. The formulas are general enough to test directly whether new particles can be identified as dark matter. Resonance mass and total width are quantities directly observable at accelerators such as the LHC, and will be sufficient to establish whether new discoveries are consistent with the cosmological bounds on dark matter.

PACS numbers: 95.35.+d

Thermal evolution of dark matter in the early universe can be found in textbooks to predict a velocity-averaged annihilation cross section $\langle \sigma v \rangle \sim 3 \times 10^{-26} cm^3/s$. However the textbook exercise happens to assume velocity-independent cross sections that are neither general, nor reliable. In this paper we give a complete and general analysis based on a new strategy. Our method solves the inverse problem of bounding the multi-dimensional parameter regions such that the relic abundance is fixed. The analysis involves several novel steps.

Many models are summarized by t and u-channel exchanges that are slowly varying, plus s-channel resonances that are a great complication. An early study by Greist and Seckel [1] noted that resonant processes violate the assumptions of constant cross sections, while being impossible to summarize with equivalently simple formulas. A typical resonant calculation involves several coupling constants and 5 dimensionful scales: the incoming energy, two masses m_X , m_Y , the final state mass or masses, and the final relic density. Choosing one point in this huge parameter space and solving the Boltzmann relic evolution will predict one particular relic density. Complete exploration has previously appeared impossible, and most studies are limited to checking consistency in a plane of a few selected parameters.

Our approach first characterizes relic evolution via s-channel annihilation. The work is partly numerical, and partly analytic; we make no assumptions about masses, couplings, or final states. We find several tricks to identify the important scales and ratios of scales that describe every possible parameter region. We use unitarity and the optical theorem to represent exactly the s-channel decay into all possible final states.

As a result, we find universal mass-width relations which fit the numerical work across the whole parameter range. Let X be the dark matter (mass m_X), and Y be the s-channel intermediate connector (mass m_Y , width Γ_Y), by which $X + X \to Y \to anything$. The mass-v-width relation for the pole below threshold is

$$\Gamma_Y(m_Y < 2m_X) = \frac{8}{\pi} \frac{1 \, GeV}{C_{jj'} \alpha_{XXY}} \left(\frac{m_X}{730 \, GeV}\right)^3 \times \left(1 + \frac{m_X}{2m_Y}\right) \left(1 - \frac{m_Y}{2m_X}\right)^2.$$

Here α_{XXY} is the coupling of dark matter to the intermediate connector particle, and $C_{jj'}$ is a spin-counting coefficient from which dimensionful scales have been removed. An equivalent formula for a pole above threshold $(m_Y > 2m_X)$ is presented in Eq. 16, Section IV.

To show how the relation works, suppose an s-channel connector of mass $m_Y = 600$ GeV has coupling $\alpha_{XYY} = 10^{-2}$ and width $\Gamma_Y = 5$ GeV. Then $m_X = 417.8$ GeV is the mass of the dark matter if the pole lies below threshold and dominates the relic evolution. This is far more precise and specific than the order-of-magnitude estimates generated by $\langle \sigma v \rangle \sim 3 \times 10^{-26} cm^3/s$. If we have the same mass m_X , and the width $\Gamma_Y = 2$ GeV, then the resonance Y is too narrow to give the usual relic abundance.

Many examples of dominant s-channel dark matter annihilation models can be found in the literature [2, 3]. However we are not limited to s-channel dominance. The most general cross section, including any number of channels and interference, is either larger or smaller than the s-channel annihilation. Supposing that the cross section with extra non-resonant channels is larger provides an inequality of a particular sense, given in Section II B. An

inequality of the opposite sense comes from the opposite assumption. In general the s-channel dominant case produces a bounding surface in the space of all the parameters. The surface is simple enough that a number of powerful inequalities in selected parameter planes come out rather easily. But we can do more: Eq. 9 shows quantitatively how to take into account any amount of resonant versus non-resonant cross sections with a simple "replacement rule."

The mass-width relations also serve as a test of any new physics compared to dark matter cosmology. If the width and mass of a resonance do not match our relations then it is not a candidate to produce relics. Conversely a match of mass and width would be an indisputable signal of discovery. Note the width of a new particle is always a physical observable available from its production, allowing direct data-versus-data comparisons not depending on model details. Thus we expect our formulas to be useful for dark matter studies at the LHC and the ILC [4-6].

Moreover, widths are calculable in almost every model. The ansatz $\Gamma_Y = \alpha_{\Gamma} m_Y$ is typical, but we also use it as a definition of the symbol α_{Γ} for analysis. Recall that the Standard Model Z-boson has a mass of $m_Z = 91.2 GeV$ and a total width $\Gamma_Z = 2.1 GeV$, giving an effective coupling of $\alpha_Z = 0.03$. The effective coupling absorbs all the channels, including the invisible ones, all the couplings, spin factors, and phase space. Combining $\Gamma_Y = \alpha_{\Gamma} m_Y$ with Eq. 1 yields a non-linear equation relating m_X , m_Y and the couplings. For $m_X >> 100$ GeV the relation reduces to $m_Y = 2m_X + c_1 + c_2/m_X + \dots$ where c_1, c_2 are known functions of couplings. It is very surprising there is always an allowed solution for arbitrarily large m_X , m_Y , contrary to the expectations of Born-level estimates. In the event that symbol α_{Γ} contains some mass dependence, as with certain theories with dimensionful couplings, the mass relation remains good and can be explored without needing to repeat the relic abundance calculations.

We built on previous experience with s-channel annihilation effects in the galactic halo [7]. Velocity dependence in annihilation came to the front with recent satellite data from PAMELA [8], FERMI [9], PPB-BETS [10] and other experiments [11, 12]. Whether or not the data might be a signal, the studies have led to recognition that Born-level cross sections are not adequate. Exaggerated claims about "Sommerfeld factors," sometimes thought to be exact non-perturbative effects, both violate general principles [7] and phenomenological tests [13–15]. Refs. [7, 16, 17] found the enhancements of ordinary resonant physics can be surprisingly large. Resonant processes can saturate unitarity bounds on annihilation in halo circumstances, generating large "boost factors" suggested by the data. It is because certain width-dependent effects, perturbatively small in the high energy limit, may dominate everything in the non-relativistic limit. The problems of hevy thremal relic evolution in the early universe are similar, because the abundance is determined primarily

in a regime sensitive to non-relativistic dynamics. Refs. [18, 19] show concrete examples in which even the effects of one loop corrections on the relic abundance can be significant.

There are many applications of our results. Section I reviews the standard relic abundance formalism for completeness. Section II presents the s-channel mass-width relation for a pole below threshold, along with motivation for the analytic formula. At each stage where it is appropriate we convert the equalities developed for s-channel dominance into inequalities, illustrated with graphics. Section III explores consequences of calculable widths. This leads to $m_X - m_Y$ relations between the intermediate particle and the dark matter. The surprising fact that $m_Y \sim 2m_X$ can fit relic abundance for arbitrarily large masses is something to explore. It turns out to be a generalization of the "funnel' region" known in minimal supersymmetric models (SUSY) [20–24, 26], without making an assumption of SUSY. We suspect that our relations are more restrictive than the commonly known ones, and may rule out some models. Separate analysis for the case where the intermediate connector mass m_Y is above the kinematic threshold $2m_X$ is given in Section IV.

I. CROSS SECTIONS AND RELIC ABUNDANCE

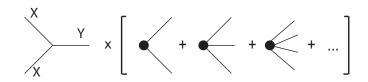


FIG. 1: s-channel dark matter annihilation diagrams into all possible final states.

The thermally evolving number density Y is calculated as a function of the inverse temperature $x \equiv m_X/T$ using

$$\frac{dY}{dx} = \xi(x, m_X) \langle \sigma v \rangle(x) (Y^2 - Y_{EQ}^2),$$

where Y_{EQ} is the equilibrium density, and $\xi(x, m_X) = -xs(x)/H(m_X)$ is a combination of standard entropy and Hubble functions [27]. The asymptotic solution follows in the regime of $Y_{EQ} \to 0$:

$$\frac{dY}{Y^2} = \xi(x, m_X) \langle \sigma v \rangle(x) dx;$$

$$Y_{\infty}^{-1} = \int_{x_d}^{\infty} dx \, \xi(x, m_X) \langle \sigma v \rangle. \tag{1}$$

The lower limit x_d is computed self-consistently. Given the standard value of the critical density, the asymptotic density $\Omega = m_X Y_{\infty} s_0 / \rho_{crit}$ follows, using the critical density ρ_{crit} and entropy density s_0 of the present universe.

Particle physics enters in the annihilation cross section $\sigma(v)$ and its thermal average $\langle \sigma v \rangle(x)$. The rapid energy dependence and multiple scales of resonant cross sections require special analysis. Expansions of the form $\langle \sigma v \rangle \approx a + b/x + c/x^2 + \dots$ are never good approximations over the entire range of x.

Let $M_{XX\to f}$ be the amplitude for XX to go to a final state f. The cross section σ goes like the amplitude-squared, summed over all final states (Fig.1), and integrated over final state phase space LIPS:

$$d\sigma \sim \frac{1}{flux} \sum_{f} |M_{XX \to f}|^2 dLIPS.$$

The total cross section into all possible final states is given by the optical theorem:

$$\sigma_{tot} = -\frac{1}{2kE_{CM}}Im(M(s, t = 0)).$$

Here k is the momentum of either particle in the center of mass frame, and M is the elastic scattering amplitude. For a given total center of mass energy E_{CM} and its square s, the forward propagators of intermediate states Y go like $(s-m_Y^2+im_Y\Gamma)^{-1}$, where Γ is the total width. Let $g_{XXY}^2t_{jj'}$ be the component of the elastic amplitude containing the couplings of the initial/final states of spin j to an s-channel particle of spin j'. Then channel by channel, the optical theorem predicts

$$\sigma_{tot} = -\frac{1}{2kE_{CM}} Im \left(\frac{g_{XXY}^2 t_{jj'}}{s - m_Y^2 + im_Y \Gamma_Y} \right)$$

$$= \frac{g_{XXY}^2}{2kE_{CM}} \frac{m_Y \Gamma_Y t_{jj'}}{(s - m_Y^2)^2 + m_Y^2 \Gamma_Y^2}.$$
 (2)

The symbol Γ_Y represents the total width of Y to all final states, which allows us to describe numerous models with a single parameter.

In standard convention for amplitudes, the Feynman rules contain in/out state polarization and vertex factors compiled into the symbol $t_{jj'}$. It is important to extract the mass (m_X) dependence of these factors for analysis. We define

$$t_{jj'} = 4m_X^2 C_{jj'}, (3)$$

whereby $C_{jj'}$ is typically a number of order unity. Scaling like m_X^2 is expected from dimensional analysis, and inevitable when the initial state is dominated by the mass as the largest scale. We emphasize that $C_{jj'}$ is a definition that allows for any model while postponing spinsums and vertex factors until a model is chosen. For example, the annihilation of unpolarized Dirac Fermions via a γ^{μ} vertex produces $C_{1/2\,1}=3/4$. Another example is the annihilation of two scalar particles to a vector, which will have two derivatives going like $k^2 \sim m_X^2$, times the polarization sum over the vector particle modes. The

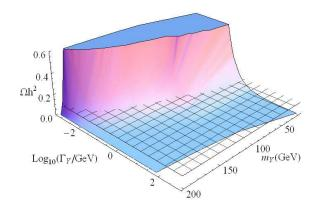


FIG. 2: Intersection of the mesh plane representing $\Omega h^2 = 0.1$ and the surface $\Omega h^2(\Gamma_Y, m_Y, m_*, \alpha_*)$ gives a unique curve $\Gamma(m_Y)$. $m_* = 100 GeV$, $\alpha_* = 0.01$ for the purpose of the graphic.

coupling and spin factors then appear in the combination $4\pi a_{XXY}C_{jj'}$, where $\alpha_{XYY}=g_{XXY}^2/(4\pi)$.

Now all m_X dependence of the cross section, rate $\langle \sigma v \rangle$, and density Y_{∞} dependence has been scaled out, except for a minor cutoff (x_d) dependence in Eq. 1, which must be reconciled numerically. In the numerical work we first choose a particular dark matter mass $m_X = m_*$ and coupling α_* , and then compute thousands of relic densities covering the Γ_Y , m_Y plane. The condition $\Omega(\Gamma_Y, m_*, m_Y, \alpha_*)h^2 \to 0.1$ produces a unique curve Γ_Y versus m_Y , namely the function $\Gamma_Y = \Gamma_Y(m_Y; m_*, \alpha_*)$, as seen in Fig. 2. With the scaling relations in hand, the curves are extended to numerical predictions for the general functional dependence of $\Gamma = \Gamma(m_Y; m_X, \alpha_{XYY})$ consistent with a fixed relic density.

II. MASS-WIDTH RELATIONS: POLE BELOW THRESHOLD $(m_Y < 2m_X)$

Fig. 3 shows the mass-width relation as a family of curves plotted for selected m_X . The trend is that the further the m_Y is from the threshold, the larger Γ_Y must be needed to keep relic densities constant, and vice versa. This is because the proximity to threshold (rather than the absolute size) of m_Y is the dominant effect. Poles closer to the threshold make for larger cross sections, which need to be compensated by smaller width.

This quantitative understanding leads to remarkable analytic formulas reproducing the whole parameter range.

A. Analytic Representation

Observe in Fig. 3 that each dashed (black) curve moving to the right terminates in a region of $\Gamma_Y \to 0$.

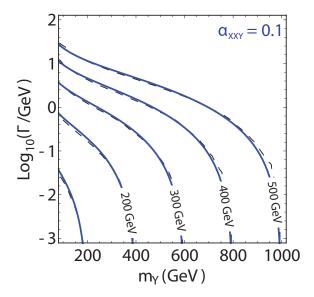


FIG. 3: Relation of the s-channel width Γ_Y and mass m_Y for a pole below threshold consistent with cosmological relic density $\Omega h^2 = 0.1$. Dashed curves (black online) are the numerical calculation. Solid curves (blue online) are the analytic relation of Eq. 6. Each curve is evaluated with a fixed dark matter mass $m_X = 100\text{-}500 \text{ GeV}$ in 100 GeV increments.

Near the threshold everything is determined by the degree of the zero of the function, $\Gamma_Y \sim (m_Y - 2m_X)^n$. The power n=2 can be gotten analytically, but was also fit directly with numerical work. Then we know $\Gamma_Y \sim (1-m_Y/2m_X)^2$, times a known factor of m_X

In the opposite extreme of $m_Y << 2m_X$ the velocity averaged cross section $\langle \sigma v \rangle$ reduces to another simple analytic result:

$$\langle \sigma v \rangle (m_Y << 2m_X) \to \frac{\pi \alpha_{XXY} C_{jj'}}{4m_X^4} m_Y \Gamma_Y$$
 (4)

Notice the dependence going like $1/(m_Y\Gamma_Y)$. Inverting the equation gives

$$\Gamma_Y \to \frac{4m_X^4}{\pi \alpha_{XXY} C_{jj'} m_Y} \langle \sigma v \rangle$$
 (5)

The limit of small connector mass $m_Y \to 0$ with $\Gamma_Y << 2m_X$ approaches the Born approximation, and for us is the unique case where the Born cross section is relevant. In the Born limit we know $\langle \sigma v \rangle \to 3 \times 10^{-26} cm^3/s$, which fixes one overall scale. Then accounting for factors of m_X gives

$$\Gamma_Y \sim \frac{4m_X^3}{\pi C_{jj'} \alpha_{XXY}} (2.6 \times 10^{-9} GeV^{-2})$$

$$\times \left(1 - \frac{m_Y}{2m_X}\right)^2 \frac{m_X}{m_Y} g(m_Y/m_X).$$

The dimensionless interpolating function $g(m_Y/m_X)$ remains. It must obey $g \to 1$ when $m_Y << 2m_X$, suggesting a polynomial expansion $g \sim 1 + \sum_k g_k (m_Y/m_X)^k$.

Two terms suffice with $g_1 = 2$. Our analytic formula for the pole below threshold mass-width relation is then

$$\Gamma_Y = \frac{8}{\pi} \frac{1 \, GeV}{C_{jj'} \alpha_{XXY}} \left(\frac{m_X}{730 \, GeV}\right)^3 \times \left(1 + \frac{m_X}{2m_Y}\right) \left(1 - \frac{m_Y}{2m_X}\right)^2,$$

$$for \, m_Y < 2m_X \tag{6}$$

The fit of the formula to the numerical work is extremely good. Fig. 3 shows a typical example.

We have already noted that Eq. 6 generalizes and replaces the traditional formula $\langle \sigma v \rangle = 3 \times 10^{-26} cm^3/s$. The formula accounts for the fact that intermediate states of all particles coupling to dark matter are either absolutely stable or have a finite lifetime. To underscore the difference, compare the traditional counting rules, motivated on dimensional analysis, using annihilation cross sections of order 1-picobarn. Under the assumption $\sigma v \sim \alpha_X^2/m_X^2 \sim pb$, a typical upper limit $\alpha_X^2 \lesssim 10^{-4}$ would imply $m_X \lesssim 200$ GeV. This well-known result needs a finely tuned mass-couping relation to make a Universe. Our formula contains far more information, and reveals the hidden assumption that $m_Y << m_X$ was implicitly assumed for the traditional formula to be consistent.

B. Replacement Rule for Adding Non-Resonant Channels

Some models of dark matter annihilation include more than one channel. No matter how many channels are involved, as long as the s-channel is a part of the model, the mass-width relation of Eq. 6 can be generalized.

For definiteness, suppose the addition of other processes increases the annihilation rate. Then the theory keeping Ωh^2 fixed will require smaller Γ_Y , all other things fixed. That condition rules out all contours to the right and above the contours shown in Fig. 3 created by schannel dominance. The allowed region to the right and below each line implies an inequality (Fig. 4):

$$\Gamma_Y \leq \frac{8}{\pi} \left(\frac{1 \, GeV}{C_{jj'} \alpha_{XXY}} \right) \left(\frac{m_X}{730 \, GeV} \right)^3 \times \left(1 + \frac{m_X}{2m_Y} \right) \left(1 - \frac{m_Y}{2m_X} \right)^2. \tag{7}$$

While cross sections often increase when channels are added, destructive interference occurs in some models. In that case the inequality reverses the sign.

To illustrate the use of Eq. 7, suppose a new vector boson (Z' perhaps) is discovered at the LHC. Measuring the resonance observed in any channel will give its mass m_Y , and the total width Γ_Y . Applying Eq. 7 then gives the consistent m_X , α_{XXY} parameter space regions consistent with relic abundance without a need for an extensive numerical parameter space scan. These predicted

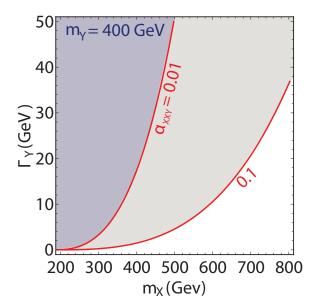


FIG. 4: Upper limits on Γ_Y assuming s-channel annihilation (pole below threshold) plus other channels increasing the cross section. Shaded regions to the left and above the contours are not allowed. Curves show different couplings $\alpha_{XXY} = g_{XXY}^2/4\pi$; $m_Y = 400$ GeV is used for the purpose of the graphic. Larger m_Y pushes contours to the right.

coupling relations are then compared to the information from production rate and branching ratio into particular channels seen in the experiment.

A new relation comes from a "replacement rule." Let the total velocity averaged cross section be expressed as

$$\langle \sigma v \rangle_{tot} = \langle \sigma v \rangle_s + \langle \sigma v \rangle_{other}.$$

Suppose $\langle \sigma v \rangle_{other}$ happens to be consistent with the traditional Born-style of approximation, by which

$$\langle \sigma v \rangle_{other} = \sum_{i} \alpha_{eff}^{i} / m_X^2,$$

where α_{eff}^i is an effective coupling to the i^{th} channel. (An example model in the context of heavy hidden sector dark matter can be found in Ref. [28].) Matching the extreme limits produces the replacement rule. If the s-channel pole is near the threshold, the mass width relation should approach Eq. 6. If the pole is far from threshold the resonant cross section approaches an effective Born-level cross section, and adds to it. That implies a boundary condition of $\langle \sigma v \rangle_s + \langle \sigma v \rangle_{other} \approx 10^{-9} GeV^{-2}$ at this endpoint. Reviewing how that scale previously entered the analysis suggests a replacement rule:

$$2.6 \times 10^{-9} GeV^{-2} \rightarrow 2.6 \times 10^{-9} GeV^{-2} - \frac{\sum_{i} \alpha_{eff}^{i}}{m_{X}^{2}}$$
 (8)

The revised mass-v-width relation then becomes

$$\Gamma(m_Y) = \frac{8}{\pi} \frac{1 \, GeV}{C_{jj'} \alpha_{XXY}} \left[1 - \sum_i \alpha_{eff}^i \left(\frac{730 \, GeV}{m_X} \right)^2 \right] \times \left(\frac{m_X}{730 \, GeV} \right)^3 \left(1 + \frac{m_X}{2m_Y} \right) \left(1 - \frac{m_Y}{2m_X} \right)^2$$

$$(9)$$

Fig. 5 shows the replacement rule performs quite well. Not surprisingly, the difference relative to a pure schannel annihilation model increases for smaller m_X . This is because the individual cross section contributions from other channels shown in Eq. 9 scale uniformly like $1/m_X^2$.

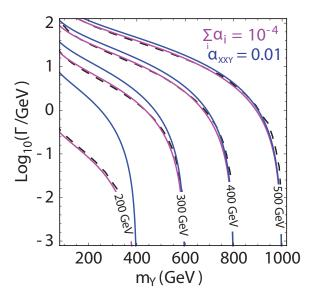


FIG. 5: Generalization of the mass-width relation to include "Born-like" channels. Black dashed curves show numerical evaluation. Solid curves (magenta online) are the revised fit of Eq. 9. Thick solid curves (blue online) are the approximations of Eq. 6, consistent with the role as an upper bound. Different curves use different masses $m_X = 100 - 500 GeV$, from left to right. Parameter $\alpha_{XXY} = 10^{-2}$ and $\sum_i \alpha_{eff}^i = 10^{-4}$ for the purpose of the graphic.

III. CALCULABLE WIDTHS CONSTRAIN THE MASSES

Up to here we have considered the width Γ_Y as an independent parameter. In this section we go a step further and consider widths as quantities which can be calculated. When we say that "widths are calculable" it emphasizes the facts that (1) most theories are perturbatively coupled, and (2) most of the width will usually occur in a finite number of channels. Whatever the model, combining the calculation of the width with the mass-width relation creates a new relation.

The differential rate $d\Gamma$ of a general decay of a particle of mass m_Y is given by

$$d\Gamma \sim \frac{1}{2m_Y}|M|^2 dLIPS.$$

Symbol M is the amplitude. The final state phase space of two identical particles yield $\int dLIPS_2 \sim v_f$ where v_f is the velocity of either final state particle in the center of mass frame. In many cases the width is dominated by relativistic final states, $v_f \to 1$. It would be unusual, and a case of rather fine tuning, for all channels with phase space limitations $v_f << 1$ to dominate the total width. Barring that event, by dimensional analysis, the width of a heavy particle with dimensionless coupling generally goes like its mass:

$$\Gamma_Y \sim \alpha_{\Gamma} m_Y.$$
 (10)

We make this an equality allowing symbol α_{Γ} to absorb coupling constants, the number of important channels, and model details. The general scaling of widths-proportional-to-mass is rather kinematic. However, if a dimensionful coupling is introduced, then the mass dependence of rest of the calculation is dominated by dimensional analysis again. Keeping in mind that α_{Γ} stands for the width actually calculated in a particular model, we continue.

With α_{Γ} fixed, the formula for Γ_{Y} is an *increasing* function of m_{Y} . Meanwhile the s-channel mass-v-width requirements are all decreasing functions of m_{Y} (Fig. 3, Eq. 6, Eq. 9). Then the width-v-mass relation always matches the s-channel mass-v-width relation at a definite point. Fig. 6 shows $\Gamma_{Y} = \alpha_{\Gamma} m_{Y}$ as red curves, whose intersections with the blue curves constrain the masses.

Inspection finds a surprising fact. Rather weakly coupled theories ($\alpha_{\Gamma} \lesssim 10^{-4}$) only intersect the relic curves in the region where $m_Y \approx 2m_X$. In minimal supersymmetry, this result corresponds to the so called higgs "funnel" region of $m_0, m_{1/2}$ parameter space. However, our result is much more general and extends beyond the assumptions of SUSY.

The two couplings, α_{Γ} and α_{XXY} act in the same direction. Smaller α_{Γ} makes smaller widths that force the system into the threshold region to be viable. Smaller α_{XYY} worsens the situation by pushing the contours of constant Ωh^2 up in the $\Gamma_Y - m_Y$ plane. The trend of both pushes masses into very near coincidence of $m_Y \sim 2m_X$, which we call a "finely-tuned threshold."

Except for bound state formation we have no reason to consider finely-tuned thresholds very plausible, but we can afford to stay neutral. Bound states have been discussed in detail in Refs. [29, 30]. Some basic relations between bound state widths and masses are reviewed in Ref. [7]. Bound state relations are very specific and require separate treatment that is not our topic here.

Our mass-width relation allows for classification of models according to the degree of fine tuning. For example, Fig. 6 shows a theory with $\alpha_{XXY} = 0.1$. The

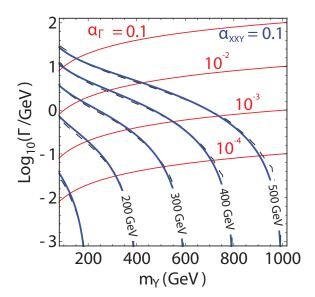


FIG. 6: Combining the below-threshold width-v-mass m_Y relation of Fig. 3 with $\Gamma_Y = \alpha_\Gamma m_Y$ represented by solid thin curves (red online). Intersections of the curves predict a non-linear relation between m_X and m_Y (text). Values of $\alpha_\Gamma = 10^{-1}$ (top curve) range to $\alpha_\Gamma = 10^{-4}$ (bottom curve) in factor of 10 increments.

intersections are not very demanding, and the theory is not finely tuned for $\alpha_{\Gamma} \geq 10^{-3}$. However the same theory using $\alpha_{XXY} = 10^{-3}$ will require widths 100 times bigger for the same m_Y to keep Ωh^2 constant. At that point all contours are pushed up to such a degree we'd find the theory finely-tuned for all reasonable Γ_Y .

A. Dark Matter and Pole Mass Relations

So far we have looked at an m_Y - Γ_Y relationship, given m_X . It is very interesting to consider the relation between m_Y and m_X given α_{Γ} . Fig. 7 shows the mass relationships for different values of α_{Γ} . Once again $\alpha_{\Gamma} \to 0$ forces the resonance into the finely tuned region of $m_Y \approx 2m_X$.

Solving Eq. 6 yields a cubic equation fixing $m_Y = m_Y(m_X, \alpha_{XXY}, \alpha_{\Gamma})$. The relationship is nearly linear for a wide range of m_X . Collect the couplings into a new symbol

$$\alpha_{\kappa}^2 = \frac{\alpha_{XXY}\alpha_{\Gamma}C_{jj'}}{10^{-4}}$$

Note the symbol has been re-scaled in units of $\alpha_{XXY}/10^{-2}$, $\alpha_{\Gamma}/10^{-2}$ we find reasonable. The series expansion for large m_X is found to be

$$m_Y \approx 2m_X - 313 GeV \alpha_{\kappa} + 40.2 GeV \alpha_{\kappa}^2 \left(\frac{730 GeV}{m_X}\right)$$

 $-5.87 GeV \alpha_{\kappa}^3 \left(\frac{730 GeV}{m_X}\right)^2 + \dots (11)$

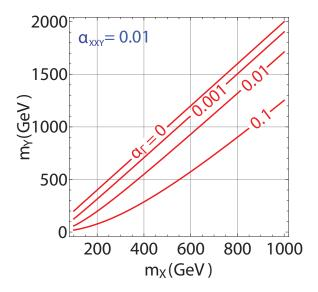


FIG. 7: Mass of dark matter m_X versus the mass of the particle in the s-channel m_Y . Red lines represent $\alpha_{\Gamma} = 0.001, 0.01, 0.1$ from top to bottom. $\alpha_{XXY} = 0.01$ for the purpose of the graphic. Small widths $(\alpha_{\Gamma} \text{ small})$ require fine mass tuning, $m_Y \approx 2m_X$ to accommodate correct relic abundance.

Eq. 11 with only the first two terms kept is essentially exact for $\alpha_{\kappa} \lesssim 1$, $m_X \gtrsim 100$ GeV, while for $\alpha_{\kappa} \gtrsim 1$ a numerical evaluation is preferable.

Analyzing Fig. 7 and 8 we notice that the mass range of 100-500 GeV does not require extreme fine tuning for a reasonable range of perturbative couplings. On the other hand the regime of $m_X >> 100 GeV$ seems to require a pole tuned very finely according to Eq. 11.

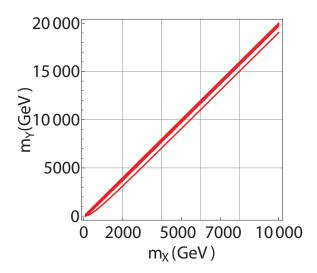


FIG. 8: Same as Fig. 7 but for an extended range of m_X . Red lines represent $\alpha_{\Gamma} = 0.001, 0.01, 0.1$ from top to bottom. $\alpha_{XXY} = 0.01$ for the purpose of the graphic.

IV. MASS-WIDTH RELATIONS: POLE ABOVE THRESHOLD $(m_Y > 2m_X)$

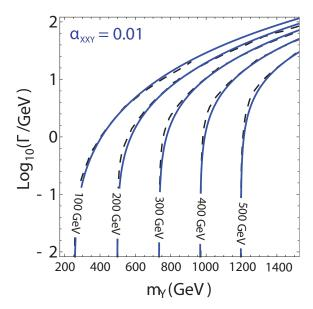


FIG. 9: Relation of the s-channel width Γ_Y and pole mass m_Y above threshold consistent with cosmological relic density $\Omega h^2 = 0.1$. Dashed curves (black online) are the numerical calculation. Solid curves (blue online) are the analytic relation of Eq. 16. Each curve is evaluated with a fixed dark matter mass $m_X = 100\text{-}500 \text{ GeV}$ in 100 GeV increments.

The relic abundance calculation for a pole above threshold is complicated by a saddle point in the integration of $\langle \sigma v \rangle$. To begin we again consider the extreme limits. For $m_Y >> 2m_X$ the velocity averaged cross section reduces to

$$\langle \sigma v \rangle (m_Y >> 2m_X) \to \frac{4\pi \alpha_{XXY} C_{jj'}}{m_Y^3} \Gamma_Y.$$
 (12)

By construction this limit reproduces the Born-level estimate, $\langle \sigma v \rangle \approx 10^{-9} GeV^{-2}$. Introduce a dimensionless function h to describe other limits, expressed by

$$\Gamma_Y \sim \frac{m_Y^3}{4\pi\alpha_{XXY}C_{jj'}}(6.4 \times 10^{-9} GeV^{-2}) \times h(m_Y, m_X, A, \alpha_{XXY}C_{jj'}).$$

We have normalized $h \to 1$ for $m_Y >> 2m_X$ by absorbing the overall normalization into $6.4 \times 10^- 9 GeV^{-2}$, suggesting the ansatz

$$h = 1 - \frac{\eta \, m_X}{m_Y},\tag{13}$$

where η is the measure of the "offset" of m_Y from the threshold $2m_X$. Unlike the case of pole below threshold, the saddle point causes η to be a function of m_X and a relic scale parameter, which we call A.

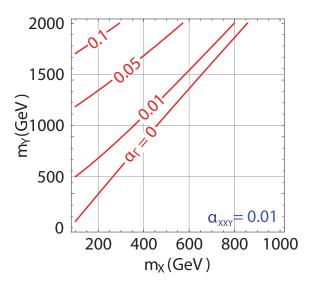


FIG. 10: Mass of dark matter m_X vs. the mass of the s-channel particle m_Y for a pole above threshold, $m_Y > 2m_X$ Red lines represent $\alpha_{\Gamma} = 0, 0.01, 0.05, 0.1$ from top to bottom. $\alpha_{XXY} = 0.01$ for the purpose of the graphic. Small widths $(\alpha_{\Gamma} \text{ small})$ require very fine tuning of masses, $m_Y \approx \eta m_X$ to accommodate correct relic abundance.

The extreme of $\Gamma \to 0$ gives more information about the function h. The Breit-Wigner factor can be approximated as

$$\frac{\Gamma m_Y}{(s - m_Y^2)^2 + (m_Y \Gamma)^2} \to \pi \delta(s - m_Y^2).$$
 (14)

The Boltzmann equation is then solved analytically in terms of error functions, predicting h and η in this limit:

$$\eta(m_X, \alpha_{XXY}, C_{jj'}) \equiv 2\sqrt{1 + \frac{2}{x_d} erfc^{-1} (\frac{A m_X^2}{\alpha_{XXY} C_{jj'}})},$$
(15)

where $A = 1.3 \times 10^{-11} GeV^{-2}$ gives a good fit for all reasonable m_Y and Γ_Y . The lower integration limit x_d is computed in a self consistent way and we find that the standard value of $x_d = 30$ is appropriate.

Eq. 15 involves the inverse complementary error functions $(erfc^{-1})$, which is somewhat cumbersome. While many numerical packages (including Mathematica) compute it, a simpler analytic formulation of η is useful. Let $z = A m_X^2 / \alpha_{XXY} C_{jj'}$. We find the approximation

$$\eta(z) \approx 1.978 - 0.521z - 0.051Log[z]$$

is almost exact in the range $10^{-8} \le z \le 1$.

Our analytic formula for a pole above threshold is now:

$$\Gamma_Y = \frac{1GeV}{4\pi\alpha_{XXY}C_{jj'}} \left(\frac{m_Y}{589GeV}\right)^3 \left(1 - \frac{\eta(z)m_X}{m_Y}\right),$$

$$for m_Y > 2m_X \tag{16}$$

Once again, the analytic approximation matches numerical work remarkably well. Fig. 9 shows an example.

Eq. 16 reveals more finely tuned parameter regions for a pole above threshold. In the limit $\Gamma_Y \to 0$, m_Y is finely tuned to ηm_X , as seen in Fig. 10. The competition between the pole position, width, and thermal Gaussian are all summarized by this generalization of the pole below-threshold relation.

As before, eliminating $\Gamma_Y = \alpha_{\Gamma} m_Y$ produces an $m_X - m_Y$ relation:

$$m_Y = \frac{\eta(z) m_X}{2} + \frac{1}{2} \sqrt{\eta^2(z) m_X^2 + 16 \pi \mu^2 \alpha_\Gamma \alpha_{XXY} C_{jj'}},$$

where $\mu^2 = 589^3 GeV^2$.

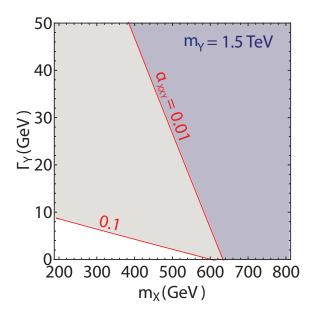


FIG. 11: Typical upper limits on Γ_Y given a mass m_Y for different masses of dark matter m_X assuming both s-channel annihilation (pole above threshold) and other non-resonant channels. Shaded regions to the left and above the contours are not allowed. $m_Y = 1.5$ TeV was used for the purpose of the graphic; larger m_Y pushes contours to the right.

1. Upper Limit on m_X

The particular form of the "offset function" η yields an upper limit on m_X . From the derivation the argument of $erfc^{-1}$ must be less than one, which implies

$$m_X \le 2.77 \times 10^5 GeV \sqrt{\alpha_{XXY} C_{jj'}}$$
 (17)

This formula is more precise than supposing m_Y is bounded by a Born-level estimate and $2m_X < m_Y$. Consider for example a small coupling $\alpha_{XXY} = 10^{-4}$. Consistency with relic abundance requires dark matter masses $m_X \lesssim 2.8 TeV$.

2. Inequalities for Non-Resonant Channels

Generalization of the above-threshold mass width relation to allow for non-resonant channels is similar to the below-threshold case. When $\langle \sigma v \rangle_{tot} \geq \langle \sigma v \rangle_s$ the mass width relation becomes

$$\Gamma_Y \le \frac{1GeV}{4\pi\alpha_{XXY}C_{jj'}} \left(\frac{m_Y}{589GeV}\right)^3 \left(1 - \frac{\eta m_X}{m_Y}\right). \quad (18)$$

An illustration of the inequality can be seen in Fig. 11. Notice that for large couplings, i.e. $\alpha_{XXY} > 0.1$ major portions of the parameter space can be ruled out. The termination point $(\Gamma_Y \to 0)$ is simply the $\eta m_X = m_Y$ point, giving us another bound on m_X . By inspection, a coupling $\alpha_{XXY} = 0.1$ and $m_Y = 1.5 TeV$ requires $m_X \lesssim 600 GeV$.

V. CONCLUSIONS

The dynamical effects of resonant processes and finite particle widths play an important role in dark matter evolution in the early universe. The Born approximation is seldom adequate because the non-relativistic velocity dependence of cross sections drives decoupling. Organizing the calculation in terms of observable quantities gives new relations between the masses and widths of intermediate states that will be consistent with fixed relic abundance.

Given that particle widths are generally calculable, our mass-v-width relations develop into mass-v-mass consistency relations between the dark matter with a given relic density and the mass of an s-channel connector. Depending on the model, this produces a significant revision of a traditional rule $\langle \sigma v \rangle \sim 3 \times 10^{-26} \, cm^3/s$. The relation between m_X and m_Y depends on the way the width is calculated, but in a broad class of models permits an unlimited range of both masses. Our relations can be used to test candidates for dark matter in LHC-based experiments, while also eliminating much of the need to re-compute relic evolution on a model-by-model basis.

Acknowledgments: We thank Yudi Santoso and KC Kong for helpful discussions. Research supported in part under DOE Grant Number DE-FG02-04ER14308.

- [1] K. Griest and D. Seckel, Phys. Rev. D bf43, 3191 (1991).
- [2] M. Ibe, Y. Nakayama, H. Murayama and T. T. Yanagida, JHEP bf0904, 087 (2009) [arXiv:0902.2914 [hep-ph]].
- [3] K. Kadota, K. Freese and P. Gondolo, arXiv:1003.4442 [hep-ph].
- [4] K. Cheung and T. C. Yuan, JHEP bf0703, 120 (2007) [arXiv:hep-ph/0701107].
- [5] J. Kumar and J. D. Wells, Phys. Rev. D bf74, 115017 (2006) [arXiv:hep-ph/0606183].
- [6] T. Han, Z. Si, K. M. Zurek and M. J. Strassler, JHEP bf0807, 008 (2008) [arXiv:0712.2041 [hep-ph]].
- [7] M. Backovic and J. P. Ralston, Phys. Rev. D bf81, 056002 (2010) [arXiv:0910.1113 [hep-ph]].
- [8] O. Adriani et al. [PAMELA Collaboration], Nature bf458, 607 (2009) [arXiv:0810.4995 [astro-ph]].
- [9] E. A. Baltz *et al.*, JCAP bf0807, 013 (2008) [arXiv:0806.2911 [astro-ph]].
- [10] S. Torii *et al.* [PPB-BETS Collaboration], arXiv:0809.0760 [astro-ph].
- [11] S. W. Barwick et. al. , [HEAT Collaboration] Astrophys.J. 482 (1997) L191-L194
- [12] J. Chang et. al., Nature 456. (2008)
- [13] J. Zavala, M. Vogelsberger and S. D. M. White, Phys. Rev. D bf81, 083502 (2010) [arXiv:0910.5221 [astro-ph.CO]].
- $[14]\,$ J. L. Feng, M. Kaplinghat and H. B. Yu, arXiv:1005.4678 [hep-ph].
- [15] J. B. Dent, S. Dutta and R. J. Scherrer, Phys. Lett. B bf687, 275 (2010) [arXiv:0909.4128 [astro-ph.CO]].
- [16] M. Ibe, H. Murayama and T. T. Yanagida, Phys. Rev. D bf79, 095009 (2009) [arXiv:0812.0072 [hep-ph]].
- [17] W. L. Guo and Y. L. Wu, Phys. Rev. D bf79, 055012

- (2009) [arXiv:0901.1450 [hep-ph]].
- [18] N. Baro, F. Boudjema and A. Semenov, Phys. Lett. B bf660, 550 (2008) [arXiv:0710.1821 [hep-ph]].
- [19] M. Drees, J. M. Kim and K. I. Nagao, Phys. Rev. D bf81, 105004 (2010) [arXiv:0911.3795 [hep-ph]].
- [20] S. Bhattacharya, U. Chattopadhyay, D. Choudhury, D. Das and B. Mukhopadhyaya, Phys. Rev. D bf81, 075009 (2010) [arXiv:0907.3428 [hep-ph]].
- [21] A. Djouadi, M. Drees and J. L. Kneur, Phys. Lett. B bf624, 60 (2005) [arXiv:hep-ph/0504090].
- [22] J. R. Ellis, S. F. King and J. P. Roberts, JHEP bf0804, 099 (2008) [arXiv:0711.2741 [hep-ph]].
- [23] A. B. Lahanas and V. C. Spanos, Eur. Phys. J. C bf23, 185 (2002) [arXiv:hep-ph/0106345].
- [24] B. Herrmann and M. Klasen, Phys. Rev. D bf76, 117704 (2007) [arXiv:0709.0043 [hep-ph]].
- [25] S. Y. Choi and Y. G. Kim, Phys. Lett. B bf637, 27 (2006) [arXiv:hep-ph/0602109].
- [26] G. Belanger, F. Boudjema, S. Kraml, A. Pukhov and A. Semenov, Phys. Rev. D bf73 (2006) 115007 [arXiv:hep-ph/0604150].
- [27] E. W. Kolb, M. S. Turner, The Early Universe, Addison-Wesley, MA, (1990)
- [28] J. March-Russell, S. M. West, D. Cumberbatch and D. Hooper, JHEP bf0807, 058 (2008) [arXiv:0801.3440 [hep-ph]].
- [29] W. Shepherd, T. M. P. Tait and G. Zaharijas, Phys. Rev. D bf79, 055022 (2009) [arXiv:0901.2125 [hep-ph]].
- [30] J. D. March-Russell and S. M. West, Phys. Lett. B bf676, 133 (2009) [arXiv:0812.0559 [astro-ph]].