Diffractive Structure Functions from the H1 and ZEUS Experiments at HERA

Irina A. Korzhavina^{a,*}

^aExperimental High Energy Department, Skobeltsyn Institute of Nuclear Physics, Moscow State University, Vorobjevy Gory 1/2, GSP-1, 119991 Moscow, Russia.

Abstract

The cross section of inclusive diffractive process $ep \rightarrow eXp$ was measured within a wide kinematic range in the H1 and ZEUS experiments at HERA. Results obtained by different experiments and methods are compatible within measurement uncertainties. The measurements were subjected to DGLAP next-to-leading order QCD global fits and the diffractive parton distribution functions (DPDFs) of the proton were determined with noticeably reduced uncertainties due to very high precision of the data. The gluon density precision was much improved in fits which also included data on dijet production in diffractive DIS. Predictions based on the determined DPDFs are in agreement with the measured inclusive cross-section of diffractive dijet photoproduction and charm production in diffractive DIS at HERA. The longitudinal diffractive structure function F_L^D was measured directly for the first time.

Keywords: diffraction, factorisation, QCD fits, structure function, parton distribution function, HERA, H1, ZEUS

1. Introduction

Studies of the dissociation of virtual photons, $\gamma^* p \rightarrow$ Xp, in diffractive deep inelastic ep scattering (DIS), $ep \rightarrow eXp$, at HERA contributed significantly to the understanding the dynamics of diffraction in terms of quarks and gluons and to further development of perturbative Quantum Chromodynamics (pQCD) calculation techniques [1]. These processes constitute a large fraction (~ 10%) of the visible DIS cross section and are mostly originating from the hard scattering of partons. Theoretically predicted factorisation [2] was confirmed in measurements of diffractive dijet production by HERA experiments H1 and ZEUS. In studies of diffractive scattering it was used for QCD fits to measure momentum distributions of partons in the proton, called diffractive parton distribution functions (DPDFs).

The differential diffractive DIS cross section is measured in the kinematic variables of the exchanged boson virtuality Q^2 , the inelasticity y, the fraction of the momentum of the proton carried by the diffractive exchange x_P , the Bjorken variable defined for the diffractive exchange β , and the four-momentum transfer squared at the proton vertex |t|.

The cross section may be presented in terms of the diffractive reduced cross section $\sigma_r^{D(4)}$ related to the

diffractive structure functions, $F_{2/L}^{D(4)}$, as:

where
$$Y_{+} = 1 + (1 - y)^{2}$$
. Like the inclusive structure functions, the $F_{2/L}^{D(4)}$ are defined being the proton of the fraction of the fraction of the fractions of the proton of the fractions of the

ture functions, probed in a process with a fast proton of fractional momentum $(1 - x_P)$ in the final state.

In accord to the factorisation theorem, diffractive cross section can also be presented as a sum of hard scattering cross sections for a parton i convoluted with DPDFs f_i^D . Thus the diffractive structure functions, $F_{2/L}^{D(4)}$ are related to the DPDFs through the convolutions

with coefficient functions
$$C_{2/L,i}$$
:
$$F_{2/L}^{D(4)}(\beta, Q^2, x_P, t) = \sum_i \int_{\beta}^1 \frac{dz}{z} C_{2/L,i}(\frac{\beta}{z}) f_i^D(z, x_P; Q^2, t),$$
where z is the longitudinal momentum fraction of the parton entering the hard subprocess with respect to the diffractive exchange. In the lowest order sub-process $z = \beta$. The inclusion of higher order sub-processes leads to $\beta < z$.

2. Diffractive Cross Section Measurements

At high centre-of-mass energy, diffractive ep scattering has two specific signatures. A leading proton carrying most (> 90%) of the beam energy may be directly detected (proton tagging measurement) in the final state using Proton Spectrometers (PS: H1 (V)FPS or ZEUS

^{*}On Behalf of the H1 and ZEUS Collaborations Email address: irina@mail.desy.de (Irina A. Korzhavina)

LPS). There may also be identified a final state with no hadronic activity in a large rapidity region, called Large Rapidity Gap (LRG). The LRG separates outgoing (untagged) proton (or (untagged) low mass hadronic system *Y* originating from proton dissociation) from the rest of the hadronic system *X*.

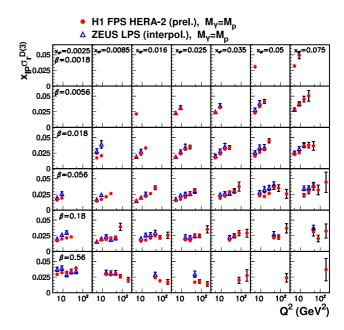
Lately H1 [3] and ZEUS [4] collaborations measured reduced cross sections of the diffractive process $ep \rightarrow eXY$ with improved precision compared to earlier measurements, both the PS and LRG measurement techniques being used. Though the ranges accessed by the H1 and ZEUS measurements do not quite coincide with each other (Fig. 1) both data lie within the kinematic limits: $2 < Q^2 < 700 \text{ GeV}^2$, $|t| < 1.0 \text{ GeV}^2$, $x_P < 0.1$, $M_Y(PS) = m_p$ or $M_Y(LRG) < 1.6 \text{ GeV}$ and full range of β . There is a global normalisation difference at the ~ 10 –13% level between the measurements of the two experiments (Fig. 1 up) compatible with uncertainties.

To match H1 and ZEUS cross sections the ZEUS data were scaled by the factors consistent with unity accounting for the normalisation uncertainties (Fig. 1 down). Apart from the normalisation discrepancy, H1 and ZEUS high precision measurements show good agreement in shapes of distributions throughout most of the phase space studied no matter what a measurement method used

To test the compatibility between the results from the different measurement techniques and to estimate the proton dissociation admixture to the LRG data, the ratio of the $\sigma_r^{D(3)}$ values obtained with the PS method to those obtained with the LRG one was studied (Fig. 2). No subtraction of the proton-dissociative admixture to the LRG data was performed. Within experimental uncertainties the ratio is independent of x_F , Q^2 or β . The normalisation difference is ascribed to the proton dissociative contribution which typically amounts $\sim 20\%$ of the LRG sample as estimated in both experiments. $\sigma_r^{D(3)}$ measurements with the PS and the LRG methods are consistent in the region of overlap.

3. Diffractive parton distribution functions

The latest high precision set of DPDFs [4] was determined in the global QCD fits to ZEUS LRG and LPS cross section data [5] combined with data on diffractive dijet production in DIS [6]. Only data with $Q^2 > 5$ GeV² could be fitted within the combined framework of DGLAP evolution and proton vertex factorisation. The extracted DPDFs correspond to the single-diffractive reaction with a proton in the final state and are valid in the region $|t| < 1 \text{ GeV}^2$, $M_X > 2 \text{ GeV}$, $x_P < 0.1$. The



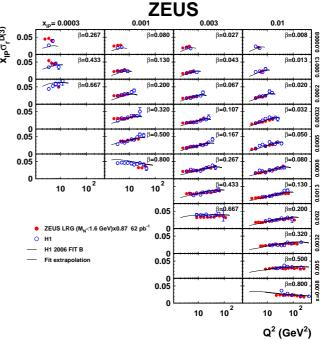
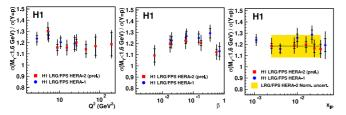


Figure 1: Comparison between the H1 and ZEUS measurements of the diffractive reduced cross section $\sigma_r^{D(3)}$ as a function of Q^2 in (x_P,β) bins, PS (up) or LRG (down) data being used.

conventional DGLAP formalism in next-to-leading order (NLO) of QCD was applied. The parton distributions at the starting scale (Q_0^2) were parameterised with polynomials in z: $Az^B(1-z)^C$. There were tried two fits (S and C) to the inclusive data and a fit (SJ) to the



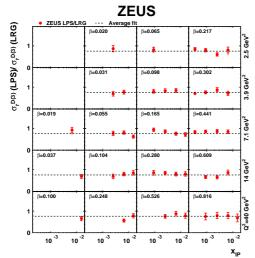


Figure 2: The ratio of the reduced diffractive cross sections, $\sigma_p^{P(3)}$, obtained with the LPS and the LRG methods, as functions of Q^2 , β or x_P (up, H1) or a function of x_P for different (Q^2 , β) bins (down, ZEUS). The proton dissociative background was not subtracted from the LRG data. The lines indicate the average value of the ratio.

combined inclusive and dijet data. Parameterisations of the gluon density at the starting scale were taken to be very different to estimate theoretical uncertainties. Fits S and SJ were based on the parameterisation with A_g , B_g and C_g parameters free. In fit C the gluon density was taken to be a constant: $A_g = const$, $B_g = 0$ and $C_g = 0$.

The resulting quark and gluon densities are presented in Fig. 3. All fits (fit S is not shown) gave similar distributions (upper plots) with small uncertainties for quark densities. Fits S and C gave very different distributions for the gluon density, particularly at high z. Fit S grows rapidly with $z \to 1$, while fit C vanishes as $z \to 1$ in a smooth way. The gluon density from fit SJ (down plots) is similar to that of fit C and fit S is ruled out. Diffractive dijet data are able to discriminate between different gluon parameterisations due to dominance of boson-gluon fusion mechanism in the production of jets. Combined fits to inclusive and dijet data constrain both the quark and gluon DPDFs to a good comparable precision across the whole z range.

According to QCD factorisation, the DPDFs measured should be able to describe cross sections for other

diffractive processes: charm production in deep inelastic scattering [9] and jet photoproduction [10]. Predictions based on the fit ZEUS DPDF SJ for the charm contribution to the diffractive structure function were found in fair agreement with the data (plots not shown) for x_P of 0.004 and 0.02 and Q^2 of 4 and 25 GeV². The predictions were found in fair agreement with the data (plots not shown) for x_P of 0.004 and 0.02 and Q^2 of 4 and 25 GeV². The predictions were found in fair agreement with the data (plots not shown) for x_P of 0.004 and 0.02 and x_P of 4 and 25 GeV².

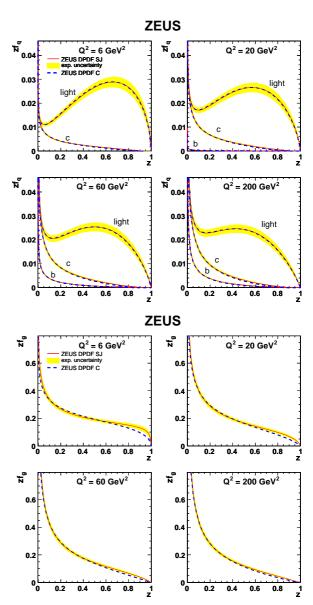


Figure 3: Quark (up) and gluon (down) distributions from $\sigma_r^D(Q^2)$ measurements with LRG, LPS and dijet ZEUS data. Shown are the total experimental uncertainties only. The starting scale was $Q_0^2=1.8~{\rm GeV^2}$ with strong coupling constant, $\alpha_s(M_Z)=0.118$ and heavy quark masses $m_c=1.35~{\rm GeV}$, $m_b=4.3~{\rm GeV}$ were used.

tions based on the fit ZEUS DPDF SJ for the diffractive dijet photoproduction cross sections in x_{γ}^{obs} , the fraction of the photon energy participated in producing the

dijet system, and in the transverse energy E_T^{jet} of the leading jet agree with the data over the whole x_γ^{obs} and E_T^{jet} ranges (plots not shown). No suppression either of the resolved photon component, or of both components globally is observed.

4. Measurement of F_I^D

The DIS diffractive reduced cross section at low Q^2 is determined by structure functions F_2^D and F_L^D in a linear form (see sec. 1). Thus measurements of σ_r^D in fixed (x,Q^2) bins at different y allow to measure F_2^D and F_L^D simultaneously and in model independent manner. From linear fits to σ_r^D in y/Y_+ one obtains F_2^D as an intercept with the cross section axis and F_L^D being the slope of the fit. The precision of the fit depends on the range available in y. Whilst F_2^D is determined by the sum of weighted quark and anti-quark distributions only, F_L^D additionally includes gluon contribution which at low x exceeds quark ones. Therefore F_L^D is a direct measure of the gluon distribution at low x. Such measurement can be used for testing other methods.

As $Q^2 = sxy$ different values of y can be reached by variation in s. $F_L^D(x,Q^2)$ was measured for the first time by the H1 experiment [7] in the range $2.5 < Q^2 < 7$ GeV² and $0.001 < x_P < 0.01$ at proton beam energies 460, 575 and 920 GeV. Within the experimental uncertainties the preliminary result of the measurements (Fig. 4). is consistent with the predictions based on H1 2006 DPDF [8] Fit A and Fit B extrapolated to low Q^2 , i.e. being in good agreement with the NLO QCD picture of diffraction.

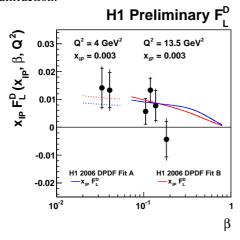


Figure 4: $x_P F_L^D$ as a function of β measured at $Q^2 = 4 \text{ GeV}^2$ and $Q^2 = 13.5 \text{ GeV}^2$ (earlier result). Predictions from NLO QCD fits H1 2006 Fit A (blue line) and Fit B (red line) were estimated with starting scale $Q^2 = 8.5 \text{ GeV}^2$ and extrapolated to $Q^2 = 4 \text{ GeV}^2$ (dotted lines)

5. Conclusions

The full HERA data sample has been analysed to measure diffractive parton density functions to the best precision possible. As it is desirable to combine all available diffractive DIS data sets into an unique HERA set, H1 and ZEUS measurements by various methods with very different systematics have been compared in detail to test the control over the systematics and agreement between the different measurements.

All measurements are found to be consistent in the shapes of the distributions throughout most of the phase space. Compatible estimations of the proton dissociation contributions in the LRG samples were obtained. There was found a global normalisation difference at the 13% level between the similar measurements of the two experiments. The data are well described by the QCD fit and the quark densities (from the inclusive data) and gluon densities (from the dijet data) are constrained to similar precision. The first F_L^D measurement is in agreement with DPDF prediction.

Since H1 and ZEUS diffractive data are not yet combined, further improvement in accuracy of DPDFs is possible.

Acknowledgements

It is a pleasure to thank DESY for providing me with financial support.

References

- HERA and the LHC, Proceedings of the 2nd, 3rd and 4th HERA-LHC Workshops, eds. de Roeck, Jung (2009); http://www.desy.de/heralhc/proceedings/heralhc-all.pdf.
- [2] J. Collins, Phys. Rev. D 57 (1998) 3051 [Erratum-ibid. D 61 (2000) 019902]
- [3] H1 Coll., H1prelim-10-014, H1prelim-10-012, H1prelim-10-011
- [4] ZEUS Coll., S. Chekanov et al., Nucl. Phys., B 816 (2009) 1
- [5] ZEUS Coll., S. Chekanov et al., Nucl. Phys., B 831, (2010) 1
- [6] ZEUS Coll., S. Chekanov, et al., Eur. Phys. J. C 52 (2007) 813.
- [7] H1 Coll., H1prelim-10-017, H1prelim-09-011
- [8] H1 Coll., A. Aktas et al., Eur. Phys. J. C 48, (2006) 715
- [9] ZEUS Coll., S. Chekanov, et al., Nucl. Phys. B 672 (2003) 3.
- [10] ZEUS Coll., S. Chekanov, et al., Eur. Phys. J. C 55 (2008) 177.