23

Is anisotropic flow really acoustic?

² Roy A. Lacey, ^{1,*} Yi Gu, ¹ X. Gong, ¹ D. Reynolds, ¹ N. N. Ajitanand, ¹ J. M. Alexander, ¹ A. Mwai, ¹ and A. Taranenko ¹ ¹Department of Chemistry, Stony Brook University, Stony Brook, NY, 11794-3400, USA (Dated: November 7, 2021)

> The flow harmonics for charged hadrons (v_n) and their ratios $(v_n/v_2)_{n\geq 3}$, are studied for a broad range of transverse momenta (p_T) and centrality (cent) in Pb+Pb collisions at $\sqrt{s_{NN}} = 2.76$ TeV. They indicate characteristic scaling patterns for viscous damping consistent with the dispersion relation for sound propagation in the plasma produced in the collisions. These scaling properties are not only a unique signature for anisotropic expansion modulated by the specific shear viscosity (η/s) , they provide essential constraints for the relaxation time, a distinction between two of the leading models for initial eccentricity, as well as an extracted $\langle \eta/s \rangle$ value which is insensitive to the initial geometry model. These constraints could be important for a more precise determination of η/s .

PACS numbers: 25.75.-q, 25.75.Dw, 25.75.Ld

Azimuthal anisotropy measurements are a key ingre- 34 model framework, the values of $v_n(p_T, \text{cent})$ are sensitive The Fourier coefficients v_n are routinely used to quantify 39 a crucial bridge to the extraction of η/s from data. 13 such measurements as a function of collision centrality 40 ₁₄ (cent) and particle transverse momentum p_T ;

$$\frac{dN}{d\phi} \propto \left(1 + 2\sum_{n=1} v_n(p_T)\cos n(\phi - \psi_n)\right),$$
 (1)

where ϕ is the azimuthal angle of an emitted particle, and 16 ψ_n are the azimuths of the estimated participant event 17 planes [1, 2];

$$v_n(p_T) = \langle \cos n(\phi - \psi_n) \rangle$$
,

18 where the brackets denote averaging over particles and 19 events. The distribution of the azimuthal angle difference $_{20}$ $(\Delta\phi=\phi_a-\phi_b)$ between particle pairs with transverse momenta p_T^a and p_T^b (respectively) is also commonly used 22 to quantify the anisotropy [3–6];

$$\frac{dN^{\text{pairs}}}{d\Delta\phi} \propto \left(1 + \sum_{n=1}^{\infty} 2v_{n,n}(p_T^a, p_T^b) \cos(n\Delta\phi)\right), \quad (2)$$

$$v_{n,n}(p_T^a, p_T^b) = v_n(p_T^a)v_n(p_T^b),$$

²⁴ where the latter factorization has been demonstrated to $_{25}$ hold well for $p_T \lesssim 3~{
m GeV/c}$ for particle pairs with a 26 sizable pseudorapidity gap $\Delta \eta_p$ [5, 6].

The coefficients $v_n(p_T, \text{cent})$ (for $p_T \lesssim 3 - 4 \text{ GeV/c}$) 28 have been attributed to an eccentricity-driven hydrody-29 namic expansion of the plasma produced in the colli-30 sion zone [7–13]. That is, a finite eccentricity moment 31 ε_n drives uneven pressure gradients in- and out of the ψ_n , and the resulting expansion leads to the ψ_n . The latter reflects the collision geometry and its associ-33 anisotropic flow of particles about this plane. In this 70 ated density driven fluctuations. Here, the viscous coeffi-

8 dient in ongoing efforts to pin down the precise value 35 to the magnitude of both ε_n and the transport coefficient 9 of the transport coefficients of the plasma produced in $_{36}$ η/s (i.e. the specific shear viscosity or ratio of shear vis-10 heavy ion collisions at both the Relativistic Heavy Ion 37 cosity η to entropy density s) of the expanding hot matter 11 Collider (RHIC) and the Large Hadron Collider (LHC). 38 [8, 11, 14–18]. Thus, $v_n(p_T, \text{cent})$ measurements provide

Initial estimates of η/s from v_n measurements [11, 12, 41 16, 17, 19–24] have all indicated a small value $(\eta/s \sim 1-4)$ 42 times the lower conjectured bound of $1/4\pi$ [25]). Recent $_{43}$ 3+1D hydrodynamic calculations, which have been quite 44 successful at reproducing $v_n(p_T, \text{cent})$ measurements [26– ₄₅ 28], have also indicated a similarly small value of $\eta/s \lesssim$ 46 $2/4\pi$. However, the precision of all of these extractions 47 has been hampered by significant theoretical uncertainty, 48 especially those arising from poor constraints for the ini-49 tial eccentricity and the relaxation time. One approach 50 to the resolution of this issue is to target these uncertain-51 ties for systematic study, with the aim of establishing re-₅₂ liable upper and lower bounds for η/s [12, 29]. An alter-53 native approach, adopted in this work, is to ask whether 54 better constraints for these theoretical bottlenecks can 56 be developed to aid precision extractions of η/s ?

Given the acoustic nature of anisotropic flow (i.e. it is 58 driven by pressure gradients), a transparent way to eval-59 uate the strength of the dissipative effects which reduce the magnitude of $v_n(p_T, \text{cent})$, is to consider the attenua-61 tion of sound waves in the plasma. In the presence of vis-62 cosity, sound intensity is exponentially damped $e^{(-r/\Gamma_s)}$ 63 relative to the sound attenuation length Γ_s . This can 64 be expressed as a perturbation to the energy-momentum 65 tensor $T_{\mu\nu}$ [31];

$$\delta T_{\mu\nu}(n,t) = \exp(-\beta n^2) \delta T_{\mu\nu}(0), \ \beta = \frac{2}{3} \frac{\eta}{e} \frac{1}{\bar{R}^2} \frac{t}{T}, \ (3)$$

66 which incorporates the dispersion relation for sound ₆₇ propagation, as well as the spectrum of initial (t=0)68 perturbations associated with the eccentricity moments.

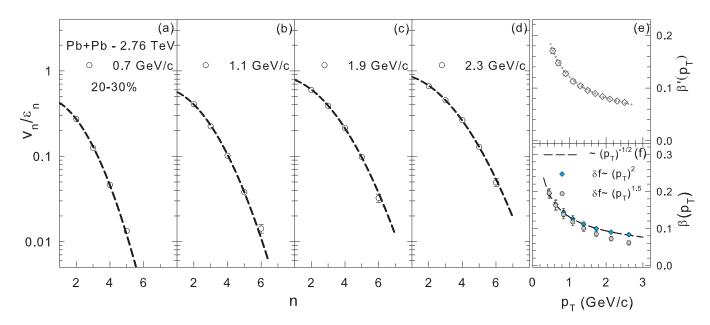


FIG. 1. (a)-(d) v_n/ε_n vs. n for charged hadrons for several p_T selections in 20-30% central Pb+Pb collisions at $\sqrt{s_{NN}}=2.76$ TeV; (e) β' vs. p_T for the same centrality selection; (f) β' vs. p_T from the analysis of the results from viscous hydrodynamical calculations [26] for $\delta f \propto p_T^2$ and $\delta f \propto p_T^{1.5}$. The v_n data are taken from Refs. [6, 30]; the dashed and dotted curves represent fits (see text).

 η cient $\beta \propto \eta/s$, $t \propto \bar{R}$ is the expansion time, T is the tem- η harmonic ν_2 , as has been observed recently [6, 32]. For a ₇₂ perature, $k=n/\bar{R}$ is the wave number (i.e. $2\pi\bar{R}=n\lambda$ ₉₃ given harmonic, Eq. 5 can be linearized to give ₇₃ for $n \geq 1$) and \bar{R} is the transverse size of the collision

The viscous corrections to v_n implied in Eq. 3, do not 75 $_{76}$ indicate an explicit p_T -dependence. However, a finite 77 viscosity in the plasma results in an asymmetry in the 78 energy-momentum tensor which manifests as a correction 79 to the local particle distribution (f) at freeze-out [23];

$$f = f_0 + \delta f(\tilde{p}_T), \quad \tilde{p}_T = \frac{p_T}{T}, \tag{4}$$

 $_{81}$ its first order correction. The latter leads to the p_T dependent viscous coefficient $\beta'(\tilde{p}_T) \propto \beta/p_T^{\alpha}$, where the magnitude of α is related to the relaxation time $\tau_R(p_T)$. Equations 3 and 4 suggest that for a given central-85 ity, the viscous corrections to the flow harmonics $v_n(p_T)$, 86 grow exponentially as n^2 ;

$$\frac{v_n(p_T)}{\varepsilon_n} \propto \exp\left(-\beta' n^2\right),\tag{5}$$

and the ratios $(v_n(p_T)/v_2(p_T))_{n\geq 3}$ can be expressed as;

$$\frac{v_n(p_T)}{v_2(p_T)} = \frac{\varepsilon_n}{\varepsilon_2} \exp\left(-\beta'(n^2 - 4)\right),\tag{6}$$

₈₈ indicating that they only depend on the eccentricity ra-₁₁₇ in the transverse plane $\rho_s(\mathbf{r}_\perp)$. The weight $\omega(\mathbf{r}_\perp) = \mathbf{r}_\perp^n$ ₈₉ tios and the relative viscous correction factors. Note as ₁₁₈ [33] was used to compute ε_n (cent). 90 well that Eq. 6 shows that the higher order harmonics 119 The open circles in Figs. 1 (a)-(d) show representa-

$$\ln\left(\frac{v_n(p_T)}{\varepsilon_n}\right) \propto \frac{-\beta''}{\bar{R}},\tag{7}$$

94 which indicates a characteristic system size dependence 95 (1/R) of the viscous corrections.

If validated, the acoustic dissipative patterns summa-₉₇ rized in Eqs. 5, 6 and 7, indicate that estimates for α , β ₉₈ and $\varepsilon_n/\varepsilon_2$ can be extracted directly from the data. Here, (4) 99 we perform validation tests for these dissipative patterns with an eye toward more stringent constraints for τ_R , η/s where f_0 is the equilibrium distribution and $\delta f(\tilde{p}_T)$ is 101 and the distinction between different eccentricity models.

The data employed in our analysis are taken from mea-103 surements by the ATLAS collaboration for Pb+Pb collisions at $\sqrt{s_{NN}} = 2.76 \text{ TeV } [6, 30]$. These measurements 105 exploit the event plane analysis method (c.f. Eq. 1), 106 as well as the two-particle $\Delta \phi$ correlation technique (c.f. 107 Eq. 2) to obtain robust values of $v_n(p_T, \text{cent})$ for a sizable $\Delta \eta_p$ gap between particles and the event plane, or 100 particle pairs. We divide these values by $\varepsilon_n(\text{cent})$ and 111 plot them as a function of n, to make an initial test for 112 viscous damping compatible with sound propagation in 113 the plasma produced in these collisions. Monte Carlo 114 Glauber (MC-Glauber) simulations were used to com-(6) 115 pute the number of participants $N_{part}(cent)$ and $\varepsilon_n(cent)$ 116 from the two-dimensional profile of the density of sources

 $v_{n,n}>3$, can all be expressed in terms of the lower order $v_{n,n}>3$, can all be expressed in terms of the lower order $v_{n,n}>3$, can all be expressed in terms of the lower order $v_{n,n}>3$.

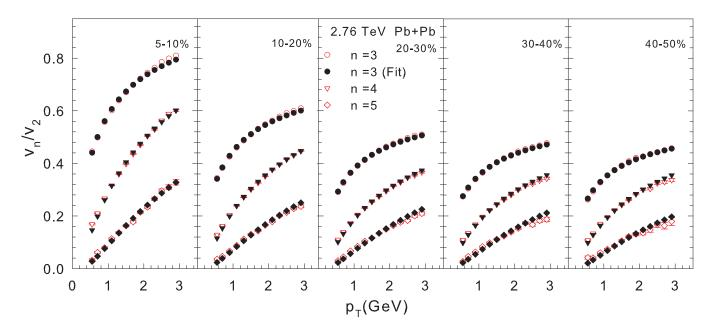


FIG. 2. v_n/v_2 vs. p_T for several centrality selections for Pb+Pb collisions at $\sqrt{s_{NN}} = 2.76$ TeV. The open symbols show the values obtained from data; the filled symbols show the results of fits to these ratios with Eq. 6 (see text).

121 20-30% centrality selection. The dashed curves which 153 Figures 3(a) and (b) gives a more transparent view of 122 indicate fits to the data with Eq. 5, confirm the ex- 154 the influence of system size on the viscous corrections. ₁₂₃ pected exponential growth of the viscous corrections to ₁₅₅ Fig. 3(a) shows that $v_{2,3}$ increases for $140 \lesssim N_{part} \lesssim 340$ v_n , as n^2 . The p_T -dependent viscous coefficients $\beta'(\tilde{p}_T)$ is as would be expected from an increase in $\varepsilon_{2,3}$ over the obtained from these fits, are summarized in Fig. 1 (e); 157 same N_{part} range. For $N_{part} \lesssim 140$ however, the de-126 they show the expected $1/p_T^{\alpha}$ dependence attributable to 158 creasing trend of $v_{2,3}$ contrasts with the increasing trends $_{127}$ $\delta f(p_T)$. Note that a similar dependence is obtained for $_{159}$ for $\varepsilon_{2,3}$, suggesting that the viscous effects due to much 128 fits to the results of viscous hydrodynamical calculations, 160 smaller system sizes, serve to suppress $v_{2,3}$. This is con-129 as illustrated in panel (f). The latter indicates that the 161 firmed by the dashed curves in Fig. 3(b) which validate ₁₃₀ p_T dependence of β allows a distinction between the two ₁₆₂ the expected linear dependence of $\ln(v_n/\varepsilon_n)$ on 1/R (cf. 131 sets of calculations which use different input assumptions 163 Eq. 7) for the data shown in Fig. 3(a). A similar depen- $_{132}$ for $\delta f(p_T)$. The dotted curve in panel (e) is a fit which $_{164}$ dence was observed for other p_T selections. The slopes of $_{133}$ gives the values $\alpha \sim 0.58$ and $\beta \sim 0.12$. Similar results $_{165}$ these curves serve as an important additional constraint were obtained for a broad range of centrality selections. 166 for β .

Additional constraints can be obtained from the ratios of the flow harmonics $(v_n(p_T)/v_2(p_T))_{n\geq 3}$ (cf. Eq. 6), as $_{\mbox{\tiny 137}}$ well as the dependence of $v_n(p_T)/\varepsilon_n$ on the transverse 138 size of the collision zone (cf. Eq. 7). The open symbols in Fig. 2 show the values of $(v_n(p_T)/v_2(p_T))$ for n=1140 3, 4 and 5, for each of the centrality selections indicated. 141 A simultaneous fit to these ratios was performed with ₁₄₂ Eq. 6 to extract β and $\varepsilon_n/\varepsilon_2$ at each centrality. Small $_{143}$ variations about the previously extracted value of lpha \sim $_{144}$ 0.58 were used to aid the convergence of these fits. The 145 filled symbols in Fig. 2 show the excellent fits achieved; they confirm the characteristic dependence of the relative viscous correction factors expressed in Eq. 6. They also 148 confirm that the relationship between v_2 and the higher 149 order harmonics stems solely from "acoustic scaling" of 150 the viscous corrections to anisotropic flow. The extracted values for $\varepsilon_n/\varepsilon_2$, α and β are summarized and discussed 185 152 below.

Figures 3(c) - (e) show a comparison between the $\varepsilon_n/\varepsilon_2$ 168 ratios extracted from the fits shown in Fig. 2 (open sym-169 bols), and those obtained from model calculations (filled 170 symbols). For the 5-50% centrality range, the compari- $_{171}$ son shows good agreement between the extracted ratios $_{\mbox{\scriptsize 172}}$ and those obtained from MC-Glauber calculations with weight $\omega(\mathbf{r}_{\perp}) = \mathbf{r}_{\perp}^{n}$ [33]. A similarly good agreement 174 with the ratios obtained from a Monte Carlo implemen-175 tation [34] of the factorized Kharzeev-Levin-Nardi (KLN) model [35, 36] is not observed. For the 0-5% most cen-177 tral collisions, the extracted values of $\varepsilon_n/\varepsilon_2$ are larger 178 than the values obtained from either eccentricity model. 179 This difference could result from an overestimate of ε_2 in 180 the 0-5% centrality selection, for the initial eccentricity 182 models considered.

The fits shown in Fig. 2 also give values for α and β , which are summarized in Figs. 3(f) and (g); they are 186 essentially independent of centrality. This suggests that,

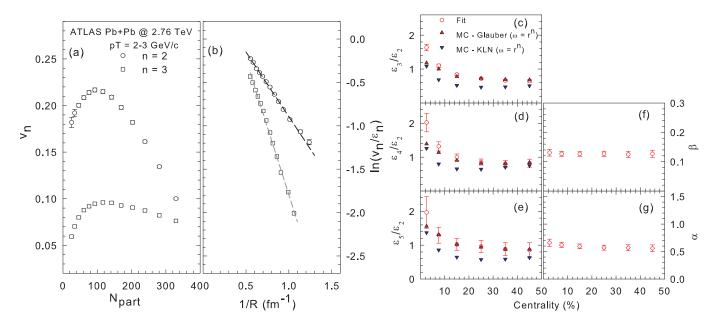


FIG. 3. (a) $v_{2,3}$ vs. N_{part} for $p_T = 1 - 2$ GeV/c: (b) $\ln(v_n/\varepsilon_n)$ vs. $1/\bar{R}$ for the data shown in (a): (c - e) centrality dependence of the $\varepsilon_n/\varepsilon_2$ ratios extracted from fits to $(v_n(p_T)/v_2(p_T))_{n\geq 3}$ with Eq. 6; $\varepsilon_n/\varepsilon_2$ ratios for the MC-Glauber [33, 37] and MC-KLN [34] models are also shown: (f) extracted values of β vs. centrality: (g) extracted values of α vs. centrality (see text).

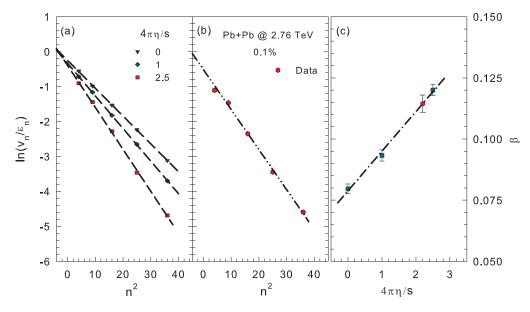


FIG. 4. (a) $\ln(v_n/\varepsilon_n)$ vs. n^2 from viscous hydrodynamical calculations for three values of specific shear viscosity as indicated. (b) $\ln(v_n/\varepsilon_n)$ vs. n^2 for Pb+Pb data. The p_T -integrated v_n results in (a) and (b) are for 0.1% central Pb+Pb collisions at $\sqrt{s_{NN}} = 2.76$ TeV [38]; the curves are linear fits. (c) β vs. $4\pi\eta/s$ extracted from the curves shown in (a) and (b).

187 within errors, the full data set for $v_n(p_T, \text{cent})$ can be un- 195 of constraints for detailed model calculations. 188 derstood in terms of the eccentricity moments coupled to a single (average) value for α and β (respectively). This 190 observation is compatible with recent viscous hydrody-191 namical calculations which have been successful in repro-192 ducing $v_n(p_T, \text{cent})$ measurements with a single $\delta f(\tilde{p}_T)$ ansatz and an average value of η/s [26, 27]. Therefore, 194 these values of α and β should provide an important set

To demonstrate their utility, we have used the results 197 from recent viscous hydrodynamical calculations [38] to 198 calibrate β and make an estimate of η/s . This is illus-199 trated in Fig. 4. The p_T -integrated v_n results from vis-200 cous hydrodynamical calculations for three separate η/s $_{201}$ values, for 0.1% central Pb+Pb collisions are shown in 202 Fig. 4(a). They indicate the expected linear dependence

203 of $\ln(v_n/\epsilon_n)$ on n^2 , as well as the required sensitivity of 256 the slopes of these curves to the magnitude of η/s . The 257 205 calibration curve or β vs. $4\pi\eta/s$, obtained from linear 258 206 fits to the curves in Fig. 4(a), is shown in Fig. 4(c). The 259 p_T -integrated v_n data [38] shown in Fig. 4(b), also validates the expected linear dependence of $\ln(v_n/\epsilon_n)$ on n^2 209 for the same ε_n values employed in Fig. 4(a). We use $_{\rm 210}$ the slope of this curve in concert with the calibration $_{\rm 264}$ 211 in Fig. 4(c) to obtain the estimate $\langle 4\pi\eta/s \rangle \sim 2.2 \pm 0.2$, 265 [14] U. 212 which is in reasonable agreement with recent $\langle \eta/s \rangle$ esti-213 mates [26, 27, 32, 39, 40]. Here, it is noteworthy that our 214 calibration procedure leads to a $\langle \eta/s \rangle$ value which is in-215 sensitive to the initial geometry model employed. Further 216 calculations are undoubtedly required to reduce model 217 driven calibration uncertainties. However, our analysis 218 clearly demonstrates the value of the relative magnitudes 273 [18] of v_n as an important constraint.

In summary, we have presented a detailed phenomeno-221 logical study of viscous damping of the flow harmonics 277 222 v_n and their ratios $(v_n/(v_2))_{n>3}$, for Pb+Pb collisions at 278 $\sqrt{s_{NN}} = 2.76$ TeV. Within a parametrized viscous hydro- $_{224}$ dynamical framework, this damping can be understood 280 225 to be a consequence of the acoustic nature of anisotropic 226 flow. That is, the observed viscous damping reflects the $_{\rm 227}$ detailed scaling properties inferred from the dispersion $_{\rm 284}$ 228 relation for sound propagation in the plasma produced 285 229 in these collisions. These patterns give a unique signature for anisotropic expansion modulated by viscosity, 231 and provide straightforward constraints for the relaxation 232 time, a distinction between two of the leading models for 233 initial eccentricity, as well as an extracted $\langle \eta/s \rangle$ value which is essentially independent of the initial eccentricity. Such constraints could be crucial for a more precise determination of the specific shear viscosity η/s .

Acknowledgments This research is supported by the US DOE under contract DE-FG02-87ER40331.A008.

E-mail: Roy.Lacey@Stonybrook.edu

239

240

244

247

248

249

250

251

252

253

- J.-Y. Ollitrault, Phys. Rev. **D46**, 229 (1992).
- [2] A. Adare etal.(PHENIX), 241 Phys. Rev. Lett. 105, 062301 (2010), 242 arXiv:1003.5586 [nucl-ex]. 243
 - R. A. Lacey, Nucl. Phys. A698, 559 (2002).
- [4] Aamodt al.(ALICE Collabora-Κ. 245 tion). Phys.Rev.Lett. 107, 032301 (2011), 246 arXiv:1105.3865 [nucl-ex].
 - Chatrchyan (CMS Collabo-[5] S. ration), Eur.Phys.J. C72, 2012 (2012), arXiv:1201.3158 [nucl-ex].
 - (ATLAS G. Aad Collaboration), Phys.Rev. C86, 014907 (2012), arXiv:1203.3087 [hep-ex].
 - U. Heinz and P. Kolb, Nucl. Phys. A702, 269 (2002).
 - [8] D. Teaney, Phys. Rev. C68, 034913 (2003).

- [9] P. Huovinen, P. F. Kolb, U. W. Heinz, P. V. Ruuskanen, and S. A. Voloshin, Phys. Lett. **B503**, 58 (2001).
- Hirano and Κ. Phys. Rev. **C66**, 054905 (2002), arXiv:nucl-th/0205043.
- [11] P. Romatschke, Romatschke and U. Phys. Rev. Lett. **99**, 172301 (2007).
- H. Song and U. W. Heinz, J. Phys. G36, 064033 (2009).
- B. Schenke, S. Jeon, and C. Gale, (2010).arXiv:1009.3244 [hep-ph].
- W. S. M. Η. Wong, Heinz and Phys. Rev. C66, 014907 (2002).
- ²⁶⁷ [15] R. A. Lacey and A. Taranenko, PoS **CFRNC2006**, 021
 - [16] H.-J. Drescher, A. Dumitru, C. Gombeaud, and J.-Y. Ollitrault, Phys. Rev. C76, 024905 (2007).
- 271 [17] and Xu. C.Greiner, Η. Stocker, Z. 272 Phys. Rev. Lett. 101, 082302 (2008).
 - V. Greco, M. Colonna, M. Di Toro, and G. Ferini, (2008), arXiv:0811.3170 [hep-ph].
 - R. A. Lacey et al., Phys. Rev. Lett. 98, 092301 (2007).
- A. Adare et al., Phys. Rev. Lett. 98, 172301 (2007). 276
 - M. Luzum and Ρ. Romatschke, Phys. Rev. C78, 034915 (2008).
 - R. A. Lacey, A. Taranenko, and R. Wei, (2009),arXiv:0905.4368 [nucl-ex].
 - K. Dusling, G. D. Moore, and D. Teaney, (2009).arXiv:0909.0754 [nucl-th].
 - H. Niemi, G. Denicol, H. Holopainen, and P. Huovinen, (2012), arXiv:1212.1008 [nucl-th].
 - P. Kovtun, D. T. Son, and A. O. Starinets, Phys. Rev. Lett. **94**, 111601 (2005), hep-th/0405231.
 - [26] B. Schenke, S. Jeon, and Phys.Rev. C85, 024901 (2012), C. Gale, arXiv:1109.6289 [hep-ph].
 - C. Gale, S. Jeon, B. Schenke, P. Tribedy, and R. Venugopalan, (2012), arXiv:1210.5144 [hep-ph].
- G. Gardim, F. Grassi, M. Luzum, 292 [28] F. Phys.Rev.Lett. 109, 202302 (2012), Υ. Ollitrault, arXiv:1203.2882 [nucl-th].
 - [29] J.-Y. Ollitrault, (2012),Μ. Luzum and arXiv:1210.6010 [nucl-th].
 - J.Phys. **G38**, 124012 (2011), [30] J. Jia, arXiv:1107.1468 [nucl-ex].
 - Staig and Ε. (2010),Ρ. Shuryak, |31|arXiv:1008.3139 [nucl-th].
- R. A. Lacey, A. Taranenko, N. Ajitanand, and J. Alexan-301 der, (2011), arXiv:1105.3782 [nucl-ex].
 - R. A. Lacey, R. Wei, N. N. Ajitanand, and A. Taranenko, (2010), arXiv:1009.5230 [nucl-ex].
 - [34] H.-J. Drescher Y. Nara, and Phys. Rev. C76, 041903 (2007).
 - [35] D. Kharzeev and M. Nardi, Phys.Lett. **B507**, 121 (2001), arXiv:nucl-th/0012025 [nucl-th].
- 310 [36] Lappi and Venugopalan, Phys. Rev. C74, 054905 (2006).
- M. L. Miller, K. Reygers, S. J. Sanders, and P. Steinberg. 312 Ann. Rev. Nucl. Part. Sci. 57, 205 (2007).
- See Fig. 14 in CMS PAS HIN-12-011. 314

296

297

298

299

300

302

303

304

305

306

307

308

309

311

317

- [39]В. Schenke, S. Jeon, C. Gale. 315 and Phys.Lett. **B702**, 59 (2011), arXiv:1102.0575 [hep-ph]. 316
 - C. Shen, and U. Phys.Lett. **B707**, 151 (2012), arXiv:1110.3033 [nucl-th].