Photochemistry in Terrestrial Exoplanet Atmospheres II: H_2S and SO_2 Photochemistry in Anoxic Atmospheres

Renyu Hu¹, Sara Seager^{1,2}, William Bains^{1,3}

¹Department of Earth, Atmospheric and Planetary Sciences, Massachusetts Institute of Technology, Cambridge, MA 02139

²Department of Physics, Massachusetts Institute of Technology, Cambridge, MA 02139

³Rufus Scientific, Melbourn, Royston, Herts, United Kingdom

hury@mit.edu

ABSTRACT

Sulfur gases are common components in the volcanic and biological emission on Earth, and are expected to be important input gases for atmospheres on terrestrial exoplanets. We study the atmospheric composition and the spectra of terrestrial exoplanets with sulfur compounds (i.e., H₂S and SO₂) emitted from their surfaces. We use a comprehensive one-dimensional photochemistry model and radiative transfer model to investigate the sulfur chemistry in atmospheres ranging from reducing to oxidizing. The most important finding is that both $\mathrm{H_2S}$ and $\mathrm{SO_2}$ are chemically short-lived in virtually all types of atmospheres on terrestrial exoplanets, based on models of H₂, N₂, and CO₂ atmospheres. This implies that direct detection of surface sulfur emission is unlikely, as their surface emission rates need to be extremely high (> 1000 times Earth's volcanic sulfur emission) for these gases to build up to a detectable level. We also find that sulfur compounds emitted from the surface lead to photochemical formation of elemental sulfur and sulfuric acid in the atmosphere, which would condense to form aerosols if saturated. For terrestrial exoplanets in the habitable zone of Sunlike stars or M stars, Earth-like sulfur emission rates result in optically thick haze composed of elemental sulfur in reducing H₂-dominated atmospheres for a wide range of particle diameters (0.1 - 1 μ m), which is assumed as a free parameter in our simulations. In oxidized atmospheres composed of N₂ and CO₂, optically thick haze, composed of elemental sulfur aerosols (S_8) or sulfuric acid aerosols (H₂SO₄), will form if the surface sulfur emission is 2 orders of magnitude more than the volcanic sulfur emission of Earth. Although direct detection of H₂S and SO₂ by their spectral features is unlikely, their emission might be inferred by observing aerosol-related features in reflected light with future generation space telescopes.

Subject headings: radiative transfer — atmospheric effects — planetary systems — techniques: spectroscopic — astrobiology

1. Introduction

A large number of super Earths have been detected by radial velocity surveys and transit surveys. Super Earths are exoplanets with masses no more than 10 times the mass of Earth. The atmospheres of super Earths are important because characterization of super Earth atmospheres is a substantial step towards eventually characterizing truly Earth-like exoplanets. Attempts to observe super Earth atmospheres are growing (e.g., Batahla et al. 2011 for Kepler 10 b; Demory et al. 2012 and Ehrenreich et al. 2012 for 55 Cnc e), and one super Earth/mini Neptune GJ 1214b is being observed in as much detail as possible (e.g., Bean et al. 2010; Croll et al. 2011; Désert et al. 2011; Berta et al. 2012; De Mooij et al. 2012). In particular, the transmission spectra of GJ 1214b is nearly flat from 0.6 to 5 μ m, which has ruled out a planet with an H₂-dominated cloud-free atmosphere. The observational push to super Earth characterization has the potential to provide a handful of super Earth atmospheres to study in the coming years. In the more distant future, the community still holds hope that a direct-imaging space-based mission under the Terrestrial Planet Finder concept will come to existence, with planets and their atmospheres observed in reflected light.

The concentration of trace gases in super Earth atmospheres is controlled by the component gas emission from the surface and subsequent sinks in the atmosphere (chemical reactions initiated by UV photolysis). Even with a trace amount, some gases may leave significant footprints in the planet's spectra, for instance H_2O , CO_2 , and O_3 in Earth's atmosphere. In contrast to giant exoplanets where the atmospheric composition is mainly controlled by the elemental abundance, the steady-state composition of super Earth atmospheres is mainly controlled by photochemical processes. We have developed a comprehensive photochemistry model that computes chemical compositions of any terrestrial exoplanet atmospheres, ranging from reducing to oxidizing, with all key non-equilibrium processes taken into consideration, including photolysis, chemical kinetics, vertical diffusion of molecules, atmospheric escape, dry and wet deposition, and condensation and sedimentation of concern condensable species (Hu et al. 2012; referred to as Paper I hereafter). The effects of surface gas emission on different super Earth atmospheres can be investigated with the photochemistry model.

Sulfur gases emitted from the surface and their photochemical products significantly shape the spectra of rocky bodies in the Solar System. The most striking feature of Venus'

atmosphere is a high planetary albedo due to thick H₂SO₄ clouds. Photochemistry models of the Venusian atmosphere have been developed and the formation of H₂SO₄ in the dry CO₂-dominated atmosphere have been simulated (e.g., Yung & DeMore 1982; Zhang et al. 2012; Krasnopolsky 2012). The latest photochemistry model of Venus' atmosphere has assumed a constant mixing ratio 1 of SO $_2$ (i.e., ~ 10 ppm) at the altitude of 47 km (implying significant source of SO_2 from below) and predicted the formation of H_2SO_4 at the altitudes around 66 km (Zhang et al. 2012; Krasnopolsky 2012). Io, the innermost moon of Jupiter, is believed to have very intensive and variable volcanic activity with SO₂ emission, and the Io's atmosphere is dominated by photolysis of SO₂ and subsequent formation and polymerization of elemental sulfur (e.g., Moses et al. 2002). On early Earth, the sulfur chemistry may have been very different from now, featuring the formation of sulfur aerosols as well as sulfate aerosols as the atmosphere was anoxic (Kasting et al. 1989; Pavlov & Kasting 2002; Kasting & Catling 2003; Zahnle et al. 2006). The formation of insoluble sulfur aerosols is believed to be critical for the record of mass independent fractionation that timed the rise of oxygen in Earth's atmosphere (e.g., Farquhar et al. 2000; Pavlov & Kasting 2002; Zahnle et al. 2006). In addition, organosulfur compounds, such as dimethyl sulfide (DMS) and methanethiol (CH₃SH), have also been suggested to be biosignatures of the early Earth (Pilcher 2003). The greenhouse effect of SO₂ has been suggested to have contributed to the warming of early Mars (e.g., Halevy et al. 2007), a proposition that has been challenged by photochemistry studies that predict sulfur and sulfate aerosol formation as a result of SO₂ emission on early Mars and the anti-greenhouse effect of these aerosols (Tian et al. 2010).

Terrestrial exoplanets could have a wide range of sulfur gas emission. Sulfur gases are common volcanic gases on Earth, and in some scenarios may be more prevalent on exoplanets. Sulfur is a major building block for rocky planets and the abundance of sulfur is about one sixteenth that of carbon in the Solar System (Lodders 2003). On present-day Earth, sulfur compounds, mainly in the form of H_2S and SO_2 , are dominant volcanic gases in additional to hydrogen, oxygen and carbon emissions. In the Earth's magma, the dissolved sulfur has a weight percentage ranging from 10^{-4} to 10^{-2} (e.g., Wallace & Edmonds 2011) and degassing of sulfur compounds as the magma decompresses when rising to the surface provides a global volcanic sulfur flux of about 3×10^9 S cm⁻² s⁻¹ (Seinfeld & Pandis 2006). 90% of current Earth's sulfur emission is in the form of SO_2 , whereas the H_2S/SO_2 ratios for individual volcanoes vary widely between 0.01 and 1 (see Holland 2002 and references therein). An intriguing fact is that the amounts of sulfur compounds in Earth's atmosphere is extremely low despite the substantial emission rates, due to very short chemical timescales. On Earth,

¹Mixing ratio is defined as the ratio of the amount of a gas in a given volume to the total amount of all gaseous constituents in that volume.

the lifetime of H_2S and SO_2 in the troposphere is only 2 days, which makes the mixing ratio of these gases in the atmosphere very small (Seinfeld & Pandis 2006). In Earth's troposphere, the main sink of H_2S is the reaction with the hydroxyl radical OH (Lelieveld et al. 1997), and the main sink of SO_2 is the removal by dry and wet deposition.

Another reason that H_2S and SO_2 photochemistry is interesting is that Earth-based biological processes involve sulfur compounds. There are multiple ways that life can produce H_2S , including the reduction of sulfate (e.g., Watts 2000) and the disproportionation of sulfur compounds of intermediate oxidation states (e.g., Finster 2008). In general, 10 to 50 percent of the global H_2S emission on Earth is as a metabolic byproduct, whereas over 70% percent of natural SO_2 emission is volcanic, although on modern Earth 90% of atmospheric SO_2 is anthropogenic (Seinfeld & Pandis 2006). Understanding the atmospheric response to H_2S and SO_2 emission will allow us to examine whether or not H_2S is a potential biosignature gas on a terrestrial exoplanet.

Previous investigation of sulfur photochemistry in the context of super Earth characterization has been very limited. Sulfur compounds are generally not considered in most models of terrestrial exoplanet atmospheres. Des Marais et al. (2002) describe the spectral features of certain molecules such as H₂O, N₂O, O₃ and CH₄ in terrestrial exoplanets. Miller-Ricci et al. (2009) present spectra of super Earths under equilibrium chemistry with photochemistry estimates and without considering sulfur compounds. Zahnle et al. (2009) investigate sulfur photochemistry in hot Jupiters and suggest that HS and S₂ can be generated photochemically from H₂S. Kaltenegger & Sasselov (2010) study the effect of H₂S and SO₂ on the terrestrial planetary spectra and suggest that 1-10 ppm SO₂ has potentially detectable spectral features that could indicate active volcanism. Kaltenegger & Sasselov (2010), however, do not link the surface emission of sulfur gases to the mixing ratio of sulfur species via photochemistry involving sulfur compounds, or consider formation of aerosols. Domagal-Goldman et al. (2011) study the chemistry of organic sulfur compounds that are strongly linked to biology (e.g., CH₃SH) in anoxic N₂ atmospheres and suggest that the most detectable feature of organic sulfur gases is their indirect photochemical product, ethane. Moreover, the fate of surface emission of sulfur compounds, e.g., H₂S and SO₂, is yet to be explored for H₂dominated atmospheres. H₂-dominated atmospheres, like N₂ or CO₂ atmospheres with water vapor, could also maintain a habitable temperature at the surface through collision-induced absorption (Pierrehumbert & Gaidos 2011; Wordsworth 2012).

In all, it is still largely unknown whether or not H_2S and SO_2 spectral features can be observed in the future in the atmosphere of an exoplanet and whether or not the emission rate of sulfur compounds on a terrestrial exoplanet can be inferred. In this paper we investigate the atmospheric chemistry resulting from H_2S and SO_2 surface emission in atmospheres

having very different oxidation states ranging from reducing to oxidizing. Here, "emission" means the mass flux from the planetary surface to the atmosphere that may include volcanic sources and biogenic sources. We focus on terrestrial exoplanet atmospheres that include super Earths, since those planets hold the most interest on the path to finding and characterizing planets that might harbor life. In § 2 we briefly describe our photochemistry model and radiative transfer model, with a focus of treatments of sulfur chemistry and aerosols. In § 3 we describe the key chemistry pathways involving H_2S and SO_2 in both reducing and oxidizing atmospheres. In § 4 we present the main results on sulfur photochemistry in terrestrial exoplanet atmospheres and the spectral features of H_2S , SO_2 , and photochemical aerosols. In § 5 we discuss on whether or not H_2S can be a biosignature gas on a planet with atmospheric conditions different from Earth's. We present our conclusions in § 6.

2. Model

2.1. Photochemistry Model

We have developed a comprehensive photochemistry model to investigate atmospheres of terrestrial exoplanets, and validated the model by simulating the atmospheric compositions of current Earth and Mars (see Paper I). We now describe briefly the main features of the photochemistry model and the specifics for this work.

The purpose of the photochemistry model is to compute the steady-state chemical composition of an exoplanetary atmosphere. The system is described by a set of time-dependent continuity equations, one equation for species at each altitude. Each equation describes: chemical production; chemical loss; eddy diffusion and molecular diffusion (contributing to production or loss); sedimentation (for aerosols only); emission and dry deposition at the lower boundary; and diffusion-limited atmospheric escape for light species at the upper boundary. Starting from an arbitrary initial state, the system is numerically evolved to the steady state in which the number densities no longer change. Because the removal timescales of different species are very different, the implicit inverse Euler method is employed for the numerical time stepping. The generic model computes chemical and photochemical reactions among 111 molecules and aerosols made of O, H, N, C, S elements, and formation of sulfur (S₈) and sulfate (H₂SO₄) aerosols. The numerical code is designed to have the capacity of treating both reducing and oxidizing atmospheres. For the chemical and photochemical reactions, we use the reaction rates data from both the NIST database (http://kinetics.nist.gov) and the JPL publication (Sander et al. 2011). We have also adopted relevant reaction rates from Kasting (1990), Yung & DeMore (1999), and Moses et al. (2002). Sulfur polymerization reaction rates still lack consistent experimental measurements, and we adopt the reaction rates proposed by Kasting (1990) and those proposed by Moses et al. (2002). Both sets of sulfur polymerization reaction rates are speculative and they are widely discrepant, the effect of which will be discussed later in section 3.1. Ultraviolet and visible radiation in the atmosphere is computed by the δ -Eddington 2-stream method, with molecular absorption, Rayleigh scattering and aerosol Mie scattering contributing to the opacity. For the stellar input spectrum we used the Air Mass Zero (AM0) reference spectrum produced by the American Society for Testing and Materials² for Sun-like stars, and used the simulated non-active M star spectrum from Allard et al. (1997) for quiet M stars.

In this paper we use the photochemistry model to study the sulfur chemistry in atmospheres ranging from reducing to oxidizing on terrestrial exoplanets. We use H_2 dominated atmospheres as the representative cases for reducing atmospheres, and we use N_2 , and CO_2 dominated atmospheres as the representative cases for oxidized atmospheres that could be both reducing and oxidizing. With the photochemistry model, we simulated the chemical composition of H_2 , N_2 , and CO_2 -dominated atmospheres, with sulfur compounds emitted from the surface at various rates. Parameters of the atmospheric models are tabulated in Table 1 and details of water, carbon, and oxygen chemistry have been described in Paper I. We will focus on the sulfur chemistry and photochemistry in terrestrial exoplanet atmospheres in this paper.

We consider in our atmospheric chemistry models the O, H, and S bearing species and a subset of C bearing species. The gaseous molecules considered in this paper are H, H₂, O, O(¹D), O₂, O₃, OH, HO₂, H₂O, H₂O₂, CO₂, CO, CH₂O, CHO, C, CH, CH₂, ¹CH₂, CH₃, CH_4 , CH_3O , CH_4O , CHO_2 , CH_2O_2 , CH_3O_2 , CH_4O_2 , C_2 , C_2H , C_2H_2 , C_2H_3 , C_2H_4 , C_2H_5 , C_2H_6 , C_2HO , C_2H_2O , C_2H_3O , C_2H_4O , C_2H_5O , S, S_2 , S_3 , S_4 , SO, SO_2 , 1SO_2 , 3SO_2 , SO_3 , $\rm H_2S,~HS,~HSO_1,~HSO_2,~HSO_3,~H_2SO_4,~and~S_8,~and~the~aerosols~considered~are~S_8~aerosols$ and H₂SO₄ aerosols. This set of species is comprised of common H, O, and C bearing species and photochemical products of H₂S and SO₂ emission. We assume a constant H₂O relative humidity at the surface of 60% to mimic the supply of water vapor from a liquid water ocean. To reduce the stiffness of the system and improve the numerical stability, "fast" species with relatively short chemical loss timescales are computed directly from the photochemistry equilibrium. We consider in this work O(¹D), ¹CH₂, C₂H, ¹SO₂, and ³SO₂ as fast varying species. As such, the photochemistry model rigorously finds steady-state composition of the atmosphere starting with initial compositions without any sulfur compounds. Once the model converged to the steady state, we checked explicitly the mass conservation of O, H, C, N, S atoms and verified the choice of fast species to have been appropriate. We have

²http://rredc.nrel.gov/solar/spectra/am0/

Table 1: Basic parameters for the atmosphere models in this paper. The scenarios are H_2 , N_2 , CO_2 dominated atmospheres on an Earth-sized atmosphere in the habitable zone of a Sun-like star. The planet has Earth-like volcanic emissions for hydrogen, oxygen, and carbon species, and various H_2S and SO_2 emissions. Note that we do not consider any biotic contribution to the dry deposition velocities, and the volcanic carbon emission is not proportionally increased with sulfur emission.

Parameters	Reducing	Oxidized	Oxidized		
Main component	90%H ₂ , 10%N ₂	N ₂	90%CO ₂ , 10%N ₂		
Mean molecular mass	4.6	28	42.4		
Planetary parameters					
Stellar type	G2V	G2V	G2V		
Semi-major axis	1.6 AU	1.0 AU	1.3 AU		
Mass	M_{\oplus}	M_{\oplus}	M_{\oplus}		
Radis	R_{\oplus}	R_{\oplus}	R_{\oplus}		
Temperature profile					
Surface temperature	288 K	288 K	288 K		
Surface pressure	10^5 Pa	10^5 Pa	10^5 Pa		
Tropopause altitude	120 km	13.4 km	8.7 km		
Temperature above tropopause	160 K	200 K	175 K		
Maximum altitude	$440~\mathrm{km}$	86 km	51 km		
Eddy diffusion coefficient					
In the convective layer	$6.3 \times 10^5 \text{ cm}^2 \text{ s}^{-1}$	$1.0 \times 10^5 \text{ cm}^2 \text{ s}^{-1}$	$6.8 \times 10^4 \text{ cm}^2 \text{ s}^{-1}$		
Minimum	$2.5 \times 10^4 \text{ cm}^2 \text{ s}^{-1}$	$3.9 \times 10^3 \text{ cm}^2 \text{ s}^{-1}$	$2.7 \times 10^3 \text{ cm}^2 \text{ s}^{-1}$		
Altitude for the minimum	107 km	17.0 km	11.6 km		
Near the top of atmosphere	$7.1 \times 10^5 \text{ cm}^2 \text{ s}^{-1}$	$1.1 \times 10^5 \text{ cm}^2 \text{ s}^{-1}$	$7.6 \times 10^4 \text{ cm}^2 \text{ s}^{-1}$		
Water and rainout					
Liquid water ocean	Yes	Yes	Yes		
Water vapor boundary condition	$f(H_2O) = 0.01$	$f(H_2O) = 0.01$	$f(H_2O) = 0.01$		
Rainout rate ^a	Earth-like	Earth-like	Earth-like		
Gas emission ^b					
CO ₂	$3 \times 10^{11} \text{ cm}^{-2} \text{ s}^{-1}$		N/A		
H ₂	N/A	$3 \times 10^{10} \text{ cm}^{-2} \text{ s}^{-1}$	$3 \times 10^{10} \text{ cm}^{-2} \text{ s}^{-1}$		
\widetilde{CH}_4	$3 \times 10^{8} \text{ cm}^{-2} \text{ s}^{-1}$	$3 \times 10^8 \text{ cm}^{-2}$	$3 \times 10^8 \text{ cm}^{-2}$		
$SO_2^{\frac{1}{2}}$	Vary	Vary	Vary		
$H_2\tilde{S}$	Vary	Vary	Vary		
Dry deposition velocity ^c					
H_2	0				
\widetilde{CH}_4	0				
C_2H_6	1.0×10^{-5} (Assumed)				
CO	$1.0 \times 10^{-8} \text{ cm s}^{-1} \text{ (Kharecha et al. 2005)}$				
CH ₂ O	0.1 cm s ⁻¹ (Wagner et al. 2002)				
CO_2^2	$1.0 \times 10^{-4} \text{ cm s}^{-1} \text{ (Archer 2010)}$				
O_2	0				
O_3^2	0.4 cm s ⁻¹ (Hauglustaine et al. 1994)				
H ₂ O ₂	0.5 cm s ⁻¹ (Hauglustaine et al. 1994)				
H ₂ S ²	0.015 cm s ⁻¹ (Sehmel 1980)				
SO ₂	1.0 cm s ⁻¹ (Sehmel 1980)				
$S_8(A)$	$0.2 \text{ cm s}^{-1} \text{ (Sehmel 1980)}$				
$H_2SO_4(A)$	$0.2 \text{ cm s}^{-1} \text{ (Sehmel 1980)}$				
2~ - 4 (**)					

^aRainout rates for H₂, CO, CH₄, C₂H₆, and O₂ are generally assumed to be zero to simulate an ocean surface saturated with these gases on an abiotic exoplanet.

 $[^]b$ The volcanic gas emission rates from the planetary surface are assigned for each model scenario. H_2O emission is not explicitly considered because the surface has a large water reservoir, i.e., an ocean.

^cWe here list the dry deposition velocities (with references) for emitted gases and their major photochemical byproducts, and dry deposition velocities that are important for the mass and redox balance of the atmosphere. Dry deposition velocities are assumed to be identical for the three scenarios. C_2H_6 dry deposition velocity is assumed to take into account the loss of carbon due to organic haze formation and deposition. The CO_2 dry deposition velocity is assumed such that the steady-state mixing ratio of CO_2 in H_2 and N_2 atmospheres is in the order of 100 ppm.

required all models to balance mass flux within 10^{-3} for convergence, and typically our models balance mass flux to 10^{-6} . We have also explicitly checked the redox (i.e., hydrogen budget) balance (see our definition of the redox number, flux, and balance in Paper I), and required the models to balance redox flux to 10^{-3} .

One of the most significant controlling factors that determine the steady-state composition of atmospheres on terrestrial exoplanets is the dry deposition velocities of emitted gases and their major photochemical byproducts. Of particular importance in this paper is the dry deposition velocities of H_2S and SO_2 , which could vary by orders of magnitude (see Table 1 for the fiducial values of key dry deposition velocities). The dry deposition velocities depend on the properties of the lower atmosphere and the surface. For example, in a model of the early cold Martian atmosphere, the deposition velocities are assumed to be reduced by an artificial factors of up to 1000 compared with those in warm current Earth (e.g., Tian et al. 2010), in order to account for less efficient deposition at a lower temperature. For another example, in modeling the early Martian atmosphere, because the putative Mars ocean is believed to be saturated with dissolved SO_2 and other sulfur species, SO_2 deposition is assumed to be balanced by the an equivalent return flux from the ocean (e.g. Halevy et al. 2007; Tian et al. 2010) and then V_{DEP} of SO_2 is assumed to be zero. In this paper, we explore the effect of varying the dry deposition velocities of H_2S and SO_2 , which can be scaled down by a factor of 100 if the surface is saturated with sulfide or sulfite.

Another important factor that strongly influences the atmospheric sulfur chemistry is the formation and sedimentation of aerosols. Photochemically produced $\mathrm{H_2SO_4}$ and $\mathrm{S_8}$ may condense to form aerosols if their concentrations exceed their vapor saturation concentrations. The parameterization of condensation and sedimentation of aerosols in our photochemistry model is described in detail in Paper I. Saturation vapor pressure of H₂SO₄ is taken as recommended by Seinfeld & Pandis (2006) for atmospheric modeling, with a validity temperature range of 150 - 360 K. S_8 is the stable form of elemental sulfur because the S_8 molecule has a crown-shape ring structure that puts least strain on the S-S bond among sulfur allotropes and the crown structure allows for considerable cross-ring interaction between nonbonded atoms (Meyer 1976). The saturation pressure of S_8 is then taken as the total sulfur saturation pressure against liquid sulfur at T > 392 K and solid (monoclinic) sulfur at T < 392 K tabulated by Lyons (2008). We consider the average aerosol particle diameter, a key parameter that determines the aerosols' dynamical and optical properties, to be a free parameter. On Earth, the ambient aerosol size distribution is dominated by several modes corresponding to different sources. The "condensation submode", formed from vapor condensation and coagulation, has an average diameter of $\sim 0.4 \ \mu m$ (Seinfeld & Pandis, 2006). On Venus, the Mode 1 particles with an an average diameter of $\sim 1.0 \ \mu m$ dominate the upper cloud (e.g., Carlson et al. 1993). On Titan, the photochemical aerosols in the stratosphere have mean diameters in the range of 0.1 - 1 μ m (Rages et al. 1983). We treat the particle diameter a free parameter, and explore the effects of varying the particle diameter from 0.1 to 10 μ m. The dry deposition velocity of aerosols is assumed to be 0.2 cm s⁻¹, a sensible deposition velocity of particles having diameters between 0.1 and 1 μ m (Sehmel 1980; Seinfeld & Pandis 2006).

Before leaving this section we provide the physical rationale of specifying temperaturepressure profiles and eddy diffusion coefficients for our atmospheric photochemistry models.

We modeled the atmospheric composition from the 1-bar pressure level up to the altitudes of about 10 scale heights. We chose appropriate vertical resolution for each scenario so that there are 4 layers per scale height. We adopted a temperature profile for our atmosphere models, without considering feedback on temperature of the atmospheric composition. The surface temperature is assumed to be 288 K. The semi-major axis of a terrestrial exoplanet around a Sun-like star implied by this surface temperature is 1.6 AU, 1.0 AU, and 1.3 AU, for H₂, N₂, and CO₂ dominated atmosphere, estimated based on a similar procedure as Kasting et al. (1993). The temperature profiles are then assume to follow appropriate dry adiabatic lapse rate (i.e., the convective layer) until 160 K (H₂ atmosphere), 200 K (N₂ atmosphere), and 175K (CO₂ atmosphere) and to be constant above (i.e., the radiative layer). The adopted temperature profiles are consistent with significant greenhouse effects in the convective layer and no additional heating above the convective layer for habitable exoplanets. We did not consider the climate feedback of SO₂ or sulfur aerosols in the atmosphere, which could be important to determine the surface temperature (e.g. Halevy et al. 2007; Tian et al. 2010). While not ideal, these temperature profiles yield the same results discussed in the below as temperature profiles varied by several tens of K. The precise temperature-pressure structure of the atmosphere is less important than photochemistry for the investigation of sulfur chemistry because the most important photolysis and chemical reactions are not significantly affected by minor deviations in the temperature profile. We found that variation of temperature profiles by a few tens of K has minor impact on the atmospheric composition.

Vertical transport of gases in the atmosphere is parameterized by eddy diffusion, and the coefficients are assumed to be those of Earth's atmosphere scaled by the atmospheric scale height to account for H_2 , N_2 , and CO_2 being the dominant species. The current Earth's eddy diffusion coefficient profile has been derived from mixing ratio profiles of several long-lived gases (Massie & Hunten 1981; also shown in Figure 1 of Paper I). We use the empirical eddy diffusion coefficient profile for current Earth as a template, and scale the coefficient inversely with the mean molecular mass for H_2 , N_2 , and CO_2 dominated atmospheres. The justification for such scaling is that the eddy diffusion coefficient is proportional to the mixing length which is in turn a portion of the atmospheric scale height (e.g., Smith 1998).

The pressure surface to pressure surface projection also ensures that the eddy diffusion coefficient profile features a eddy diffusion minimum near the tropopause for atmospheres with different mean molecular masses. Our approach to parameterize vertical transport is of course an approximation. An accurate representation of vertical transport would likely involve circulation on the global scale (e.g., Holton 1986). We explore the effect of eddy diffusion coefficients ranging one or two orders of magnitude from the nominal value in a sensitivity study (see section 4.1).

2.2. Radiative Transfer Model

We compute synthetic spectra of the modeled exoplanet's atmospheric transmission, reflection and thermal emission with a line-by-line radiative transfer code (Seager & Sasselov, 2000; Seager et al. 2000; Miller-Ricci et al. 2009; Madhusudhan & Seager 2009). Opacities are based on molecular absorption with cross sections computed based from the HITRAN 2008 database (Rothman et al. 2009), molecular collision-induced absorption when necessary (e.g., Borysow 2002), Rayleigh scattering, and aerosol extinction are computed based on the Mie theory (e.g., Van de Hulst 1981). The transmission is computed for each wavelength by integrating the optical depth along the limb path, as outlined in Seager & Sasselov (2000). The reflected stellar light and the planetary thermal emission are computed by the δ -Eddington 2-stream method (Toon et al. 1989). We used the refractive index of S_8 aerosols from Tian et al. (2010) for the UV and visible wavelengths and from Sasson et al. (1985) for infrared (IR) wavelengths. We used the refractive index of H_2SO_4 aerosols (assumed to be the same as 75% sulfuric acid solution) from Palmer & William (1975) for UV to IR wavelengths, and Jones (1976) for far IR wavelengths.

The particle size distribution of aerosols controls their optical properties. We adopt the lognormal distribution as

$$\frac{dN}{dD} = \frac{N_t}{\sqrt{2\pi}D\ln\sigma} \exp\left[-\frac{(\ln D - \ln D_0)^2}{2\ln^2\sigma}\right],\tag{1}$$

where dN is the number of particles per volume in the diameter bin dD, N_t is the total number density of particles, D_0 is the median diameter of the particles, and σ is the particle size dispersion (defined as the ratio of the diameter below which 84.1% of the particles lie to the median diameter). The lognormal distribution is a reasonable assumption because it provides a good fit to the particle size distribution measured in Earth's atmosphere (e.g., Seinfeld & Pandis 2006), and a sensible particle size dispersion parameter for photochemically produced aerosols is in the range of $1.5 \sim 2.0$ (Seinfeld & Pandis 2006). What is important for the radiative transfer model and the photochemistry model is the surface area mean

diameter D_S and the volume mean diameter D_V , respectively. The mean diameters are related to the median diameter as

$$D_S = D_0 \exp(\ln^2 \sigma), \tag{2}$$

$$D_V = D_0 \exp\left(\frac{3}{2}\ln^2\sigma\right). \tag{3}$$

We use the surface area mean diameter D_S (referred to as "mean diameter" in the following) as the free parameter for specifying a particle size distribution, as it is relevant to the radiative properties of the particle population. The volume mean diameter D_V is useful in the conversion from mass concentration of the condensed phase (computed in the photochemistry model) to the number of aerosol particles for radiative transfer computation. The extinction cross sections of H_2SO_4 and S_8 molecules in aerosols for various mean particular diameters are shown in Figure 1.

Elemental sulfur aerosols and sulfuric acid aerosols have different optical properties at the visible and infrared (IR) wavelengths. In the visible, S_8 aerosols have a larger cross section than H_2SO_4 aerosols (Figure 1). For wavelengths less than 400 nm S_8 aerosols are both reflective and absorptive. In the infrared, the cross section of S_8 aerosols drops significantly with increasing wavelength unless the mean diameter is in the order of 10 μ m. In contrast, H_2SO_4 aerosols have an enhancement of absorption at the MIR wavelengths (5-10 μ m) for all particle sizes (Figure 1).

3. Sulfur Chemistry in Reducing and Oxidizing Atmospheres

We now briefly describe the most important processes of sulfur chemistry that occur in reducing and oxidizing atmospheres on rocky exoplanets. The primary sulfur emission from the planetary surface would be SO_2 and H_2S ; they are either deposited back to the surface via dry or wet deposition, or converted into other forms of sulfur compounds in the atmosphere by photochemical reactions. One of the main purposes of this paper is to study the fate of sulfur gases emitted from the surface and their possible photochemical byproducts in the atmosphere.

The fate of sulfur gases emitted from the surface is mainly controlled by the redox power of the atmosphere - the ability to reduce or oxidize a gas in the atmosphere. The redox power, in turn, is controlled by both the main component in the atmosphere (e.g., H_2 , N_2 , and CO_2) and the surface emission and deposition of trace gases (i.e., H_2 , CH_4 , and H_2S), as shown in Table 2. In the extreme cases of the atmospheric redox state, i.e., the H_2 -dominated atmospheres and the O_2 -rich atmospheres, the atmospheric redox power is surely

reducing or oxidizing, regardless of the nature of surface emission or deposition. However, for an intermediate redox state, the atmosphere would be composed of redox-neutral species like N_2 and CO_2 , and the redox power of the atmosphere can be mainly controlled by the emission and the deposition fluxes of trace gases from the surface. The higher the emission of reducing gases is, the more reducing the atmosphere becomes.

We already know that sulfur gas emissions are effectively oxidized into sulfate, the most oxidized form of sulfur, in the oxic atmospheres such as the Earth's (e.g., Seinfeld & Pandis 2006). In anoxic atmospheres, which include the reduced atmospheres and the oxidized atmospheres, previous studies have shown that both elemental sulfur and sulfate could be formed (Kasting 1990; Pavlov & Kasting 2002; Zahnle et al. 2006; Hu et al. 2012). For this paper, we use H_2 dominated atmospheres as the representative cases for reducing atmospheres, and we use N_2 , and CO_2 dominated atmospheres as the representative cases for oxidized atmospheres that could be both reducing and oxidizing. We now describe the key sulfur chemistry processes in these atmospheres as the follows.

Table 2: Redox power of atmospheres on rocky exoplanets.

Type	Main Component	Redox Power	Main Reactive Species	Solar-System analogs	Note
Reduced	H ₂ , CO	Reducing	Н	None	
Oxidized	N_2 , CO_2	Weakly reducing Weakly oxidizing	Н, ОН, О Н, ОН, О	None Mars, Venus	The redox power is mainly controlled by the surface emission of trace gases (H ₂ , CH ₄ , H ₂ S).
Oxic	O_2	Highly oxidizing	ОН, О	Earth	

3.1. Reducing H₂-Dominated Atmospheres

Both H_2S and SO_2 emitted from the surface are efficiently converted into elemental sulfur in reducing H_2 atmospheres. The major chemical pathways for sulfur compounds in the H_2 -dominated atmosphere and the results of photochemistry model simulations are shown in Figure 2. Atomic hydrogen produced from photodissociation of water vapor and H_2S itself is the key reactive species that converts H_2S and SO_2 into elemental sulfur. The primary chemical loss for H_2S in the atmosphere is via

$$H_2S + h\nu \longrightarrow HS + H,$$
 (C1)

and

$$H_2S + H \longrightarrow HS + H_2.$$
 (C2)

The HS produced can then react with H again or with itself to produce elemental sulfur. HS can also react with S to produce S_2 . The primary chemical loss for SO_2 in the atmosphere is

photodissociation that produces SO. SO can be either photodissociated to elemental sulfur, or be further reduced to HS via HSO by H or CHO and then converted to elemental sulfur (see Figure 2).

The S and S_2 molecules produced in the atmosphere will polymerize to form S_8 , and S_8 will condense to form aerosols if it is saturated in the atmosphere. Due to its ring structure, S_8 is stable against photodissociation. S_8 is a strong UV absorber (Kasting 1990). Therefore, S_8 aerosols, if produced in the atmosphere, can effectively shield UV photons so that H_2S and SO_2 may accumulate beneath the aerosol layer (see the case for a sulfur emission rate 300 times higher than Earth's current volcanic sulfur emission rate shown in Figure 2).

The primary source of atomic hydrogen is the photolysis of H_2O , which occurs above the altitudes of $\sim 10^3$ Pa pressure level. The atomic hydrogen can be then transported by eddy diffusion to the pressure level of $\sim 10^4$ Pa to facilitate the removal of H_2S and SO_2 and the production of elemental sulfur. Additional numerical simulations show that an increase of the eddy diffusion coefficient by one order of magnitude can increase the yield of elemental sulfur by about 20%, because the transport of atomic hydrogen becomes more efficient. A secondary source of atomic hydrogen is photolysis of H_2S (reaction C1). This secondary source for atomic hydrogen is particularly important when the host star is a quiet M dwarf, because a quiet M dwarf produces few photons that could dissociate water³. For planets around quiet M dwarfs the photolysis of H_2S could be the main source of atomic hydrogen in their atmospheres. Additional numerical simulations show that in the habitable zone of a quiet M dwarf having an effective temperature of 3100 K, H_2S photolysis alone can produce enough atomic hydrogen to drive the formation of elemental sulfur in the atmosphere.

We here comment on the uncertainty of photochemistry models regarding the yield of S_8 . In our model, we have assumed polymerization of elemental sulfur proceeds via

$$S + S \longrightarrow S_2$$
, (C3)

$$S + S_2 \longrightarrow S_3$$
, (C4)

$$S + S_3 \longrightarrow S_4$$
, (C 5)

$$S_2 + S_2 \longrightarrow S_4$$
, (C6)

$$S_4 + S_4 \longrightarrow S_8$$
 (C7)

We also include photodissociation for S_2 , S_3 , and S_4 . However, the reaction rates of sulfur polymerization (reactions C3 - C7) have not been well established by laboratory studies,

 $^{^3}$ Water is principally dissociated by photons in the 150 - 200 nm wavelength range, whereas H_2S is principally dissociated by photons in the 200 - 260 nm wavelength range.

and previous authors have adopted different rate constants for these reactions. In particular, Kasting (1990) and Pavlov & Kasting (2002) have used 3-order-of-magnitude lower rates for reactions (C $_3$ - C $_4$) and 1-order-of-magnitude lower rates for reactions (C $_5$ - C $_7$), compared with Moses et al. (2002). In this work, we have adopted the reaction rates of Moses et al. (2002) for elemental sulfur reactions. Our sensitivity tests show that adopting the reaction rates of Kasting (1990) would result in about 3 to 10 times less S_8 . We have chosen a higher sulfur polymerization rates for nominal models because: (1) the chemical pathways of reactions (C $_3$ - C $_7$) are probably not complete and there may be other pathways to form S_8 ; (2) S_2 , S_3 , and S_4 may condense as suggested by Lyons (2008) and the polymerization may still proceed in the condensed phase to S_8 . Experimental studies are encouraged to settle this important uncertainty.

3.2. Oxidized N₂ and CO₂-Dominated Atmospheres

 $\rm H_2S$ and $\rm SO_2$ gases emitted from the surface can be converted into both elemental sulfur ($\rm S_8$) and sulfuric acid ($\rm H_2SO_4$) in the oxidized (but anoxic) atmospheres such as $\rm N_2$ and $\rm CO_2$ dominated atmospheres. The major chemical pathways that lead to formation of both elemental sulfur and sulfuric acid, and the results of photochemistry model simulations are shown in Figure 3. The production of elemental sulfur aerosols involves UV photons and atomic hydrogen, as does in reducing $\rm H_2$ atmospheres; whereas the production of sulfuric acid requires oxidizing species, notably OH and $\rm O_2$. These reactive species, either reducing or oxidizing, are produced from photolysis of water and $\rm CO_2$. In particular, the source of OH, responsible for converting $\rm SO_2$ to sulfuric acid in the atmosphere, is the photodissociation of $\rm H_2O$. As a result, the amount of UV photons that are capable of dissociating water controls the yield of $\rm H_2SO_4$. For example in the habitable zone of a quiet M dwarf the yield of $\rm H_2SO_4$ is much reduced compared with solar-like stars by at least one order of magnitude.

The photochemically produced S_8 and H_2SO_4 may condense to form aerosols in the atmosphere if saturated. As a result, aerosols in the atmospheres provide a UV shield that enables the accumulation of H_2S and SO_2 beneath the layer of aerosols. In particular for an Earth-sized planet in the habitable zone of a Sun-like star, when the surface emission rate is more than two-orders-of-magnitude higher than the current Earth's volcanic sulfur emission rate, photochemical aerosols in the atmosphere lead to substantial UV shielding for accumulation of H_2S and SO_2 , as shown in Figure 3. We find that only when sulfur emission is highly elevated with respect to current Earth could H_2S or SO_2 accumulate to the order of parts per million mixing ratio in the N_2 and CO_2 atmospheres.

The relative yield between elemental sulfur and sulfuric acid is controlled by the redox

power of the atmosphere. In general, more sulfuric acid aerosols and less elemental sulfur aerosols are anticipated in a more oxidizing atmosphere. The redox power of the atmosphere, in turn, is determined by both the main constituent and the reducing gas emission. CO₂ dominated atmospheres are mosre oxidizing than N₂ dominated atmospheres as photodissociation of CO₂ leads to atomic oxygen. Therefore the primary sulfur emission is more likely to be converted to sulfuric acid in CO₂ dominated atmospheres than in N₂ dominated atmospheres (see Figure 3). Surface emission of reducing gases, including H₂, CH₄, CO, and H₂S, alters the redox budget of the atmosphere and therefore increases the relative yield of elemental sulfur versus sulfuric acid aerosols (e.g., Zahnle et al 2006). As shown in Figure 3, when the sulfur emission rate increases, both N₂ and CO₂ atmospheres become more and more reducing (because H₂S is reducing), which results in a dramatic increase of elemental sulfur production in the atmosphere. Furthermore, the H₂S/SO₂ ratio in the sulfur emission affects its contribution to the redox power of the atmosphere and then the relative abundances of the two types of aerosols in the atmosphere significantly. As a result of the increase in the H_2S/SO_2 emission ratio, the amount of S_8 aerosol in the atmosphere increases, and the amount of H₂SO₄ in the atmosphere decreases dramatically (see Figure 4). For an Earth-like planet having an N₂ atmosphere, if the H₂S/SO₂ emission ratio is less than 0.1 (as is the case for current Earth; Holland 2002), the dominant type of aerosols in the atmosphere is sulfate; whereas elemental sulfur aerosols become the dominant type if the H_2S/SO_2 emission ratio is larger than 1.

4. Results

4.1. Optically Thick Aerosols from Sulfur Emission

The main finding is that on terrestrial exoplanets having atmospheres ranging from reducing to oxidizing, the primary sulfur emission from the surface (e.g., H_2S and SO_2) is chemically short-lived. The sulfur emission leads to photochemical formation of elemental sulfur (S_8) and sulfuric acid (H_2SO_4), which would condense to form aerosols if saturated in the atmosphere. In reducing atmospheres (e.g., H_2 atmospheres), S_8 aerosols are photochemically formed based on H_2S and SO_2 emission; and in oxidized atmospheres (e.g., N_2 and CO_2 atmospheres), both S_8 and H_2SO_4 aerosols may be formed (see Figure 5). In general, the higher the surface sulfur emission, the more aerosols exist in the atmosphere (see Figure 5).

As a result of photochemical production of elemental sulfur and sulfuric acid, terrestrial exoplanets with a habitable surface temperature (e.g., $270 \sim 320$ K) and substantial sulfur emission from the surface are likely to have hazy atmospheres. In this paper, we use "hazy"

to describe an atmosphere that has significant aerosol opacities at visible wavelengths (e.g., 500 nm). We find that even with an Earth-like surface sulfur emission, 1-bar H_2 dominated atmospheres on habitable rocky exoplanets are hazy with S_8 aerosols (see Figure 5). We also find that if the sulfur emission rate is $30 \sim 300$ times more than the Earth's current volcanic sulfur emission rate, photochemical S_8 aerosols become optically thick at visible wavelengths in oxidized atmospheres including N_2 and CO_2 atmospheres (see Figure 5).

The key parameters that determine the aerosol opacity in the atmosphere are the surface sulfur emission rate, the dry deposition velocity, and the aerosol particle size. First, a higher surface sulfur emission rate leads to more sulfur and sulfate aerosols in anoxic atmospheres (e.g., Figure 5 and Figure 6). Second, larger dry deposition velocities of H₂S and SO₂ cause more rapid removal of these sulfur compounds from the atmosphere, which reduces the chance of converting them into condensable molecules (i.e., S_8 and H_2SO_4). Therefore, larger dry deposition velocities of H₂S and SO₂ result in lower aerosol loading and aerosol opacities in the atmospheres, as shown in Figure 7. Third, we find that the particle size has only secondary effects on the chemical composition of the atmosphere (i.e., by increasing the penetration of ultraviolet radiation), but has a primary effect on the aerosol optical depth. For mean particle diameter varying in the range of $0.1 \sim 1 \mu m$ (i.e., typical particle sizes of photochemical aerosols on Earth (e.g., Seinfeld & Pandis 2006) and Titan (e.g., Rages et al. 1983)), we do not see a notable variation in the yield of elemental sulfur, but we see an enhancement of H₂SO₄ production with large particles (Figure 6). Even with the same aerosol abundances, however, micron-sized particles cause lower opacities at the visible wavelengths and higher opacities in MIR compared with submicron-sized particles (Figure 6).

We capture the effects of the three key parameters on the aerosol opacity in anoxic atmospheres on terrestrial exoplanets by fitting the following power-law formula, i.e.,

$$\tau = C \left(\frac{\Phi(S)}{10^{11} \text{ cm}^{-2} \text{ s}^{-1}} \right)^{a} \left(\frac{V_{\text{DEP}}}{V_{\text{DEP}}(\text{Earth})} \right)^{-b} \left(\frac{d_{\text{P}}}{0.1 \ \mu \text{m}} \right)^{-c}, \tag{4}$$

where τ is the vertical optical depth due to aerosols at 1 bar, $\Phi(S)$ is the total sulfur emission rate, $V_{\text{DEP}}/V_{\text{DEP}}(\text{Earth})$ is the dry deposition velocities of H_2S and SO_2 with respect to current Earth values, d_p is the mean particle diameter of aerosols, a, b, and c are positive numbers, and C is a constant that covers other uncertainties. We have fit the empirical relation (4) through an extensive parameter exploration using photochemistry models (see Figure 5 - 7 for examples) and determined the values of C, a, b and c for H_2 dominated reducing atmospheres and for N_2 and CO_2 dominated oxidized atmospheres. We summarize graphically the parameter regime in which sulfur emission leads to a hazy atmosphere in Figure 8. Here we use $\tau_{500\text{nm}}$ and $\tau_{7.5\mu\text{m}}$ as the representatives for aerosol opacities at visible

wavelengths and MIR wavelengths; due to the complex nature of the extinction cross sections of aerosol particles (Figure 1), it is not practical to fold the full wavelength dependency into the empirical formula. Also, we find that it is always true that $\tau_{500\mathrm{nm}} \sim 0$ for mean particle diameter in the order of 10 μ m and $\tau_{7.5\mu\mathrm{m}} \sim 0$ for mean particle diameter in the order of 0.1 μ m.

For H_2 atmospheres, and mean particle diameter d_P in the trange of $0.1 \sim 1 \ \mu m$,

$$\tau_{500\text{nm}} = 1 \sim 20 \left(\frac{\Phi(S)}{10^{11} \text{ cm}^{-2} \text{ s}^{-1}} \right)^{0.5} \left(\frac{V_{\text{DEP}}}{V_{\text{DEP}}(\text{Earth})} \right)^{-0.4} \left(\frac{d_{\text{P}}}{0.1 \ \mu\text{m}} \right)^{-0.6}, \tag{5}$$

and for $d_{\rm P}$ in the the range of $1 \sim 10 \ \mu{\rm m}$,

$$\tau_{7.5\mu\text{m}} = 0.1 \sim 1 \left(\frac{\Phi(\text{S})}{10^{11} \text{ cm}^{-2} \text{ s}^{-1}} \right)^{0.7} \left(\frac{V_{\text{DEP}}}{V_{\text{DEP}}(\text{Earth})} \right)^{-0.4} \left(\frac{d_{\text{P}}}{1.0 \ \mu\text{m}} \right)^{-1.5}. \tag{6}$$

For N_2 and CO_2 atmospheres, and d_P in the the range of 0.1 and 1 μ m,

$$\tau_{500\text{nm}} = 0.1 \sim 3 \left(\frac{\Phi(S)}{10^{11} \text{ cm}^{-2} \text{ s}^{-1}} \right)^{0.7} \left(\frac{V_{\text{DEP}}}{V_{\text{DEP}}(\text{Earth})} \right)^{-0.3} \left(\frac{d_{\text{P}}}{0.1 \ \mu\text{m}} \right)^{-0.7}, \tag{7}$$

and for $d_{\rm P}$ in the the range of $1 \sim 10 \ \mu{\rm m}$,

$$\tau_{7.5\mu\text{m}} = 0.01 \sim 0.1 \left(\frac{\Phi(\text{S})}{10^{11} \text{ cm}^{-2} \text{ s}^{-1}} \right)^{0.8} \left(\frac{V_{\text{DEP}}}{V_{\text{DEP}}(\text{Earth})} \right)^{-0.5} \left(\frac{d_{\text{P}}}{0.1 \ \mu\text{m}} \right)^{-1.6}. \tag{8}$$

The constant C in equations (5 - 8) spans about one order of magnitude, which covers the variation of the following model inputs:

- The H₂S/SO₂ ratio in the surface sulfur emission, ranging from 0.01 to 10;
- Temperature profiles deviating from the adopted temperature profile by ± 30 K that controls the mixing ratio of water vapor in the atmosphere by the cold trap;
- Stellar ultraviolet radiation received by the planet, ranging from the habitable zone of solar-like stars to the habitable zone of quiet M dwarfs with an effective temperature of 3100 K;
- Eddy diffusion coefficients ranging from 0.1 to 100 times the values of Earth's atmosphere;
- Sulfur polymerization reaction rates (reactions C 3 C 7) ranging by one order of magnitude.

To summarize, we find that the emission of H_2S and SO_2 from the surface is readily converted into sulfur (S_8) and sulfate (H_2SO_4) in anoxic atmospheres of terrestrial exoplanets. The photochemical sulfur and sulfate would condense to form aerosols if saturated in the atmosphere, which is likely to occur on a planet in the habitable zone of either a Sun-like star or a quiet M star. The aerosol layer is optically thick at the visible and NIR wavelengths if the surface sulfur emission is comparable to Earth's volcanic sulfur emission in the H_2 atmosphere, and more than $30 \sim 300$ times of the Earth's volcanic sulfur emission in other anoxic atmospheres, depending on the dry deposition velocities of sulfur compounds and particle size of the aerosols.

4.2. Spectral Features of SO₂, H₂S, and S₈ and H₂SO₄ Aerosols

The sulfur emission from surface shapes the spectra of terrestrial exoplanets at the visible and NIR wavelengths, mostly through the photochemical formation of S_8 and H_2SO_4 aerosols. We use the model outputs from the photochemistry models to compute the transmission, reflection, and thermal emission spectra of a terrestrial exoplanet with various levels of sulfur emission, and show examples of the computed spectra in Figure 9. We see that submicron-sized S_8 aerosols dominate the transmission and reflection spectra at wavelengths from visible up to 3 μ m, if the sulfur emission is more than about two orders of magnitude higher than Earth's volcanic sulfur emission. In general, an atmosphere with high sulfur emission and therefore high aerosol loading generally exhibits a flat transmission spectrum (the H_2O features at NIR muted), and a high visible albedo (see Figure 9). Notably, S_8 aerosols are purely reflective at 500 nm but absorptive at 300 nm. The absorption edge of S_8 aerosols in 300 - 400 nm is evident in the reflection spectra for planets with enhanced sulfur emission (Figure 9), which is a potential diagnostic feature for S_8 aerosols.

Although opaque at visible wavelengths, the atmospheres with enhanced sulfur emission are likely to be transparent in the MIR wavelengths ($\lambda > 5~\mu m$). The spectral features of aerosols depend on their particle sizes, so we now consider two possibilities: if the particles are submicron-sized, the aerosol molecules have negligible cross sections at MIR (see Figure 1); or if the particles are micron-sized, the falling velocity of aerosol particles is large enough to rapidly remove aerosols from the atmosphere, as implied by equation (6) and equation (8) that are applicable for micron-sized particles. Therefore in both cases the aerosol opacities at MIR are minimal even for very high sulfur emission rates (see Figure 9 for examples of N_2 atmospheres, and H_2 atmospheres are qualitatively similar). The only exception, in which aerosols indeed affect MIR spectra, is the case of abundant H_2SO_4 aerosols. The main spectral effect of H_2SO_4 aerosols is absorption at MIR wavelengths (5 ~ 10 μ m; Figure 9).

However, the column-average mixing ratio of $\rm H_2SO_4$ needs to be larger than 0.1 ppm in order to produce significant aerosol absorption at MIR. We find with numerical exploration that such a high abundance of $\rm H_2SO_4$ aerosols is only possible in highly oxidizing $\rm CO_2$ dominated atmospheres without reducing gas emission (see Paper I for an example of such atmospheres). With reducing gas emission (i.e., $\rm H_2$ and $\rm CH_4$), it is unlikely that $\rm H_2SO_4$ mixing ratio exceeds 0.01 ppm in anoxic atmospheres for a wide range of sulfur emission rates (see Figure 5). In summary we expect the spectral effects of $\rm S_8$ and $\rm H_2SO_4$ aerosols to be minimal at MIR for most cases.

We now turn to consider the direct spectral features of H₂S and SO₂. It has been previously proposed that H₂S and SO₂ can be detectable on terrestrial exoplanets by their spectral features (Kaltenegger & Sasselov 2010). However, our photochemistry models show that both H₂S and SO₂ are chemically short-lived in the atmospheres, which implies that that substantial surface emission is required to maintain a detectable level of either H₂S or SO_2 in the atmosphere. SO_2 has diagnostic absorption features at 7.5 μm and 20 μm (see Figure 9). For these features to be detectable the mixing ratio of SO₂ needs to be larger than 0.1 ppm, which corresponds to sulfur emission rates 1000 times more than current Earth's sulfur emission rates for H₂, N₂, and CO₂ atmospheres (see Figure 5). The spectral feature of H_2S is the pseudo-continuum absorption at wavelengths longer than 30 μ m, which coincides with the rotational bands of H₂O. We find that the only scenario in which H₂S may be directly detected is the case with extremely high sulfur emission rates (i.e., 3000 times higher than the current Earth's sulfur emission rate) on a highly desiccated planet without liquid water ocean so that there is no water vapor contamination. We therefore conclude that direct detection of H₂S and SO₂ is tricky: they are chemically short-lived so that extremely large surface emission is required for a detectable mixing ratio in the atmosphere, and their spectral features may be contaminated by other gases in the atmosphere.

Finally, we suggest that the emission of sulfur compounds might be indirectly inferred by detecting sulfur and sulfate aerosols. Our numerical exploration reveals a monotonic relationship between the abundance of aerosols in the atmosphere and the emission rates of sulfur compounds (see Figure 5), and the composition of aerosols is correlated with the H_2S/SO_2 ratio of the surface emission (see Figure 4). A combination of featureless low atmospheric transmission (large planet radius viewed in transits) and high planetary albedo (large planetary flux at the visible wavelengths viewed in occultations) may establish the existence of aerosols in the atmosphere. In particular, elemental sulfur (S_8) aerosols are absorptive at wavelengths shorter than 400 nm and therefore might be identified by the absorption edge (see Figure 9). Sulfate aerosols (H_2SO_4), if abundant in the atmosphere, lead to absorption features at the MIR wavelengths ($\lambda \sim 5$ - 10 μ m). However, none of these features are uniquely diagnostic of certain types of aerosols. The identification of

aerosol composition, therefore, is by no means straightforward. We learn from the Solar System exploration that the discriminating piece of information for aerosol identification comes from polarization of reflected stellar light. Historically, the bright clouds on Venus were identified to be mainly composed of $\rm H_2SO_4$ droplets after the phase curve of the planet in polarized light had been observed (e.g., Young 1973; Hansen & Hovenier 1974). We therefore postulate that aerosol identification on terrestrial exoplanets and the inference of surface sulfur emission might require observation of polarized reflected light as a function of planetary illumination phase.

5. Discussion: Can H₂S be a Biosignature Gas?

Biosignatures are gases in an exoplanet's atmosphere produced by life. In order to confirm a certain gas to be a plausible biosignature, one has to verify that the gas can accumulate in the atmosphere and that the amount of gas detected cannot be produced through plausible abiotic processes. It has been proposed and widely discussed that O_2 (and its photolytic product O_3), N_2O , CH_4 and CH_3Cl are exoplanet biosignatures (e.g., Sagan et al. 1993; Des Marais et al. 2002; Segura et al. 2005; Segura et al. 2007; Hu et al. 2012). Organosulfur compounds, such as dimethyl sulfide (DMS) and methanethiol (CH_3SH), have also been suggested to be biosignatures of the early Earth (Pilcher 2003) and anoxic exoplanets (Domagal-Goldman et al. 2011).

 $\rm H_2S$ can be produced from several metabolic origins on Earth, and so is a candidate biosignature gas. Life on Earth can produce $\rm H_2S$ through sulfate reduction (when the environment is reduced) and sulfur disproportionation. Microorganisms can disproportionate sulfur compounds of intermediate oxidation states, including thiosulfate, sulfite, and elemental sulfur, into $\rm H_2S$ and sulfate (Finster 2008). For example, disproportionation of sulfite in the ocean is described by

$$4 \, \text{SO}_3^{2-} + \text{H}^+ \longrightarrow 3 \, \text{SO}_4^{2-} + \text{HS}^-,$$
 (C8)

in which the Gibbs free energy released is 58.9 kJ mol⁻¹ sulfite. The sulfite reducers, including microorganisms in genus *Desulfovibrio* and *Desulfocapsa*, extract energy from the disproportionation (Kramer and Cypionka, 1989).

The effect of biotic H_2S production is the increase of the H_2S/SO_2 ratio of the surface sulfur emission. If the H_2S/SO_2 ratio in the volcanic sulfur emission is low (i.e., less than 0.1), sulfur disproportionation and sulfate reduction by life may increase the H_2S/SO_2 ratio significantly, which may lead to a change in the redox input to the atmosphere and therefore the dominant aerosol species in the atmosphere, as suggested by Figure 4. Specifically, for a

habitable terrestrial exoplanet having a weakly oxidizing N_2 atmosphere, biotic production of H_2S in excess of the geological H_2S emission could result in a higher amount of S_8 aerosols and a much lower amount of H_2SO_4 aerosols in the atmosphere compared with a planet without life. Although it is currently not possible to distinguish different types of aerosols, H_2S could be a biosignature gas in the long term.

The geological production of H₂S, and the consequent risk of a false positive misidentification of geological H₂S for biological H₂S, will be a major obstacle of confirming H₂S to be a biosignature gas. Sulfur is believed to be present in the mantle of all terrestrial planets, and what determines the H₂S/SO₂ ratio in the volcanic outgassing is the oxygen fugacity of the upper mantle, temperature of the location where magma degassing happens, water content in the conduit of magma, and gas content dissolved in the magma (e.g., Holland 1984; Kasting et al. 1985; Holland 2002; Burgisser & Scaillet 2007). The current Earth volcanic emissions are oxidized, dominated by H₂O, CO₂ and SO₂ with minor contributions of H₂, CO and H₂S. This volcanic gas composition is consistent with a magma buffered by the quartz-fayalite-magnetite (QFM) equilibrium, i.e., a relatively oxidized upper mantle (Holland 1984). As a global average, the volcanic H₂S/SO₂ emission ratio on Earth is 0.1 (Holland 2002). However, if the mantle of a rocky exoplanet is much more reducing than that of the current Earth, significant geological source of H₂S can be expected (Holland 1984; Kasting 1993). As a result, it would be very hard to rule out a geological contribution to the H₂S emission flux by remote sensing.

In summary, although H₂S can be produced by energy-yielding metabolism, it is very unlikely to be a useful biosignature gas for three reasons. Firstly, H₂S itself is unlikely to be detectable directly by remote sensing because of its weak spectral features, and their contamination by the spectral features of water. Secondly, H₂S has a very short atmospheric lifetime, and so unrealistic emission rates are required to build up significant levels in any atmosphere. This second point could be overcome, in principle, by detecting S_8 aerosols in an anoxic atmosphere, and discriminating them from H₂SO₄ aerosols. Discrimination between sulfur and sulfuric acid aerosols is not possible with current equipment, but may be possible in the future through analysis of reflected light. Thirdly, however, H₂S suffers from a significant false positive risk, as geological sources can also produce H₂S, and the ratio of H₂S/SO₂ in geological emissions depends on mantle chemistry, the physical structure of the outgassing events, and the extent of surface reprocessing of vented sulfur gases. To infer that life was generating H₂S on a planet, this study shows that the observer would have to determine the S_8/H_2SO_4 aerosol ratio and have knowledge of the geological outgassing ratio of H₂S/SO₂ and have knowledge of the surface chemistry that might modulate the primary outgassing rate. This seems an unreasonable requirement.

6. Conclusion

We studied the effect of H₂S and SO₂ surface emission on anoxic atmospheres of terrestrial exoplanets. With a newly established one-dimensional photochemistry model that treats all relevant chemical reactions and photochemical processes of O, H, C, and S bearing species, as well as formation and sedimentation of sulfur and sulfate aerosols, we find that H₂S and SO₂ gases emitted from surface are chemically short-lived in both reducing and oxidizing atmospheres. The sulfur emission results in photochemical production of elemental sulfur (S₈) and sulfuric acid (H₂SO₄), which would condense to form aerosols if they are saturated in the atmosphere. For a planet in the habitable zone of a Sun-like star or a M star, Earth-like sulfur emission rates would result in optically thick aerosol layers in H₂-dominated atmospheres; and a sulfur emission rate 2-orders-of-magnitude higher than the Earth's volcanic sulfur emission rate would result in optically thick aerosol layers in N₂ and CO₂-dominated atmospheres. The composition of the photochemically produced aerosols mostly depends on the redox state of the atmosphere: S_8 aerosols are formed in the reducing atmospheres (e.g., H₂ atmospheres), and both S₈ and H₂SO₄ aerosols are formed in the oxidized atmospheres that could be both reducing and oxidizing (e.g., N₂ and CO₂ atmospheres). Based on extensive numerical simulations, we provide empirical formulae that show the dependency of the aerosol optical depth on the surface sulfur emission rates, the dry deposition velocities of sulfur compounds, and the aerosol particle sizes.

We find that direct detection of H_2S and SO_2 is unlikely due to the rapid photochemical conversion from H_2S and SO_2 to elemental sulfur and sulfuric acid in atmospheres having a wide range of redox powers. For a terrestrial exoplanet with sulfur emitted from the surface at an enhanced rate, it is likely that at visible wavelengths the planet's atmosphere appears to be opaque due to the aerosol loading and that the planet has high visible albedo. However, for Earth-like planets with 1-bar atmospheres ranging from reducing to oxidizing, we find the effect of photochemical sulfur and/or sulfate aerosols in the MIR wavelengths is minimal, because micron-sized particles that interact with MIR photons have large gravitational settling velocities and therefore short atmospheric lifetime. Finally, as the aerosol composition is tightly related to the ratio of the H_2S versus SO_2 emission, although direct detection of H_2S and SO_2 by their spectral features is unlikely, their existence might be inferred by observing aerosol-related features in reflected light with future generation space telescopes.

We thank Shuhei Ono and Jenny Suckale for helpful discussions about the sulfur-bearing gases release by the volcanism. We thank Feng Tian for providing the refractive index data of S_8 aerosols, and Antigona Segura for discussions regarding CO_2 atmospheres. We thank James Kasting for helpful suggestions about the photochemical model. We thank Linda

Elkins-Tanton for helpful suggestions on the mantle degassing. We thank Vikki Meadows for discussions about detecting clouds on Venus. We thank the anonymous referee to the improvement of the manuscript. RH is supported in part by the NASA Earth and Space Science Fellowship (NESSF/NNX11AP47H).

REFERENCES

Allard, F., Hauschildt, P. H., Alexander, D. R., Starrfield, S., 1997, Annu. Rev. Astron. Astrophys., 35, 137

Batalha, N. M., Borucki, W. J., Bryson, S. T., et al., 2011, ApJ, 729, 27

Bean, J., Miller-Ricci, E., Homeier, D., 2010, Nature, 468, 669

Berta, Z. K., Charbonneau, D., Désert, J.-M., et al., 2012, ApJ, 747, 35

Borysow, A., 2002, A&A, 390, 779

Burgisser, A., Scaillet, B., 2007, Nature, 445, 194

Carlson, R. W., Kamp, L. W., Baines, K. H., Pollack, J. B., Grinspoon, D. H., Encrenaz, Th., Drossart, P., Tayler, F. W., 1993, Planet. Space Sci., 41, 477

Croll, B., Albert, L., Jayawardhana, R., et al., 2011, ApJ, 736, 78

Demory, B.-O., Gillon, M., Seager, S., 2012, ApJ, 751, 28

de Mooij, E. J. W., Brogi, M., de Kok, R. J., et al., 2012, A&A, 538, A46

Désert, J.-M., Bean, J., Miller-Ricci Kempton, E., et al., 2011, ApJ, 731, L40

Des Marais, D. J., et al., 2002, Astrobiology, 2, 153

Domagal-Goldman, S. D., Meadows, V. S., Claire, M. W., Kasting, J. F., 2011, Astrobiology, 11, 1

Ehrenreich, D., Bourrier, V., Bonfils, X., 2012, A&A, 547, 18

Farquhar, J., Bao, H., Thiemans, M., 2000, Science, 289, 756

Finster, K., 2008, Journal of Sulfur Chemistry, 29, 281

Halevy, I., Zuber, M. T., Schrag, D. P., 2007, Science, 318, 1903

Hansen, J. E., Hovenier, J. W., 1974, Journal of Atmospheric Sciences, 31, 1137

Hauglustaine, D. A., Granier, C., Brasseur, G. P., Mégie, G., 1994, Journal of Geophysical Research, 99, 1173

Holland, H. D., 1984, Chemical Evolution of the Atmosphere and Oceans, Princeton University Press, Princeton, New Jersey

Holland, H. D., 2002, Geochim. Cosmichim. Acta, 66, 3811

Holton, J. R., 1986, Journal of Geophysical Research, 91, 2681

Hu, R., Seager, S., Bains, W., 2012, ApJ, 761, 166

Jones, A. D., 1976, J. Quant. Spectrosc. Radiat. Transfer, 16, 1017

Kaltenegger, L., Sasselov, D., 2010, ApJ, 708, 1162

Kasting, J. F., 1990, Origins of Life and Evolution of the Biosphere, 20, 199

Kasting, J. F., Holland, H. D., Pinto, J. P., 1985, Journal of Geophysical Research, 90, 10497

Kasting, J. F., Zahnle, K. J., Pinto, J. P., Young, A. T., 1989, Origins of Life and Evolution of the Biosphere, 19, 95

Kasting, J. F., Whitmire, D. P., Reynolds, R. T., 1993, Icarus, 101, 108

Kasting, J. F., Catling, D., 2003, ARA&A, 41, 429

Kramer, M., Cypionka, H., 1989, Arch. Microbiol., 151, 232

Krasnopolsky, V. A., 2012, Icarus, 218, 230

Lelieveld, J., Roelofs, G. J., Ganzeveld, L., Feichter, J., Rodhe, H., 1997, Phil. Trans. Roy. Soc. Lond., B352, 149

Lodders, K., 2003, ApJ, 591, 1220

Lyons, J. R., 2008, Journal of Sulfur Chemistry, 29, 269

Madhusudhan, N., Seager, S., 2009, ApJ, 707, 24

Massie, S. T., Hunten, D. M., 1981, Journal of Geophysical Research, 86, 9859

Meyer, B., 1976, Chemical Reviews, 76, 368

Miller-Ricci, E., Seager, S., Sasselov, D., 2009, ApJ, 690, 1056

Moses, J. I., Zolotov, M. Y., Fegley, B., 2002, Icarus, 156, 76

Palmer, K. F., Williams, D., 1975, Applied Optics, 14, 208

Pavlov, A. A., Kasting, J. F., 2002, Astrobiology, 2, 27

Pierrehumbert, R., Gaidos, E., 2011, ApJ, 734, L13

Pilcher, C. B., 2003, Astrobiology, 3, 471

Rages, K., Pollack, J. B., Smith, P. H., 1983, JGR, 88, 8721

Rothman, L. S., et al., 2009, Journal of Quantitative Spectroscopy & Radiative Transfer, 110, 533

Sander, S. P., et al. 2011, Chemical Kinetics and Photochemical Data for Use in Atmospheric Studies, Evaluation Number 17, JPL Publication 10-6

Sagan, C., Thompson, W. R., Carlson, R., Gurnett, D., Hord, C., 1993, Nature, 365, 715

Sasson, R., Wright, R., Arakawa, E. T., Khare, B. N., Sagan, C., 1985, Icarus, 64, 368

Seager, S., Sasselov, D. D., 2000, ApJ, 537, 916

Seager, S., Whitney, B. A., Sasselov, D. D., 2000, ApJ, 540, 504

Sehmel, G. A., 1980, Atmospheric Environment, 14, 983

Seinfeld, J. H., Pandis, S. N., 2006, Atmospheric Chemistry and Physics - From Air Pollution to Climate Change, 2nd Edition, Published by Wiley, New Jersey

Segura, A., Kasting, J. F., Meadows, V., Cohen, M., Scalo, J., Crisp, D., Butler, R. A. H., Tinetti, G., 2005, Astrobiology, 5, 706

Segura, A., Meadows, V. S., Kasting, J. F., Crisp, D., Cohen, M., 2007, A&A, 472, 665

Smith, M. D., 1998, Icarus, 132, 176

Tian, F., Claire, M. W., Haqq-Misra, J. D., Smith, M., Crisp, D. C., Catling, D., Zahnle, K., Kasting, J. F., 2010, Earth and Planetary Science Letters, 295, 412

Toon, O. B., McKey, C. P., Ackerman, T. P., 1989, JGR, 94, 16287

Van de Hulst, H. C., 1981, Light Scattering by Small Particles, New York: Dover

Wallace, P. J., Edmonds, M., 2011, Reviews in Mineralogy & Geochemistry, 73, 215

Watts, S. F., 2000, Atmospheric Environment, 34, 761

Wordsworth, R., 2012, Icarus, 219, 267

Young, A. T., 1973, Icarus, 18, 564

Yung, Y. L., DeMore, W. B., 1982, Icarus, 51, 199

Yung, Y. L., DeMore, W. B., 1999, Photochemistry of Planetary Atmospheres, Oxford University Press

Zahnle, K., Claire, M., Catling, D., 2006, Geobiology, 4, 271

Zahnle, K., Marley, M. S., Freedman, R. S., Lodders, K., Fortney, J., 2009, ApJ, 701, L20

Zhang, X., Liang, M. C., Mills, F. P., Belyaev, D. A., Yung, Y. L., 2012, Icarus, 217, 714

This preprint was prepared with the AAS LATEX macros v5.2.

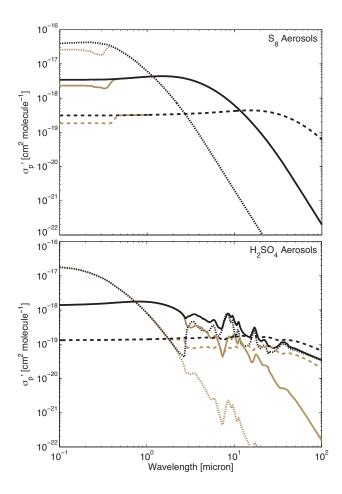


Fig. 1.— Extinction cross sections (black lines) and scattering cross sections (orange lines) of H_2SO_4 and S_8 per molecule in the condensed phase. The dotted, solid, and dashed lines are cross sections for the mean particle diameter of 0.1, 1, 10 μ m, respectively. The size distribution of aerosol particles is assumed to be lognormal with a dispersion $\sigma = 2$.

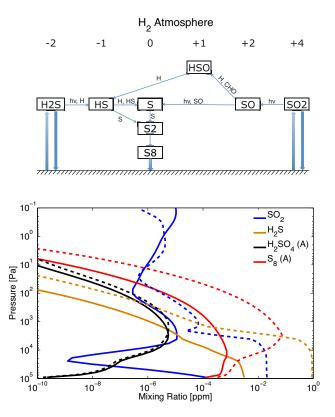


Fig. 2.— Formation of elemental sulfur aerosols in reducing $\rm H_2$ -dominated atmospheres on an Earth-sized rocky planet in the habitable zone of a Sun-like star. The upper panel schematically illustrates the chemical pathways from the primary sulfur emission (i.e., $\rm H_2S$ and $\rm SO_2$) to elemental sulfur, in which sulfur compounds are located according to their oxidation states labeled on the top of the figure. The thin arrows show the major chemical pathways in the atmosphere, and the thick arrows show the major surface-atmosphere interactions. The lower panel shows the results of photochemistry simulations, with total surface sulfur emission of 10^{10} (solid lines) and 10^{12} (dashed lines) cm⁻² s⁻¹, i.e, 3 and 300 times higher than the Earth's volcanic sulfur emission rate. The $\rm H_2S/SO_2$ ratio in the sulfur emission is 0.5 and the particle mean diameter is 0.1 μ m. Other model parameters are tabulated in Table 1. UV photons and atomic hydrogen effectively convert $\rm H_2S$ and $\rm SO_2$ may accumulate below the aerosol layer if the sulfur emission is more than 300 times higher than the Earth's volcanic emission rate.

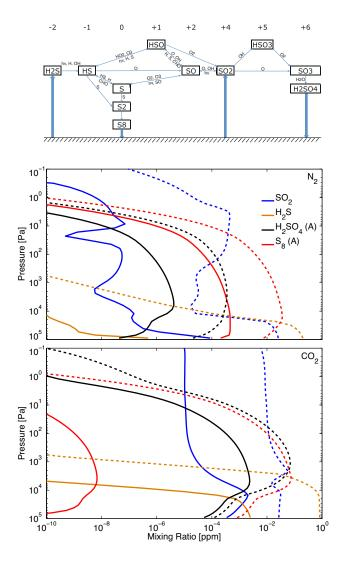


Fig. 3.— Formation of sulfuric acid aerosols in oxidized N₂ and CO₂ dominated atmospheres on an Earth-sized rocky planet in the habitable zone of a Sun-like star. Similar to Figure 2, the upper panel schematically illustrates the chemical pathways from the primary sulfur emissions (i.e., H₂S and SO₂) to elemental sulfur and sulfuric acid. For double arrows the label above the arrow indicates the oxidizing agents, and the label below the arrow indicates the reducing agents. The lower two panel shows the results of photochemistry simulations for N_2 and CO_2 dominated atmospheres, respectively. The total surface sulfur emission is 10^{10} (solid lines) and 10^{12} (dashed lines) cm⁻² s⁻¹, i.e, 3 and 300 times higher than the Earth's volcanic sulfur emission rate. The $\rm H_2S/SO_2$ ratio in the sulfur emission is 0.5 and the particle mean diameter is 0.1 μ m. Other model parameters are tabulated in Table 1. Both elemental sulfur aerosols and sulfuric acid aerosols are formed in the oxidized and anoxic atmospheres. The origins of the principle reducing agents (H and CHO) and the principle oxidizing agents (OH, O and O₂) is photodissociation of H₂O and CO₂. The apparent depletion of SO₂ at the pressure level of 10 - 100 Pa in the N₂ atmosphere (the blue solid line in the middle panel) is due to the production of atomic hydrogen by methane photodissociation at this pressure level.

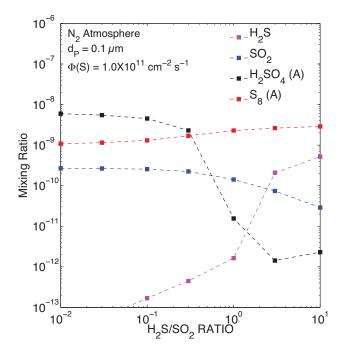


Fig. 4.— Correlation between the aerosol composition and the composition of sulfur emissions in the weakly oxidizing N_2 atmosphere on an Earth-sized rocky planet in the habitable zone of a Sun-like star. The total surface emission rate is $10^{11}~\rm cm^{-2}~s^{-1}$, or 30 times the Earth's volcanic sulfur emission rate, and the particle mean diameter is 0.1 μ m. Other model parameters are tabulated in Table 1. As a larger fraction of surface sulfur emission is in the form of H_2S , the amount of S_8 aerosols in the atmosphere increases, and the amount of H_2SO_4 aerosols in the atmosphere decreases dramatically.

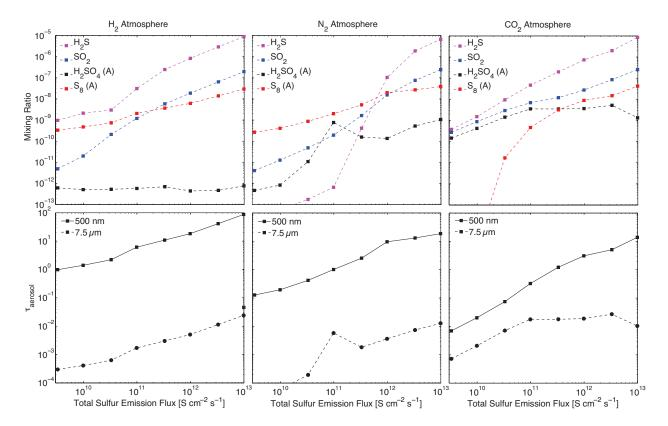


Fig. 5.— The relationship between the aerosol mixing ratios and aerosol opacities and the total sulfur emission rate. Column-integrated aerosol opacities at the 1-bar pressure level including both elemental sulfur aerosols and sulfuric acid aerosols at 500 nm (solid lines) and 7.5 μ m (dashed lines) are shown in the lower panel. The planet is an Earth-sized rocky planet orbiting a Sun-like star, with reducing (H₂-dominated), weakly oxidizing (N₂-dominated), or highly oxidizing (CO₂-dominated) atmospheres. The aerosol particle mean diameter is assumed to be 0.1 μ m, and the H₂S/SO₂ ratio of the surface emission is 0.5. Other model parameters are tabulated in Table 1. Sulfur emission 2-orders-of-magnitude larger than current Earth's volcanic sulfur emission ($\sim 3\times10^9$ S cm⁻² s⁻¹) leads to substantial aerosol opacities in the visible wavelengths in N₂ and CO₂ atmospheres, and sulfur emission comparable with current Earth's volcanic sulfur emission leads to substantial aerosol opacities in the visible wavelengths in H₂ atmospheres. The wiggle in the concentration of sulfuric acid aerosols reflects the competition between two effects: more sulfur is available to be converted into sulfuric acid as the sulfur emission increases, but the atmosphere becomes more reducing and less oxidizing as the sulfur emission increases.

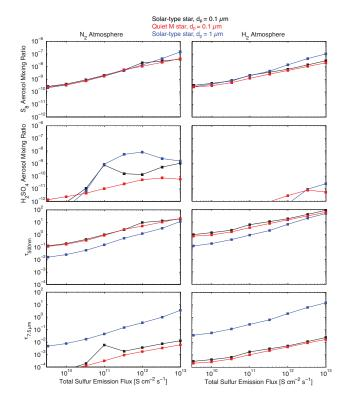


Fig. 6.— Aerosol mixing ratios and optical depths at the surface (1-bar pressure level) at 500 nm and 7.5 μ m as a function of total sulfur emission rates, for an Earth-sized rocky planet orbiting a Sun-like star at 1 AU (black lines), a habitable planet around quiet M dwarf having effective temperature of 3100 K (red lines), and an Earth-sized rocky planet orbiting a Sun-like star at 1 AU with particle mean diameter of 1 μ m (blue lines). The left column shows the case of weakly oxidizing N₂ atmospheres, and the right column shows the case of reducing H₂ atmospheres. The H₂S/SO₂ ratio in the sulfur emission is 0.5 and other model parameters are tabulated in Table 1. We see that decreasing UV photon flux has little effect on the S₈ formation, but results in a decrease of the amount of sulfuric acid aerosols, and therefore a decrease of MIR optical depth. We also see that particle diameter variation in 0.1 \sim 1 μ m has little effect on the chemical composition, but for similar mass abundance a larger particle size results in a smaller optical depth in the visible wavelengths and a larger optical depth in the MIR wavelengths.

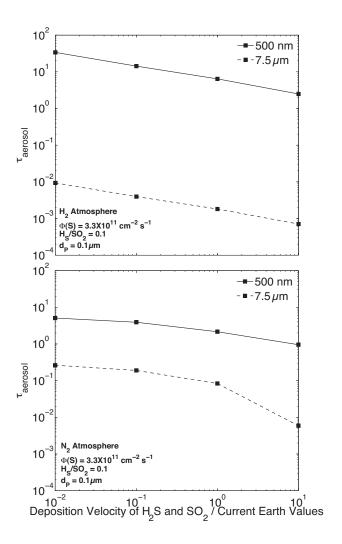


Fig. 7.— The relationship between the aerosol opacities (both S_8 and H_2SO_4 aerosols) at 500 nm and 7.5 μ m in the H_2 and N_2 atmospheres and the H_2S and SO_2 dry deposition velocities. Model parameters are shown in the figure and tabulated in Table 1.

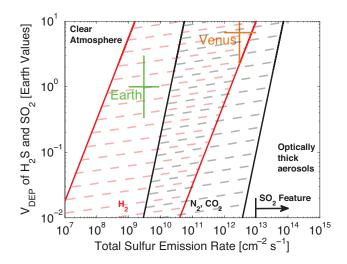


Fig. 8.— Formation of optically thick aerosols in atmospheres on rocky exoplanets in the habitable zone of their host star as a result of surface sulfur emission and deposition. The shaded areas are the parameter regime boundaries between a clear atmosphere and an optically thick atmosphere (defined as aerosol optical depth at 500-nm wavelength $\tau_{500\text{nm}}$ > 1), for reducing (H₂) and oxidized (N₂ and CO₂) atmospheres. The upper-left corner of the parameter regime (small sulfur emission rates, large deposition velocities) leads to clear atmospheres; whereas the lower-right corner of parameter regime (large sulfur emission rates, small deposition velocities) leads to optically thick aerosols in the atmosphere composed of sulfur (S_8) and sulfate (H_2SO_4) . The widths of the shaded boundary regime between clear atmospheres and optically thick atmospheres contain the uncertainties of: (1) the mean aerosol particle size ranging from 0.1 to 1 μ m, (2) the H_2S/SO_2 ratio of the sulfur emission ranging from 0.01 to 10 (i.e., more H₂S leads to thicker haze), (3) the spectral type of the host star ranging from G2V to M5, (4) the strength of vertical mixing in the atmosphere by eddy diffusion ranging from 0.1 to 10 times Earth's value, and (5) the surface temperature ranging from 270 to 320 K. Earth and Venus are shown for a reference in the Solar System: Earth's volcanic sulfur emission and H₂S deposition velocity are plotted; and Venus' equivalent upward SO_2 flux and SO_2 deposition velocity at the altitude of 58 km are plotted (adapted from Krasnopolsky 2012). We note that the equivalent SO₂ flux is a transfer rate across the 58-km altitude, and does not imply a surface emission rate. The SO_2 features at 7.5 μm and 20 μ m requires a mixing ratio on the order of ppm to be spectrally significant, which corresponds to a sulfur emission flux of more than $10^{13}~\rm cm^{-2}~s^{-1}$ due to rapid photochemical removal of SO_2 in the atmosphere.

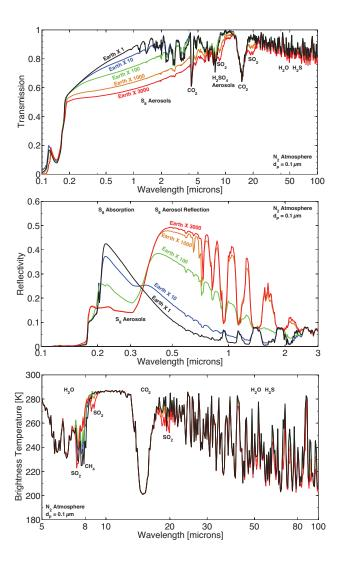


Fig. 9.— Transmission, reflection and thermal emission spectra of a terrestrial exoplanet with N_2 -dominated atmosphere with various surface sulfur emission up to 3000 times Earth's current volcanic emission (labeled in colors). The planet is an Earth-sized planet at the 1-AU orbit a Sun-like star, having surface temperature of 288 K. The H_2S/SO_2 emission ratio is 0.5, the aerosol particle diameter is assumed to be 0.1 μ m, and other model parameters are tabulated in Table 1. The cross sections of S_8 and H_2SO_4 aerosols are shown in Figure 1.