Probing Nuclear forces beyond the drip-line using the mirror nuclei ¹⁶N and ¹⁶F

I. Stefan^{1,2,3}, F. de Oliveira Santos¹, O. Sorlin¹, T. Davinson⁴, M. Lewitowicz¹, G. Dumitru²,

J.C. Angélique⁵, M. Angélique¹, E. Berthoumieux⁶, C. Borcea², R. Borcea², A. Buta², J.M.

Daugas⁷, F. de Grancey¹, M. Fadil¹, S. Grévy¹, J. Kiener⁸, A. Lefebvre-Schuhl⁸, M. Lenhardt¹,

J. Mrazek⁹, F. Negoita², D. Pantelica², M.G. Pellegriti¹, L. Perrot¹, M. Ploszajczak¹, O.Roig⁷,

M.G. Saint Laurent¹, I. Ray¹, M. Stanoiu², C. Stodel¹, V. Tatischeff⁸ and J.C. Thomas¹ ¹ GANIL CEA/DSM-CNRS/IN2P3 Caen, France

² Horia Hulubei National Institute of Physics and Nuclear Engineering P.O. Box MG6 Bucharest-Margurele, Romania

Institut de Physique Nucléaire Université Paris-Sud-11-CNRS/IN2P3 91406 Orsay, France.

⁴ Department of Physics and Astronomy University of Edinburgh Edinburgh EH9 3JZ, United Kingdom

LPC Caen, ENSICAEN Université de Caen CNRS/IN2P3 Caen, France

⁶ CEA Saclay Irfu/SPhN F-91191 Gif-sur-Yvette, France

⁷ CEA, DAM, DIF, F-91297 Arpajon, France

⁸ CSNSM CNRS/IN2P3/Université Paris-Sud Bât. 104 91405 Orsay Campus, France

⁹ Nuclear Physics Institute ASCR CZ-25068 Rez Czech Republic

(Dated: October 1, 2018)

Radioactive beams of ¹⁴O and ¹⁵O were used to populate the resonant states $1/2^+$, $5/2^+$ and $0^-, 1^-, 2^-$ in the unbound ¹⁵F and ¹⁶F nuclei respectively by means of proton elastic scattering reactions in inverse kinematics. Based on their large proton spectroscopic factor values, the resonant states in ${}^{16}F$ can be viewed as a core of ${}^{14}O$ plus a proton in the $2s_{1/2}$ or $1d_{5/2}$ shell and a neutron in $1p_{1/2}$. Experimental energies were used to derive the strength of the $2s_{1/2}$ - $1p_{1/2}$ and $1d_{5/2}$ - $1p_{1/2}$ proton-neutron interactions. It is found that the former changes by 40% compared with the mirror nucleus 16 N, and the second by 10%. This apparent symmetry breaking of the nuclear force between mirror nuclei finds explanation in the role of the large coupling to the continuum for the states built on an $\ell = 0$ proton configuration.

PACS numbers: 25.60.-t,97.10.Cv,25.70.Ef,25.40.Cm,21.10.-k,27.20.+n Keywords:

INTRODUCTION I.

Theoretical description of particle-unbound nuclei in the framework of open quantum systems is a challenge to basic nuclear research [1]. In such systems, the coupling to the scattering continuum may lead to the modification of the *effective* interactions [2] and a further reordering of the shells [3]. The identification and understanding of the role of specific parts of the nuclear forces [3] in stabilising atomic nuclei and inducing shell evolutions is a central theme of nuclear physics [4]. This understanding would bring a better predictive power for exotic nuclei such as those involved in the explosive r-process nucleosynthesis or X-ray bursters where relevant spectroscopic information is not yet available [5]. A good way to shed light on the effect of the continuum is to compare level schemes of mirror nuclei involving a bound and an unbound nucleus. The asymmetries observed between the mirror nuclei, the so-called Thomas-Ehrman shifts [6], can be used to single out the role of nucleon-nucleon interaction.

An ideal case to study the effect of the continuum can be found in the mirror systems: unbound ${}_{9}^{16}F_7$ and the bound ${}^{16}_{7}N_9$ nuclei [7]. In the present work, we propose to determine the energies and widths of the unbound states in ¹⁵F and ¹⁶F using the resonant elastic scattering technique. The new measurements have the advantage to combine excellent energy resolution, high statistics and precise energy calibration that marks a leap in quality and consistency over the precedent results obtained for these nuclei. We shall use these properties to derive the proton-neutron interaction energies in the unbound 16 F nucleus and to determine the role of the continuum in changing effective interactions in mirror nuclei.

II. EXPERIMENT

The nuclei 16 F and 15 F were studied through the measurement of elastic scattering excitation functions. Elastic scattering reactions at low energies can be described by the Rutherford scattering process, but the excitation function also shows "anomalies", i.e. resonances that are related to states in the compound nucleus. The analysis of these resonances through the R-Matrix formalism [8] can be used to determine spectroscopic properties of the states, i.e. excitation energies, widths, and spins, see examples of analysis in Ref. [9, 10]. Four different beams were used in this experiment: the two radioactive beams of ¹⁵O and ¹⁴O for the study of ¹⁶F and ¹⁵F, and the two stable beams ¹⁴N and ¹⁵N for the calibrations.

Radioactive ${}^{15}O^{1+}$ ions were produced at the SPIRAL facility at GANIL through the fragmentation of a 95 AMeV ¹⁶O primary beam impinging on a thick carbon production target. They were post-accelerated by means of the CIME cyclotron up to the energy of 1.2 AMeV, the

lowest energy available at this accelerator. Intense (several nAe) stable ¹⁵N¹⁺ and molecular (¹⁴N¹⁶O)²⁺ beams came along with the radioactive beam of interest. The selection of one of these species was obtained by using a vertical betatron selection device [11] located inside the cyclotron, and by choosing the suitable magnetic rigidity of the LISE spectrometer [12] after the nuclei have traversed a 38 μ g/cm² carbon stripper foil located at the object focal point of LISE. It was possible to obtain an ¹⁵O⁶⁺ beam with an intensity of 1.0(2)x10⁶ pps and 97(1) % purity, or one of two stable beams of ¹⁵N⁶⁺ or ¹⁴N⁶⁺ with 10⁸ pps and 100 % purity.

The selected ions were sent onto a thick polypropylene $(CH_2)_n$ target in which they were stopped. Some ions underwent proton elastic scattering and the scattered protons were detected promptly to the reaction in a E(300 μ m) silicon detector that covered an angular acceptance of $\pm 1^{\circ}$ downstream the target. Resonances in the compound nucleus ${}^{16}F$ were studied through the analysis of the scattered protons spectrum obtained with the ¹⁵O beam. Stable beams of ¹⁴N and ¹⁵N were used for calibration purposes to measure the elastic scattering reactions ${}^{1}H({}^{14}N,p){}^{14}N$ and ${}^{1}H({}^{15}N,p){}^{15}N$ in the same experimental conditions. Energy calibrations and resolutions were measured by populating known resonances in the compound nucleus ^{15}O [14]: the state $J^{\pi}=3/2^+$, $E_R = 987(10) \text{ keV}, \Gamma = 3.6(7) \text{ keV}, \text{ and in the compound}$ nucleus ¹⁶O: $J^{\pi}=0^{-}$, $E_R = 668(4)$ keV, $\Gamma = 40(4)$ keV and $J^{\pi}=2^{-}$, $E_{R}=841(4)$ keV, $\Gamma=1.34(4)$ keV.

In the same manner, radioactive ¹⁴O ions were produced with the intensity of $1.9(1)\times10^5$ pps and postaccelerated to 6 AMeV. The isobaric contamination of the beam was reduced down to 0.0(1) %. Scattered protons were detected in $\Delta E(500 \ \mu m)$ -E(6 mm cooled SiLi) silicon detectors that covered an angular acceptance of $\pm 2.16^{\circ}$. Resonances in the ¹⁵F compound nucleus were studied through the analysis of the proton spectrum. A pure ¹⁴N⁶⁺ beam accelerated to 6 AMeV was used for calibrations.

The energy resolution of the measured scattered protons can be determined by the relation: $\sigma_{Lab} = \sqrt{\sigma_{det}^2 + \sigma_{\theta}^2 + \sigma_{strag}^2}$, where σ_{det} is the energy resolution of the detector that is $\sigma_{det}=9$ keV (20 keV) in the $^{15}{\rm O}$ (^14N) setting, σ_{strag} is the energy straggling in the target that is estimated to be lower than 5 keV from simulations, and σ_{θ} is the energy resolution due to the aperture $d\theta$ of the detector. In inverse kinematics it can be derived that $\sigma_{\theta} = \tan(\theta) E d\theta$. Therefore the degradation in energy resolution is minimal when $\theta = 0^{\circ}$. For this reason, and for maximizing the ratio between the nuclear and the Coulomb contribution of the differential cross-section, the scattered protons were measured at forward angles. An energy resolution of $\sigma_{Lab} = 10$ keV was measured in the case of ¹⁶F, which leads to $\sigma_{CM} \simeq 3$ keV in the center of mass, and $\sigma_{Lab} =$ 22 keV or $\sigma_{CM} \simeq 7$ keV in the case of ¹⁵F.

III. RESULTS

The measured scattered protons spectra of ${}^{1}\mathrm{H}({}^{15}\mathrm{O},\mathrm{p}){}^{15}\mathrm{O}$ and ${}^{1}\mathrm{H}({}^{14}\mathrm{O},\mathrm{p}){}^{14}\mathrm{O}$ were transformed into the center of mass excitation functions by taking into account the energy losses, the energy and angular straggling, the intrinsic energy resolution and the angular acceptance of the Si detectors. This procedure was successfully tested using the ${}^{1}H({}^{14}N,p){}^{14}N$ and ${}^{1}\mathrm{H}({}^{15}\mathrm{N},\mathrm{p}){}^{15}\mathrm{N}$ reactions (see the upper part of Fig. 1). Reactions with the carbon nuclei of the target, although very weak, were subtracted in the case of 15 F using data from Ref. [13], and neglected in the other systems. The incident energies in CM are 1.15 MeV and 5.6 MeV respectively. As the lowest excited states in 15 O and 14 O lie above 5.1 MeV, inelastic scattering do not contribute to the reaction with ¹⁴O, and is expected to be negligible in the case of 15 O.

The spectra corresponding to 16 F and 15 F are shown in the lower part of Fig.1. They were fitted using the R-matrix formalism with the code Anarki [8]. The shape and height of the peaks are used to derive the energy, J^{π} and width of the resonances. The uniqueness of the solution was controlled carefully. Two broad resonances are found at S_p=-1.31(1) MeV, Γ_R =853(146) keV, J^{π}=1/2⁺ and $E_R=2.78(1)$ MeV, $\Gamma_R=311(10)$ keV, $J^{\pi}=5/2^+$ in ¹⁵F. Energies and widths of these resonances are consistent with previous results having larger uncertainties [16]. Three resonances corresponding to the 0^{-} , 1^{-} and 2^{-} states in ¹⁶F were identified. Their energy and width are given in Table I. A proton separation energy $S_p = 534\,\pm\,5$ keV was obtained, in agreement with the value $S_p = -536 \pm 8$ keV recommended both in the compilation [14] and the recent measurement $S_p = -535 \text{ keV}$ [13]. Conversely, the observed width of the 1⁻ resonance, 70 \pm 5 keV, differs significantly with the recommended value of < 40 keV or with the recent experimental value of 103 \pm 12 keV [13], and is in good agreement with the most recent measurement of 87 ± 16 keV [15]. New recommended weighted mean values are proposed in Table I for the three resonances, while the properties of the $J^{\pi}=3^{-1}$ state are taken from Ref. [13]. The measured widths Γ_p^{exp} of resonances are related to the spectroscopic factors C²S through the relation $\Gamma_{exp} = C^2 S \Gamma_{sp}$, where Γ_{sp} are the calculated single-particle widths [13]. As shown in Table I, the measured spectroscopic factors of the lowlying states in 16 F are all close to 1. It is also the case in the mirror nucleus 16 N [19, 21].

A recent publication [20] reported very precise predictions of the 16 F low-lying states widths using charge symmetry of strong interaction and Woods-Saxon potentials. A 30 % disagreement is observed between these predictions and our very accurate experimental results. It suggests that a larger value of the radius should be used in the potential. As shown in Fig. 6 of Ref. [20], a value of 3.6 fm gives a much better agreement.

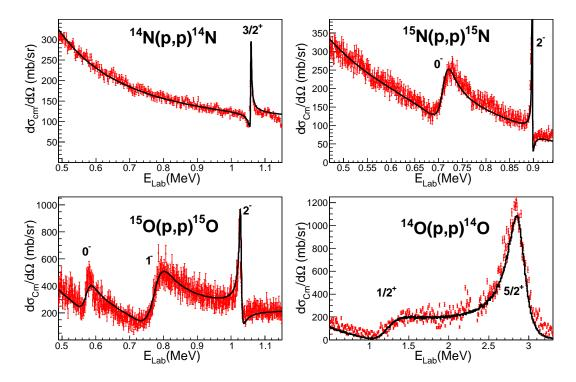


FIG. 1: Measured excitation functions of proton resonant elastic scattering on the ¹⁴N, ¹⁵N, ¹⁵O and ¹⁴O nuclei. The differential cross sections measured at 180° in the CM are shown as a function of the laboratory energy E_{Lab} . Several resonances in the compound nuclei ¹⁵O, ¹⁶O, ¹⁶F and ¹⁵F can be observed. The lines are results of the R-matrix calculations using the parameters from Ref. [14] for the ¹⁵O and ¹⁶O nuclei, from Table I for the ¹⁶F nucleus, and from this work for the two resonances observed in ¹⁵F.

TABLE I: Measured energies, widths and deduced spectroscopic factors C^2S for the low-lying states in ¹⁶F. The new recommended separation energy is $S_p = -535 \pm 5$ keV. The spectroscopic factors are calculated using the method proposed in Ref [13].

Compilation ref [14]			Ref [13]		Ref [15]	This work		New Recommended		
E_x (keV)	J^{π}	$\Gamma_p \; (\text{keV})$	$E_x (keV)$	$\Gamma_p \; (\text{keV})$	$\Gamma_p \; (\text{keV})$	$E_x(keV)$	$\Gamma_p \; (\text{keV})$	$E_x(keV)$	$\Gamma_p \; (\text{keV})$	C^2S
0	0^{-}	40 ± 20	0	22.8 ± 14.4	18 ± 16	0	25 ± 5	0	25.6 ± 4.6	1.1(2)
193 ± 6	1^{-}	< 40	187 ± 18	103 ± 12	87 ± 16	198 ± 10	70 ± 5	194 ± 5	76 ± 5	0.91(8)
$424~\pm~5$	2^{-}	40 ± 30	416 ± 20	4.0 ± 2.5	16 ± 16	425 ± 2	6 ± 3	424.8 ± 1.9	5.0 ± 2.0	1.2(5)
721 ± 4	3^{-}	< 15	722 ± 16	15.1 ± 6.7	12 ± 16			721 ± 4	15.1 ± 6.7	1.0(5)

IV. INTERPRETATION

The comparison of the two level schemes of the mirror nuclei 16 N and 16 F is shown in Fig. 2. Large differences can be observed: the ground state of 16 F has 0^- while that of 16 N has 2^- , and the two 0^- and 1^- states are down shifted in energy relatively to the other states by more than 500 keV.

In these odd-odd nuclei, a good approach is to use a core plus two nucleons model. The first excited states of the $_{7}^{16}N_{9}$ nucleus can be well described using a single-particle description with a closed core of ^{14}C plus a deeply bound proton in the $1p_{1/2}$ orbital ($S_p(^{15}N)=+10.2 \text{ MeV}$) plus a neutron in the $2s_{1/2}$ orbital ($S_n(^{15}C)=+1.22 \text{ MeV}$), leading to $J^{\pi}=0^{-}, 1^{-}$ states, or plus a neutron in the $1d_{5/2}$ orbital ($S_n(^{15}C^*)=+0.48 \text{ MeV}$), lead-

ing to $J^{\pi}=2^{-}, 3^{-}$ states (see Fig. 2). In the same way, $(0,1)^{-}$ and $(2,3)^{-}$ states in ¹⁶F can be described as a ¹⁴O core plus a neutron in the $1p_{1/2}$ orbital $(S_n(^{15}0)=+13.22 \text{ MeV})$ plus a proton in the $2s_{1/2}$ orbital $(S_p(^{15}F)=-1.31 \text{ MeV})$ or plus a proton in the $1d_{5/2}$ orbital $(S_p(^{15}F^*)=-2.78 \text{ MeV})$. This simplified single particle view is justified as the spectroscopic factor values of the systems $(^{15}N = ^{14}C + p)$, $(^{15}F = ^{14}O + p)$ and $(^{15}C=^{14}C + n)$ are close to unity [14, 16, 17]. In this framework, the experimental neutron-proton (n-p) *effective* interactions elements in ¹⁶N, labeled $\text{Int}_{^{16}N}^{enp}$ (J), can be extracted from the experimental binding energies (BE) as in Ref. [18]:

$$Int_{^{16}N}^{exp}(J) = BE(^{16}N)_J - BE(^{16}N_{free})_J$$

In this expression $BE(^{16}N_{free})$ corresponds to the bind-

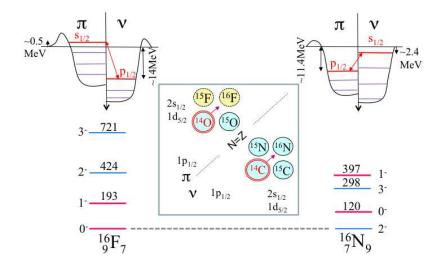


FIG. 2: Schematic view of the valence proton (π) and neutron (ν) orbits involved in the mirror systems ${}_{9}^{16}F_7$ and ${}_{7}^{16}N_9$ on top of the ${}_{8}^{14}O_6$ and ${}_{6}^{14}C_8$ core nuclei. The major difference between these two systems is that the proton $2s_{1/2}$ or $1d_{5/2}$ (not shown) orbits are unbound in ${}_{9}^{16}F_7$. The level schemes of the two mirror nuclei differ significantly, as shown in the bottom part of the figure.

ing energy of the ¹⁴C+1p+1n system without residual interaction between the proton and the neutron. In the case of the $J^{\pi}=0^{-}$ and 1^{-} states:

$$BE(^{16}N_{free}) = BE(^{14}C)_{0+} + BE(\pi 1p_{1/2}) + BE(\nu 2s_{1/2})$$

where

$$BE(\pi 1p_{1/2}) = BE(^{15}N)_{1/2^{-}} - BE(^{14}C)_{0^{+}}$$
$$BE(\nu 2s_{1/2}) = BE(^{15}C)_{1/2^{+}} - BE(^{14}C)_{0^{+}}$$

Combining these equations, we obtain:

$$BE(^{16}N_{\rm free}) = BE(^{15}C)_{1/2^+} + BE(^{15}N)_{1/2^-} - BE(^{14}C)_{0^+}$$

The same method has been also applied to obtain the $J^{\pi}=2^{-}, 3^{-}$ states originating from the n-p coupling $\pi 1p_{1/2} \otimes \nu 1d_{5/2}$. The obtained experimental n-p interaction energies $\mathrm{Int}_{16_N}^{exp}$ and $\mathrm{Int}_{16_F}^{exp}$ are given in Table II. While the effective interactions of the $J^{\pi}=0^{-},1^{-}$ states differ by as much as 40% in the mirror systems, the interaction energies of the $J^{\pi}=2^{-},3^{-}$ states differ only by 10%, despite the fact that the proton $1d_{5/2}$ orbit is less bound than the $2s_{1/2}$ one by about 1.5 MeV.

Hereafter, we show that these changes of n-p effective interactions can be explained by the effect of the coupling with continuum which leads both to a change in the spatial overlap of the neutron and proton wave functions and in the Coulomb electrostatic energy. Since the n-p effective interaction energies (0.5-2 MeV) are much smaller than the mean nuclear potential energy (≈ 50 MeV), we use the approximation that proton and neutron radial wave functions $u_p(r, J)$ and $u_n(r, J)$ can be calculated by neglecting the n-p interaction, and by solving the TABLE II: Experimental proton-neutron interaction energies, $\operatorname{Int}_{16_N}^{exp}$ and $\operatorname{Int}_{16_F}^{exp}$, derived for the $J^{\pi} = 0^-, 1^- [1p_{1/2} \otimes 2s_{1/2}]$ and $J^{\pi} = 2^-, 3^- [1p_{1/2} \otimes 1d_{5/2}]$ states in ¹⁶N and ¹⁶F. Calculated interaction energies $\operatorname{Int}_{16_F}^{over}$ and $\operatorname{Int}_{16_F}^{over+C}$ are based on the interactions derived for ¹⁶N to which the effects of the change in wave functions overlaps (over) between mirror nuclei and the change in Coulomb (over+C) energy have been added (see text for details).

State (J)	$\operatorname{Int}_{16N}^{exp}$	$\operatorname{Int}_{^{16}F}^{over}$	$\operatorname{Int}_{16}^{over+C}$	$\operatorname{Int}_{^{16}F}^{exp}$
0-	-1.151	-0.943	-0.775	-0.775
1-	-0.874	-0.716	-0.581	-0.577
2^{-}	-2.011	-2.031	-1.842	-1.829
3-	-1.713	-1.730	-1.574	-1.523

Schrödinger equation in Woods-Saxon nuclear potentials whose depths have been adjusted to reproduce the observed neutron or proton binding energies for the states in ¹⁶N and ¹⁶F. Results as shown Fig. 3. Wave functions are quasi-identical between ¹⁶F (full lines) and ¹⁶N (dashed lines) except for the $2s_{1/2}$ wave functions. Using a schematic zero-range $v_J^{pn} = a_J \delta(\mathbf{r}_p - \mathbf{r}_n)$ interaction, the n-p interaction $\operatorname{Int}^{over}(J)$ is [22]:

$$Int^{over}(J) = \frac{a_J}{4\pi} \int_0^\infty \frac{1}{r^2} [u_p(r,J)u_n(r,J)]^2 dr \quad (1)$$

where a_J contains the strength of the n-p nuclear interaction. As the zero-range delta function is only a crude approximation of the nuclear force, the a_J coefficients have been adjusted to equate the calculated and experimental $(Int_{^{16}N}^{exp}(J))$ interaction energies in ^{16}N . By virtue of the charge symmetry of nuclear forces, the same a_J coefficients should be used to calculate the interaction energies

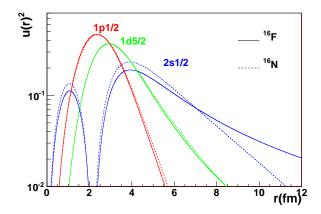


FIG. 3: (colors online) Calculated $1p_{1/2}$, $1d_{5/2}$ and $2s_{1/2}$ single particle radial wave functions $u_n(r)$ and $u_p(r)$ (see text) for ¹⁶N (dashed lines) and ¹⁶F (full lines). For the scattering states, the unbound proton wave function in the region between r=0 and r=16 fm is renormalized to 1 in order to have the proton inside the nucleus before it decays. The $2s_{1/2}$ wave function of the unbound proton in ¹⁶F is more spatially spread than it is for the bound neutron in ¹⁶N, contrary to the $1d_{5/2}$ unbound proton wave function that is retained inside the nucleus by the centrifugal barrier.

 $Int_{^{16}F}^{over}(J)$ in ^{16}F . Comparison between experimental and calculated interaction energies given in Table II deserve several important remarks. Firstly, the $Int_{16F}^{over}(2,3)$ values are similar to those in the mirror system $\operatorname{Int}_{16N}^{exp}(2,3)$. This can be explained by the fact that the unbound proton and bound neutron $1d_{5/2}$ wave functions are similar in the mirror systems (see Fig. 3). This is due to the high $\ell=2$ centrifugal barrier of ≈ 3 MeV and Coulomb barrier of ≈ 3 MeV that prevent the unbound proton in 16 F to couple strongly with the continuum. This is also confirmed with the very narrow measured widths of 5 keV and 15 keV of the 2^- and 3^- states. Secondly, the calculated $\operatorname{Int}_{{}^{16}F}^{over}(0,1)$ values, built on the $2s_{1/2}$ \otimes $1p_{1/2}$ coupling, are intermediate between the experimental values of ¹⁶N and ¹⁶F. As $\ell=0$ protons (from $2s_{1/2}$) in ¹⁶F do not encounter any centrifugal barrier, their radial wave function is more extended, as shown in Fig. 3. Consequently the overlap between the wave functions of the $2s_{1/2}$ unbound proton and the deeply bound $1p_{1/2}$ neutron is reduced. Thirdly, as the $\operatorname{Int}_{16}^{over}(J)$ values differ from the experimental $\operatorname{Int}_{16}^{exp}(J)$ values, an additional effect is required to understand the differences.

While the change in Coulomb energy between two isotopes can be usually neglected for bound states, the apparent radial extension of the wave function of an unbound state can be larger than that of a bound state, leading to a change in Coulomb electrostatic energy $E_c(J)$. In the case of ¹⁶F, the interaction energy should therefore be rewritten for each state J. As for the J=0,1 states it writes:

$$Int_{^{16}F}^{over+C}(J) = Int_{^{16}F}^{over}(J) + E_{c}(^{16}F(J)) - E_{c}(^{15}F)_{1/2^{+}}$$

Coulomb energies are determined by using the following relation between the charge distribution $\rho(r)$ of the core ¹⁴O nucleus with $Z_{core}=8$ and a single proton in the $2s_{1/2}$ or $1d_{5/2}$ orbit having radial wave functions $u_p(r, J)$:

$$E_c(J) = \frac{Z_{core}}{4\pi\epsilon_0} \int_0^\infty \frac{\rho(r)u_p(r,J)^2}{r} dr$$
(2)

To give an example, it is found that $E_c({}^{16}F(0^-)) - E_c({}^{15}F)_{1/2^+} = 168 \ keV$. By applying this Coulomb energy correction as well as the one due to the change in wave functions overlaps between mirror nuclei, it is found that the calculated $\operatorname{Int}_{{}^{16}F}^{over+C}(J)$ and experimental $\operatorname{Int}_{{}^{16}F}^{exp}(J)$ interaction energies are very similar, as shown in Table II. This suggests that differences in the protonneutron interaction energies between the two mirror nuclei are very well accounted for by these two combined effects, the amplitude of which sensitively depends on the energy and angular momentum of the states under study.

Our results agree very well with those obtained by Ogawa et al. [7] where the mirror system ${}^{16}\text{F}{}^{-16}\text{N}$ was studied using different model which is based on one particle plus one hole on top of the ${}^{16}\text{O}$ inert core, the residual interaction being calculated with the M3Y interaction and single-particle wave functions obtained under the Woods-Saxon plus Coulomb potential. Compared to this work, our model is even simpler and explains perfectly the observed differences between the two mirror nuclei. This good agreement and the simplicity of our model makes this system a particularly interesting textbook case for understanding the effect coupling to continuum on effective nuclear forces and subsequent shell reordering.

As a warning, we would like to add that in our simplified approach, the effects of nuclear correlations to derive the effective nuclear forces in the A=16 mirror nuclei have been neglected. We consider that this assumption is reasonable due to the fact that correlations should be at the first order similar in the two mirror nuclei. We expect that the implementation of nuclear correlations will slightly change the intensity of the derived effective interactions, but this change would be similar in the two mirror nuclei. The role of correlations certainly deserves a dedicated treatment that goes beyond the scope of the present work.

V. CONCLUSION

The $1/2^+$, $5/2^+$ and 0^- , 1^- , 2^- resonant states were studied in the ¹⁵F and ¹⁶F nuclei, respectively, with unprecedented energy accuracy and resolution by means of proton elastic scattering reactions in inverse kinematics. Experimental energies were used to deduce that the effective proton-neutron interactions between the mirror nuclei differ by as much as 40% for the $J^{\pi}=0^-,1^-$ states and by only 10% for the $J^{\pi}=2^-,3^-$ states, although the latter states lie at higher energy in the continuum. We demonstrate that these features are well explained by the effect of the presence of the proton wave functions in the continuum that reduces proton and neutron radial overlaps and induces significant changes in Coulomb energy. This mirror system is ideal to test models in which the role of the continuum is or will be implemented, such as in *ab initio* no-core shell model [23], coupled cluster approach [24], or shell model approaches [1, 25]. A correct treatment of continuum is required for predicting the location of drip-lines, modeling weakly bound nuclei such as halo nuclei and predicting resonant states of astrophysical importance for X-ray bursters and for the r-process nucleosynthesis.

- N. Michel, W. Nazarewicz, M. Płoszajczak and T. Vertse, J. Phys. G 36, 013101 (2009).
- [2] N. Michel, W. Nazarewicz and M. Płoszajczak, Nucl. Phys. A 794, 1 (2007);
- J. Okołowicz, M. Płoszajczak and W. Nazarewicz, Prog. Theor. Phys. Supplement **196**, 230 (2012).
- [3] J. Dobaczewski, N. Michel, W. Nazarewicz, M. Płoszajczak and J. Rotureau, Prog. Part. Nucl. Phys. 59, 432 (2007).
- [4] C. Forssén, G. Hagen, M. Hjorth-Jensen, W. Nazarewicz and J. Rotureau, Physica Scripta T 152, 014022 (2013).
- [5] H. Herndl et al., Phys. Rev. C 52, 1078 (1995).
- [6] R.G. Thomas, Phys. Rev. 88, 1109 (1952);
 J.B. Ehrman, Phys. Rev. 81, 412 (1951).
- [7] K. Ogawa, H. Nakada, S. Hino and R. Motegi, Phys. Lett. B 464, 157 (1999).
- [8] E. Berthoumieux *et al.*, Nucl. Instr. and Meth. B 55, 136 (1998).
- [9] F. de Oliveira Santos *et al.*, Eur. Phys. J. A 24, 237 (2005).
- [10] M. Assie *et al.*, Phys. Let. B **712**, 198 (2012).
- [11] P. Bertrand *et al.*, 17th International Conf. on Cyclotrons and their applications, Tokyo (2004).
- [12] R. Anne *et al.*, Nucl. Instr. and Meth. A **257**, 215 (1987).
- [13] D.W. Lee *et al.*, Phys. Rev. C **76**, 024314 (2007).

Acknowledgments

We thank the GANIL crew for delivering the radioactive beams. We thank B. Bastin, C. Bertulani, P. Descouvemont, M. Dufour, F. Nowacky and P. Van Isacker for fruitful discussions. This work has been supported by the European Community FP6 - Structuring the ERA - Integrated Infrastructure Initiative- contract EURONS n RII3-CT-2004-506065, the IN2P3-IFIN-HH No. 03-33, the IN2P3-ASCR LEA NuAG and partially through FUSTIPEN (French-U.S. Theory Institute for Physics with Exotic Nuclei) under DOE grant number DE-FG02-10ER41700.

- [14] F. Ajzenberg-Selove, Nucl. Phys. A 360, 1 (1981); D.R.
 Tilley, H.R. Weller and C.M. Cheves, Nucl. Phys. A 564, 1 (1993); G.Audi *et al.*, Nucl. Phys. A 729, 337 (2003).
- [15] H. Fujita *et al.*, Phys. Rev. C **79**, 024314 (2009)
- [16] V. Z. Goldberg *et al.*, Phys. Rev. C **69**, 031302(R) (2004);
 F. Q. Guo *et al.*, Phys. Rev. C **72**, 034312 (2005).
- [17] J.D. Goss *et al.*, Phys. Rev. C **12**, 1730 (1975).
- [18] A. Lepailleur *et al.*, Phys. Rev. Lett. **110**, 082502 (2013).
- [19] D.W. Bardayan *et al.*, Phys. Rev. C 78, 052801(R) (2008).
- [20] Z.D. Wu $et\ al.,$ Accepted in Phys. Rev. C (2014).
- [21] B. Guo et al., Phys. Rev. C 89, 012801(R) (2014).
- [22] K.L.G. Heyde, The Nucler Shell Model, Springer-Verlag Berlin Heidelberg, 1994.
- [23] P. Navràtil, S. Quaglioni, I. Stetcu and B.R. Barrett, J. Phys. G 36, 083101 (2009);
 S. Baroni, P. Navratil and S. Quaglioni, arXiv:1301.3450;
 G. Papadimitriou, J. Rotureau, N. Michel, M. Ploszajczak and B.R. Barrett, arXiv:1301.7140.
- [24] G. Hagen, T. Papenbrock, D.J. Dean and M. Hjorth-Jensen, Phys. Rev. C 82, 034330 (2010);
 G. Hagen, M. Hjorth-Jensen, G. R. Jansen, R. Machleidt and T. Papenbrock, Phys. Rev. Lett. 109, 032502 (2012).
- [25] A. Signoracci, B.A. Brown and M. Hjorth-Jensen, Phys. Rev. C 83, 024315 (2011).