Southern Massive Stars at High Angular Resolution: Observational Campaign and Companion Detection

H. Sana^{1,2}, J.-B. Le Bouquin^{3,4}, S. Lacour⁵, J.-P. Berger⁶, G. Duvert^{3,4}, L. Gauchet⁵, B. Norris⁷, J. Olofsson⁸, D. Pickel⁵, G. Zins^{3,4}, O. Absil^{9,16}, A. de Koter^{10,11}, K. Kratter^{12,13}, O. Schnurr¹⁴, H. Zinnecker¹⁵

ABSTRACT

Multiplicity is one of the most fundamental observable properties of massive O-type stars and offers a promising way to discriminate between massive star formation theories. Nevertheless, companions at separations between 1 and 100 milli-arcsec (mas) remain mostly unknown due to intrinsic observational limitations. At a typical distance of 2 kpc, this corresponds to projected physical separations of 2-200 AU. The Southern MAssive Stars at High angular resolution survey (SMaSH+) was designed to fill this gap by providing the first systematic interferometric survey of Galactic massive stars. We observed 117 O-type stars with VLTI/PIONIER and 162 O-type stars with NACO/SAM, respectively probing the separation ranges 1-45 and 30-250 mas and brightness contrasts of $\Delta H < 4$ and $\Delta H < 5$. Taking advantage of NACO's field-of-view, we further uniformly searched for visual companions in an 8"-radius down to $\Delta H = 8$. This paper describes the observations and data analysis, reports the discovery of almost 200 new companions in the separation range from 1 mas to 8" and presents the catalog of detections, including the first resolved measurements of over a dozen known long-period spectroscopic binaries.

Excluding known runaway stars for which no companions are detected, 96 objects in our main sample ($\delta < 0^{\circ}$; H < 7.5) were observed both with PIONIER and NACO/SAM. The fraction of these stars with at least one resolved companion within 200 mas is 0.53. Accounting for known but unresolved spectroscopic or eclipsing companions, the multiplicity fraction at separation $\rho < 8''$ increases to $f_{\rm m} = 0.91 \pm 0.03$. The fraction of luminosity class V stars that have a bound companion reaches 100% at 30 mas while their average number of physically connected companions within 8" is $f_{\rm c} = 2.2 \pm 0.3$. This demonstrates that massive stars form nearly exclusively in multiple systems. The nine non-thermal radio emitters observed by SMaSH+ are all resolved, including the newly discovered pairs HD 168112 and CPD-47°2963. This lends strong support to the universality of the wind-wind collision scenario to explain the non-thermal emission from O-type stars.

Subject headings: binaries: visual – stars: early-type – stars: imaging – techniques: high angular resolution – techniques: interferometric – surveys

 $^{^1{\}rm European}$ Space Agency / Space Telescope Science Institute, 3700 San Martin Drive, Baltimore, MD 21218, United States

²E-mail: hsana@stsci.edu

 $^{^3{\}rm Univ.}$ Grenoble Alpes, IPAG, F-38000 Grenoble, France

⁴CNRS, IPAG, F-38000 Grenoble, France

⁵LESIA, Observatoire de Paris, CNRS, UPMC, Université Paris-Diderot, Paris Sciences et Lettres, 5 Place Jules

Janssen, 92195 Meudon, France

 $^{^6{\}rm European}$ Southern Observatory, Schwarzschild-Str. 2, 85748 Garching bei München, Germany

⁷Sydney Institute for Astronomy, Institute for Photonics and Optical Science, School of Physics, University of Sydney, NSW 2006, Australia

⁸Max-Planck-Institut für Astronomie, Koenigstuhl 17, 69117 Heidelberg, Germany

⁹Département d'Astrophysique, Géophysique et

1. Introduction

One of the most striking properties of massive stars is their high degree of multiplicity. In clusters and associations, 75% of the O-type objects have at least one companion detected either through spectroscopy or through imaging techniques (Mason et al. 2009). This rate has not been corrected for observational biases so that the true multiplicity fraction might very well come close to 100%. Typically, the detected companions have a mass 1 to 5 times smaller than the primary mass and are mostly O and B stars. We can thus postulate that the typical end product of massive star formation is not a single star but a multiple system, with at least one and possibly several massive companions (e.g. Kratter & Matzner 2006; Krumholz 2012). The properties of the binary population, for example the period and mass ratio distributions, can then serve as a useful diagnostics to discriminate between different formation models. Different massive star formation theories do indeed have different expectations for multiplicity properties (for recent reviews, see Zinnecker & Yorke 2007; Tan et al. 2014). Unfortunately, observations have so far failed to provide a comprehensive view of the O star multiplicity over the full separation range relevant for massive star formation and evolution, leaving us with a strongly biased view towards tight (physical separation d < 1 AU) and wide $(d > 10^3 \text{ AU})$ companions.

Binary detection through spectroscopy is typically limited to systems with mass ratios M_1/M_2 up to 5 to 15 (for double- and single-lined binaries respectively) and to separations up to a few AU

(corresponding to periods of about 1 yr). Most imaging techniques suffer from a brightness contrast vs. separation bias (Turner et al. 2008; Sana & Evans 2011) which limits the detection of moderate brightness companions to separations larger than several 0.1" at best. Separations below 0.1" have most successfully been probed through various flavors of interferometry, such as speckle, aperture masking and long baseline interferometry, although very few observations have been able to probe the regime of highest contrasts (Δ mag > 2) and closest angular separations (ρ < 75 mas; for a review, see Sana & Evans 2011).

This paper introduces the Southern MAssive Stars at High angular resolution survey (SMaSH+), an interferometric survey of over 100 Galactic O-type stars designed to systematically explore the separation range between 1 and 200 mas. The Sparse Aperture Masking mode (SAM, Lacour et al. 2011b) of NACO at the Very Large Telescope (VLT) has allowed us to resolve massive binaries with separations in the range of 30-250 mas (e.g. Sana et al. 2012a). Angular separations smaller than 30 mas require the use of long baseline interferometry. Until now, it has been impossible to observe a sufficiently large sample because of the low magnitude limit, restricting the number of observable objects, and because of the typically large execution time needed to achieve a reasonable detection rate, i.e. to sufficiently cover the uv plane (Sana & Le Bouquin 2010). The advent of the four beam combiner PIONIER (Le Bouquin et al. 2011) at the VLT Interferometer (VLTI, Haguenauer et al. 2008, 2010), that combines the light of four telescopes, critically changed the situation, by opening the 1-45 mas angular resolution window to a survey approach.

In this paper, we report on the first observational results of our survey. Bias correction and detailed theoretical implications will be addressed in subsequent papers in this series. This paper is organized as follows. Section 2 describes the sample selection, observational campaign and instrumental setups. Section 3 presents the data analysis and binary detection algorithms. The SMaSH+constraints on the multiplicity properties of our sample stars are presented in Sect. 4. Section 5 discusses our results and Sect. 6 summarizes our main findings. Finally, Appendix A and B compile notes on individual objects and provide find-

Océanographie, Université de Liège, 17 Allée du Six Août, 4000 Liège, Belgium

¹⁰ Astrophysical Institute Anton Pannekoek, Universiteit van Amsterdam, Science Park 904, 1098XH Amsterdam, The Netherlands

 $^{^{11} {\}rm Instituut}$ voor Sterrenkunde, Universiteit Leuven, Celestijnenlaan 200 D, 3001, Leuven, Belgium

¹²Hubble Fellow, JILA, 440 UCB, University of Colorado, Boulder, CO 80309-0440, United States

¹³Steward Observatory / Dept. of Astronomy, University of Arizona, 933 N Cherry Ave, Tucson, AZ, 85721

 $^{^{14} {\}rm Leibniz}$ -Institut für Astrophysik Potsdam, An der Sternwarte 16, 14482 Potsdam, Germany

¹⁵Deutsches SOFIA Institute, SOFIA Science Center, NASA Ames Research Center, M.S, N232-12, Moffett Field CA 94035, United States

 $^{^{16}{}m F.R.S.-FNRS}$ Research Associate

ing charts for systems with more than three companions detected in the NACO field-of-view.

2. Observations

2.1. Observational sample

The sample selection has been driven by the need to observe a sufficiently large number of O stars to derive meaningful statistical constraints and by the observational constraints imposed by PIONIER. The size of the sample defines the precision at which one will constrain the multiplicity rate. The statistical uncertainty (σ_{f_m}) on the measured multiplicity fraction (f_m) in the considered range depends both on f_m and on the sample size N (Sana et al. 2009). It is given by

$$\sigma_{f_m}(f_m, N) = \sqrt{f_m(1 - f_m)/N}.$$
 (1)

For a given sample size, σ_{f_m} peaks at $f_{\rm m}=0.5$, so that $\sigma_{f_m}(f_{\rm m},N) \leq \sigma_{f_m}(0.5,N)$. Observing a sample of N=100 is thus required to obtain a precision of $\sigma_{f_m} < 0.05$ for any $f_{\rm m}$.

Following PIONIER observational constraints, the SMaSH+ survey has been designed as a magnitude- and declination-limited survey. The practical limiting magnitude of PIONIER in its small spectral dispersion mode is H = 7.5. The limiting magnitude from the fast guiding systems of the auxiliary telescopes (STRAP) allowing for a proper injection of the beams into the instruments fibers is V = 11. The practical range of accessible declinations ($\delta < 0^{\circ}$) is limited by observability constraints of the auxiliary telescopes in the intermediate and large configurations. The Galactic O Star Catalog (GOSC-v2, Sota et al. 2008) lists 147 O-type stars fulfilling these criteria. Rejecting the Orion stars that have already been observed by the VLTI (Grellmann et al. 2013), we are left with 138 possible targets. Twelve of these are flagged as runaway stars in the GOSC and are handled separately from the main target list.

Tables 1 and 2 list the properties of stars in our main list of targets and in the runaway list. Columns 1 and 2 indicate whether the object has been observed with PIONIER and NACO. Columns 3 and 4 provide the main identifier used in our survey (HD number if available, BD/CPD identifiers otherwise) and alternative names commonly used in the literature. Columns 5 to 12

indicate the spectral classification, coordinates (J2000.0), H-, Ks- and V-band magnitudes.

The bulk of the SMaSH+ observations has been obtained in the course of a European Southern Observatory (ESO) large program (189.C-0644) which was granted 20 VLTI nights over the period April 2012 – March 2013 and three NACO/SAM nights in June 2013. The NACO observations are complemented by a 2011 pilot program and additional programs in 2012 and 2013 for a total of 13 VLT/UT4 nights (see Table 4 for an overview). Thirteen stars have further been observed as backup targets of various PIONIER runs from Dec 2013 to Aug 2014. All in all, 102 stars (81%) from our main target list have been observed with PIONIER and 120 (95%) with NACO/SAM. 96 stars (76%) have both PIONIER and NACO/SAM observations and only the runaway star HD 157857 has not been observed. Figures 1 and 2 provide an overview of the distributions of spectral sub-types, luminosity classes and magnitudes for the stars in our main sample.

We also observed 37 O stars outside our main list of targets. Table 3 summarizes the main properties of the supplementary targets in a format identical to that of Table 1. These supplementary targets are either northern stars, stars just above our magnitude cutoff, or stars taken from the GOSC-v2 supplements. Among these additional stars, BN Gem is a known runaway that has H and V magnitudes within our magnitude limits but is a Northern star. We list it along with the other runaway objects in Table 2. In total, we observed 174 different stars. 162 have NACO observations and 117 have PIONIER ones. 105 stars have both types of observations.

2.2. Observational biases

As a consequence of our magnitude-limited approach, our sample contains several built-in biases. While it is not our intent to perform detailed bias corrections in this initial paper, we describe here several aspects that need to be kept in mind while directly interpreting the observational results of the SMASH+ survey.

As for all magnitude-limited surveys, the brightness selection criterion favors nearby stars as well as intrinsically brighter objects. We used the absolute H-band magnitude of O stars listed

in Martins & Plez (2006) to estimate the maximum distance at which an isolated O star can be located for its apparent magnitude to be brighter than our cut-off of H=7.5. Neglecting the effect of extinction, Fig. 3 shows the obtained maximum distances as a function of spectral sub-type for the various luminosity classes considered in Martins & Plez (2006). Early-type O dwarfs can be located up to 3.3 kpc away, while late-type O dwarfs need to be closer than 1.5 kpc to belong to our sample. Early- and late-type giants need to be at a distance of 3.8 and 2.5 kpc at the most while supergiants may reside up to 4.2 kpc away. Extinction will probably not affect these distance estimates by much more than a few 100 pc given that its effect in the H-band is rather limited.

The GOSC catalog is complete down to B=8, roughly corresponding to V=8.3 and H=9.0 in the absence of reddening. Our initial target list is thus dominated by our magnitude cut-off at H=7.5, but for stars that have a B-band extinction larger than 1.5 mag. GOSC further does not contain many stars more distant than the Carina nebula, i.e. more than $\approx 3-3.5$ kpc away. In that sense the sample of supergiants and, to some extent, the sample of giant stars, are more reminiscent of a volume limited sample.

Close to the magnitude cut-off, our approach also favors multiple objects which receive an apparent brightness boost through their unresolved companions, while similar isolated objects may have been left out of the sample, falling short of the magnitude cut-off (for further discussion of the effects of magnitude cutoff on the measured binary fraction, see Sana et al. 2013b). Equal brightness binaries can be observed up to a distance larger by 600 pc compared to distances shown in Fig. 3.

Because of the effects described above, our sample contains a larger fraction of supergiants, a larger fraction of hot stars and a larger fraction of multiple systems than a distance limited sample would. The first two effects can be mitigated by discussing our observational results as a function of spectral type and luminosity class. Given proper bias corrections, the latter aspect may be viewed as advantageous as it implies that telescope time is spent on objects that we have more chance to resolve as multiple.

2.3. Long baseline interferometry

2.3.1. Observational setup and calibration

All long baseline interferometric data were obtained with the PIONIER combiner (Le Bouquin et al. 2011, 2012) and the four auxiliary telescopes of the VLTI. We used the widest configurations offered by the auxiliary telescopes: A0-K0-GI-I1 in period P89 (Apr - Sep 2012) and A0-K0-GI-I3 in period P90 (Oct 2012 - Mar 2013). Data were dispersed over three spectral channels across the H band (1.50 - 1.80 μ m), providing a spectral resolving power of $R \approx 15$. As discussed in Sect. 2.3.2, this is the best compromise between sensitivity and the size of the interferometric field-of-view (FOV).

Data were reduced and calibrated with the pndrs package described in Le Bouquin et al. (2011). Each observation block (OB) provides five consecutive files within a few minutes. Each file contains six squared visibilities V^2 and four phase closures ϕ dispersed over the three spectral channels. Whenever possible, the five files were averaged together to reduce the final amount of data to be analyzed and to increase the signal-to-noise ratio. The statistical uncertainties typically range from 0.5 to 10 degrees for the phase closures and 2.5 to 20% for the squared visibilities, depending on target brightness and atmospheric conditions.

Each observation sequence of one of our SMaSH+ targets was immediately followed by the observation of a calibration star in order to master the instrumental and atmospheric response. Le Bouquin et al. (2012) have shown that this calibration star should be chosen close to the science object both in terms of position (within a few degrees) and magnitude (within $\pm 1.5 \,\mathrm{mag}$). We were unable to use the pre-computed JMMC Stellar Diameters Catalog (JSDC¹) to look for calibration stars as this catalog only contains a suitable calibrator density down to a magnitude $H \approx 6$. Instead we used the tool SearchCal² in its FAINT mode (Bonneau et al. 2011) to identify at least one suitable calibration star within a radius of 3° of each object observed within our sample.

Most of our objects are grouped into clusters in the sky. Consequently the instrumental response

¹http://www.jmmc.fr/catalogue_jsdc

 $^{^2 \}rm http://www.jmmc.fr/searchcal$

could be cross-checked between various calibration stars. This allowed us to unveil a few previously unknown binaries among the calibration stars. These have been reported to the bad calibrator list³ maintained by the IAU and the Jean Marie Mariotti Center⁴. We estimated the typical calibration accuracy to be 1.5° for the phase closures and 5% for the squared visibilities.

A critical point for the final accuracy on the binary separation is the calibration of the effective wavelengths. In PIONIER this calibration is performed routinely in the course of the observation using the optical path modulation as a Fourier transform spectrometer of the internal source. The typical accuracy is 2% (Le Bouquin et al. 2011). Finally, the on-the-sky orientation of PIONIER has been checked several times and is consistent with the definition of Pauls et al. (2005).

2.3.2. PIONIER field-of-view and dynamics

Long baseline interferometric observations are only sensitive to binaries in a specific range of separations, that can be approximately defined by an inner and an outer working angle. The inner working angle (IWA), i.e. the maximum angular resolution, is defined by the typical length B of the interferometric baselines and the wavelength λ of the observations:

$$IWA = \frac{\lambda}{2B} \approx 1.5 \,\text{mas.} \tag{2}$$

The spatial frequency smearing across one spectral channel induced by the low spectral resolving power $R \approx 15$ of the PIONIER observations is the main limiting factor for the outer working angle (OWA):

OWA =
$$R \frac{\lambda}{R} \approx 45 \,\mathrm{mas}.$$
 (3)

We checked that neither the temporal averaging over several minutes nor the spatial frequency smearing over the telescope pupil impact the expected OWA. Contrary to the IWA, the OWA is not a hard limit. Pairs with wider separations still leave a strong signature in the interferometric observables. However, estimating properly their separation and flux ratio becomes challenging. These

pairs are better studied with complementary techniques, such as speckle interferometry, aperture masking or adaptive optics.

In addition, the single-mode optical fibers of PI-ONIER theoretically restrict the FOV to the Airy disk of the individual apertures. This corresponds to 180 mas when using the auxiliary telescopes. However, this limit is much less clear when considering the effect of the atmospheric turbulence. For sure, our PIONIER survey is blind to binaries with separation larger than 500 mas.

Even within the range 1.5-45 mas, the depth to which a companion can be detected depends on the relative orientation of the companion and the interferometric baselines. This is due to the sparse structure of the point spread function associated with the diluted aperture of an interferometer. Consequently, the sensitivity limit should be defined for a given completeness level. Considering an accuracy of 1.5° on the phase closures and three OBs per target, we found that our survey should provide a 90% coverage of the separation regime between 1.5 and 45 mas for a flux ratio dynamics of 1:20, equivalent to a magnitude difference of $\Delta H=3.25$ (see the middle panel of figure 2 in Le Bouquin & Absil 2012).

2.3.3. PIONIER observations

The bulk of the observations were obtained during 20 nights of visitor-mode spread over ESO periods 89 and 90 (Table 4). Thirteen stars were further observed as backup targets from Dec 2013 to Apr 2014. Raw and reduced data in OIFITS format are stored in the PIONIER archive and are available upon request. The time lost to weather amounted to approximately 20%, and is largely due to wind speeds larger than 10 m s⁻¹. The amount of technical losses was approximately 10%, dominated by issues on the auxiliary telescopes and the delay lines. Two nights in August 2012 have been used to unveil and characterize the polarization behavior of the VLTI optical train.

As described earlier, VLTI observations were obtained for 117 objects from the initial target selection and for six supplementary targets. Of the observed sample, 73% of the objects have magnitude H>6.0 (Fig. 1), which is the limiting magnitude of the VLTI/AMBER instrument in service mode. Observing such a large number of faint ob-

 $^{^3}$ http://apps.jmmc.fr/badcal

⁴http://www.jmmc.fr

jects was only made possible thanks to the sensitivity and efficiency offered by the PIONIER instrument.

2.4. Aperture masking and AO observations

2.4.1. Observational setup and calibration

All aperture masking data have been obtained with the NACO instrument on the VLT/UT4 telescope. In most cases, four to eight targets were grouped by magnitude and angular proximity in the sky in a single observing sequence. Targets in a given group were observed sequentially using the star hopping mode (Lacour et al. 2011b). In this approach, we froze the adaptive optics (AO) configuration on the first target and fast switched between targets using telescope offsets, without neither AO re-acquisition nor optimization on the subsequent targets in the series. For long science sequences, no calibrators were observed. Instead, we used the scientific objects that turned out to be point sources as calibrators. The advantage of the star hopping mode lies in its high efficiency. It approximately doubles the observing time spent on scientific targets compared to the classical approach of using science-calibrator sequences of observations. Whenever stars could not be grouped together, a K III stellar calibrator, with similar magnitude and a nearby position on the sky, was observed immediately before or after the scientific object.

The NACO/SAM observations made use of the 7-hole mask (Tuthill et al. 2010) and, for the vast majority of our targets, were repeated using at least two different broadband filters. Most of our targets were observed with the H and Ks filter and the visible wave-front sensor. Depending on the weather conditions and instrumental/operational constraints, some targets were observed with the L' broadband filter and/or the AO correction made use of the near-infrared (NIR) wave-front sensor.

We used either the S27 camera and a 512×512 pixel windowing or the S13 camera in full frame mode. These choices result in an effective FOV of $13''\times13''$. For a given object, a typical observation consists generally of a set of eight data cubes of 100 frames with individual integration times ranging from 100 to 250 ms, depending on

the stellar brightness. Each data cube was taken with the object at different positions on the detector (dithering). The standard reduction comprises flat fielding, bad pixel correction and background subtraction. The background was estimated using the median value of the eight data cubes. An example of reduced and stacked NACO images is shown in Fig. 6 and further images are provided in the appendix.

2.4.2. NACO/SAM field-of-view and dynamics

As seen in Fig. 6, the point spread function (PSF) of a star appears as a complex fringe pattern that results from Fizeau interference between the holes of the aperture mask. The size of the PSF is given by the Airy disk of a single hole (≈ 400 mas in the Ks-band).

The NACO/SAM data result from the combination of aperture masking and adaptive optics techniques. They allow us to investigate two complementary separation regimes. At small working angles, the analysis of the Fizeau interference pattern produced by the masked aperture enables us to search for companions within each object's PSF.

The IWA of this technique is obtained from Eq. (2) with B taken to be the maximum separation between holes, i.e. ≈ 7 m. This yields about 30 mas

The OWA is limited by the size of the PSF as we fit the data with sines and cosines weighted by the Airy pattern. The weighting is the culprit, however necessary to have a good fit of the data and avoid being hampered by detector noise outside the diffraction pattern. The OWA is therefore $1.22\lambda/d_{\rm hole}\approx 300$ mas, in the H-band, where $d_{\rm hole}=1.2$ m is the diameter of a hole in our adopted aperture mask.

As for PIONIER observations the NACO/SAM OWA is not clear cut, but a progressive decrease in sensitivity down to zero outside the first Airy lobe. The maximum brightness contrast that can be achieved depends on the signal-to-noise of our observations, and typically reaches 5 mag.

2.4.3. NACO FOV and dynamics

At larger working angles, i.e. outside the PSF of the individual objects ($\rho > 300$ mas), the 13" \times 13" FOV of our NACO observations provides us

with an AO-corrected image of the surrounding field (Fig. 6). The IWA is limited by the blurring of the extended aperture masking PSF, hence to $1.22\lambda/d_{\rm hole}\approx 0.3''$. We further limited our search to a field of 8" around the target.

The PSF of each companion in the NACO FOV also results from the Fizeau interference pattern produced by the masked aperture, so that our AO images are not as deep as one could expect from similar exposure images obtained on an 8m-class telescope. Yet they are often the deepest AO-corrected images ever obtained around our stars and allow us to search for companions with separations between 0.3" and 8" and with a brightness contrast of up to 8 mag.

2.4.4. NACO/SAM observations

We observed a total of 162 targets during five observing runs spread from March 2011 to July 2013 (Table 4), for a total of almost 12 nights. One third of the time was lost due to bad weather. Detector issues during our Feb 2012 run restricted the effective FOV to a $6.5'' \times 13''$ area but had no further impact on the aperture masking observations. Most of the run was anyway lost to poor weather, with only six objects observed in the course of three nights.

3. Companion detection

In this section, we describe the algorithms adopted to search for companions. Owing to the different nature of data collected by the SMASH+ survey, different approaches were used for the PI-ONIER, the NACO/SAM and the NACO FOV data

For the long baseline interferometric data obtained by PIONIER (Sect. 3.1), we fit both a single star and a binary model to the squared visibility and phase closures and compare the obtained χ^2 to decide which model fits best. The analysis of the NACO data is split in two parts, according to the separation regime considered. At small working angles ($\rho \lesssim 250$ mas, NACO/SAM), i.e. within the diffraction pattern of the NACO PSF, we perform an interferometric analysis of the Fizeau interference pattern produced by the aperture mask to search for companions in Fourier space (Sect. 3.2). At larger working angles ($\rho \gtrsim 250$ mas, NACO FOV), i.e. outside the object PSF, we use a cross-

correlation technique to search for (mostly faint) companions in a 8"-radius from the central object (Sect. 3.3).

3.1. PIONIER data analysis

The calibrated interferometric data were analyzed following the approach detailed in section 3.2 of Absil et al. (2011). The underlying idea is to test whether an observation is compatible with that of a single star model. The main differences with Absil et al. are:

- We do not re-normalize the χ^2 with the bestfit binary model. This is because of the limited size of the data set obtained for each individual object (typically 2 OBs).
- The analysis is performed using the phase closures and the squared visibilities jointly.
- The stellar surfaces are considered to be unresolved, which is a realistic assumption for our early-type objects observed with 100m baselines.

Consequently in our analysis, the probability P_1 for the data to be compatible with the single-star model is:

$$P_1 = 1 - \mathrm{CDF}_{\nu}(\chi^2) \tag{4}$$

with

$$\chi^2 = \sum \frac{(V^2 - 1)^2}{\sigma_{V^2}^2} + \sum \frac{\phi^2}{\sigma_{\phi}^2}.$$
 (5)

 ${\rm CDF}_{\nu}$ is the χ^2 cumulative probability distribution function with ν degrees of freedom (ν being the total number of V^2 and ϕ minus the number of parameters in the model). The distribution of the computed χ^2 values is shown in Fig. 4.

If the probability P_1 in Eq. (4) is higher than an adopted threshold, the dataset is considered to be compatible with the single-star model. For these objects, we derived a two-dimensional map of sensitivity limits as detailed in section 3.3 of Absil et al. (2011). We then computed an annular sensitivity limit for a completeness of 90%. That is, for each radius, we identified the dynamic for which a companion would have been detected over 90% of the annular region.

If the probability P_1 in Eq. (4) is below the adopted threshold, the detection of spatial complexity in the object is considered significant and

we reject the single-star model. In this case we perform a least-square fit of the data with a binary model. We incorporate in the model a first-order correction to account for the bandwidth smearing. The complex visibility V, hence the squared visibilities and phase closures, of our binary model is defined as:

$$V = \frac{1 + f \exp(-2i\pi x) \operatorname{sinc}(\pi x R)}{1 + f}, \quad (6)$$

with

$$x = \rho \left(u \sin \theta + v \cos \theta \right), \tag{7}$$

where f, ρ and θ are the flux ratio, the angular separation and the position angle of the binary. The latter is defined as the orientation of the secondary measured from North to East. The vector (u, v) is the spatial frequency of the observation (Pauls et al. 2005) and R is the spectral resolving power. For the few objects that were observed several times, we performed the fit with the binary model independently for each epoch.

In some cases, the best-fit binary model still does not provide a satisfactory reduced χ^2 . This indicates that the object shows some additional spatial complexity that is not properly reproduced by the binary model. In particular, this situation occurs for the seven detected pairs whose separations are larger than the PIONIER OWA (see Fig. 5). For these objects, our model does not hold anymore because of the limited validity of the bandwidth smearing correction. Fortunately, most of these objects were observed with NACO/SAM, allowing us to confirm the tentative PIONIER detection in each case.

For the PIONIER companion detection, we adopted a P_1 threshold of 0.9973 (corresponding to 3σ for a Gaussian distribution). The probability of false detection is thus lower than 0.27% (Eq. 4), hence less than one object given our sample size. A total of 42 objects were flagged with positive detection and separations within the PIONIER OWA, i.e. 45 mas. We visually inspected all data sets (detections and non-detections). One object with positive detection was removed (μ Nor) because it shows an inconsistent signal between epochs as well as a poor fit with a binary model.

The properties of the resolved systems are summarized in Table 5. Column 1 indicates the target name. Columns 2 and 3 identify the pair and the

instrument setup. Column 4 gives the epoch of observations in Besselian years (b.y.). Columns 5 to 7 provide the position angle, projected separation and H-band magnitude difference between the two companions. Columns 8 (ΔK s) and 9 ($\Delta L'$) are not used for the PIONIER detections.

3.2. SAM interferometric data analysis

As mentioned in Sect. 2.4.2, the interferometric analysis of the NACO/SAM data corresponds to a search for a stellar companion within the diffraction pattern of the PSF. We used the SAMP pipeline presented in Lacour et al. (2011a). In short, the PSF is modeled as a sum of spatial frequencies, modulated by the Airy pattern caused by the diffraction of a single hole. To each pair of holes corresponds a baseline vector and a spatial frequency. The individual frames are projected onto that set of spatial frequencies. The bispectrum is obtained by multiplication of the complex values extracted from a triangle of holes, hence three spatially closing frequencies. The phase closures are then extracted from the argument of the bispectrum. The final calibration is made by subtracting the average value of all point-like stars observed within the same OB.

Detection is then obtained as in Lacour et al. (2011a), similarly to what we have done for the PIONIER data: the phase closures are adjusted by models for either an unresolved object or a resolved binary system. All SAM data sets of a given target are fitted simultaneously. Combining data obtained with the different filters allows us to lift the degeneracy on the position of the global optimum in the χ^2 map that results from the periodic sampling of the uv-plane. In a few cases, data were obtained at different epochs. These were still combined together given that we do not expect significant changes in the position of the companions over the 2.5 yr maximum baseline of our observations. The one exception to this rule is HD 93129 AaAb, for which our three observational epochs are handled separately.

We distinguish three outcomes of the fitting procedure: (i) non-detection: the phase closures are compatible with zero within the uncertainties; (ii) clear detection: the phase closures are compatible with a binary model; (iii) tentative detection: the phase closures are not compatible with a point source, but the binary model does not fit well ei-

ther. In the following we only report the clear detections (case ii).

The properties of the resolved systems are summarized in Table 5 to allow for a direct comparison with PIONIER measurements. Columns 8 and 9 indicates Ks and L' magnitude differences between the central object and the detected companion(s).

3.3. NACO field-of-view analysis

The second analysis of the NACO data aims to search for stellar companions outside the diffraction pattern of the SAM PSF. After correction of the detector defects, each frame and each data cube is shifted to center the target on a reference point. Each cube is then collapsed, and the central PSF is extracted for reference. This PSF is then cross-correlated over the entire detector. Last, all the cross-correlated images – one for each data cube – are derotated according to the parallactic angle (SAM observations are done in pupil tracking) and averaged. For each image we looked for companions by searching for local maxima in the cross-correlation function, independently of filters or epochs.

Properties of the detected companions are listed in Table 6, in a layout similar to that of Table 5. Column 8 gives the probability of spurious detection $P_{\rm spur}$ obtained in Sect. 4.1. Whenever several companions are detected, their properties are listed in Cols. 2-8 on subsequent lines. Each companion in Table 6 either corresponds to a clear detection, or to a detection confirmed at several epochs and/or in several filters.

3.4. Detected companions and internal consistency

PIONIER resolved 53 companions in the sample of 117 objects (42 have $\rho < 45$ mas and 11 have larger separations). 48 of these companions are resolved for the first time. Their separations range from ≈ 1 mas to > 100 mas. 22 of the pairs fall in the sensitivity regime of NACO/SAM. In practice, all the companions detected by PIONIER with 24 $< \rho < 120$ mas are also detected by NACO/SAM. The PIONIER accuracy remains higher than that of SAM up to its OWA, i.e. about 45 mas. Interestingly, all tentative PIONIER detections outside its OWA are confirmed

by NACO/SAM up to the mentioned separation of 120 mas. PIONIER is hardly sensitive to any binaries with $\rho > 150$ mas. These properties line up very well with the expected sensitivity range discussed in Sect. 2, illustrating the excellent internal consistency of the SMaSH+ detections at small angular resolutions.

The positions of the detected companions in the separation vs. brightness-contrast plane are displayed in Fig. 7, together with the median sensitivity limit of all our observations. The latter show that we have an excellent coverage of the parameter space except in the 200-500 mas range, corresponding to the transition between NACO/SAM and NACO-FOV detections. These results will be discussed more extensively in Sect. 5, but two interesting comments can already be made: (i) the density of similar brightness pairs ($\Delta H < 1$) drops significantly at separations larger than 50 mas; (ii) there seems to be a lack of fainter companions ($\Delta H > 3$) in the range 10-30 mas and 50-150 mas even though our first estimate of the detection limit extends down to $\Delta H = 4$ and 5 mag, respectively. Further investigations on the accuracy of our detection limit estimates will allow to verify this result.

4. Constraints on the multiplicity properties

In this section, we present the statistical constraints on the multiplicity properties of massive stars. Section 4.1 investigates spurious associations. Section 4.2 compares our new detections with previous knowledge in the regime of separations investigated by the SMaSH+ survey. The observed multiplicity fraction and average number of companions per star are described in Sect. 4.3. Finally, Sect. 4.4 investigates how the multiplicity properties change with the luminosity class.

4.1. Spurious associations

Given the detection limits adopted in the previous section, all the companions that we report are, to a very large degree of confidence, real objects. The components of some of the detected pairs may however not have any physical relation with one another. In this section, we estimate the probability $P_{\rm spur}$ of spurious association that would result from background or foreground ob-

jects or from line-of-sight alignment in a cluster environment. For each central object, we queried the 2MASS catalog to look for the number $N_{\rm obj}$ of stars brighter than $\Delta H < 5$ mag within a radius of r=120''. This contrast threshold is representative of our SAM observations and a conservative value for PIONIER since our faintest PIONIER detection is at $\Delta H=3.2$ mag. The local density was then converted into a probability of spurious detection due to chance alignment by conservatively assuming that all our PIONIER and SAM observations are sensitive to separations up to $\rho=0.2''$:

$$P_{\text{spur}} = N_{\text{obj}} \times \left(\frac{\rho}{r}\right)^2.$$
 (8)

We found that $P_{\rm spur}$ is always smaller than 0.001%. Consequently our interferometric survey is virtually free from spurious detections. All the companions detected by PIONIER and SAM are very likely to be physically related to their central object.

We performed a similar test for the companions detected in the NACO FOV, but using the actual magnitude difference to retrieve $N_{\rm obj}$ from the 2MASS catalog as well as the measured projected separation ρ in Eq. (8). Results are presented in Fig. 8 and listed in Table 6.

All companions with $\rho < 1''$, 2'' and 5'' have a probability $1-P_{\rm spur}$ of physical connection better than 99, 90 and 50% respectively. At large separations, only the brightest companions are likely physically connected to their central object while at closest separations ($\rho < 1''$), all companions are likely bound. This is in line with the conclusions reached by Maíz Apellániz (2010) for AstraLux observations.

4.2. The SMaSH+ observational window

Most of the objects in our sample have been previously observed by various high-resolution imaging campaigns. We compiled the astrometric results of Mason et al. (1998; 2009), Nelan et al. (2004), Turner et al. (2008), Tokovinin et al. (2010) and Maíz Apellániz (2010) together with the spectroscopic status from the GOSC-v3 (Maíz Apellániz et al. 2013) in a single database in order to obtain the most complete view of the multiplicity properties of our sample stars. The astrometric data and naming conventions were cross checked

against those of the Washington Double Star catalog (WDS Mason et al. 2001). The SB status from the GOSC-v3 was further complemented by results of various published spectroscopic surveys (Sana et al. 2008a, 2009, 2011a, 2012b; Chini et al. 2012), by early results from the spectroscopic survey of Galactic O and WN stars (OWN, Barbá et al. 2010) described in Sota et al. (2014) and by individual papers on various objects (see individual notes in Appendix A). Regarding the results of Chini et al. (2012), we only accepted SB status for V-III class stars. Radial velocity measurements of II-I stars may indeed be affected by atmospheric variability and, unless an orbital period was available for these objects, we conservatively ignore a potential spectroscopic companion.

In Fig. 9, we compare the cumulative number distribution of companion separations before and after SMaSH+. As expected, our survey is the first to resolve a significant number of systems with separations smaller than 50 mas (only two companions were known out of 52 detected now). Moreover SMaSH+ contributes to the companionship census at larger separations. In total, our survey has increased the number of resolved companions within 100 mas roughly by a factor of 17 (from 4 to 66) and within 8" roughly by a factor of 4 (from 64 to 260).

Fig. 9 also shows two clear trends, although the physical interpretation remains unclear. First, there is an apparent concentration of companions at separations of 30-50 mas, which corresponds to the transition between the PIONIER and the SAM samples. The larger sample and the higher sensitivity of the SAM observations seems to only account for about half the increase in the cumulative number density, while the other half seems to be genuine (Fig. 10); however, an appropriate correction for observational biases is needed for confirmation. Second, the companion distribution function increases linearly with the logarithm of the separation above 50-60 mas, but this increase is almost entirely due to relatively faint companions ($\Delta H > 5$). At closer separations, these faint companions are below the detection threshold of all the previous surveys, including SMaSH+. It is thus not possible to provide observational constraints as to whether such faint companions exist at smaller separations.

4.3. Multiplicity fraction and number of companions

Here we derive the observed (uncorrected) multiplicity and companion fractions (Sects. 4.3.2 and 4.3.3) obtained in our survey. We start by defining these quantities as some confusion has arisen in the literature on the use of these terms.

4.3.1. Definitions

The number of multiple systems $N_{\rm m}$ is the number of observed central objects with at least one companion.

The fraction of multiple systems, or multiplicity fraction $f_{\rm m}$, is the ratio of the number of multiple systems $N_{\rm m}$ to the sample size N.

The number of companions N_c is the total number of companions observed around a given sample of central objects.

The fraction of companions f_c is the average number of companions per central objects, i.e. the ratio of the total number of companions N_c to the sample size N.

These quantities will occasionally be restricted to sub-categories, such as resolved (R) or unresolved eclipsing or spectroscopic (E/SB) systems, or to specific separation ranges.

The uncertainties on the multiplicity fractions follow binomial statistics as described in Sect. 2.1. The uncertainties σ_{f_c} on the fraction of companions f_c follow Poisson statistics and can be estimated as

$$\sigma_{f_c} = \sqrt{N_c/N}.$$
 (9)

Note that, Eq. 1 (resp. Eq. 9) only provides accurate confidence intervals for $f_{\rm m}$ significantly different than 0 or 1 (resp. for $f_{\rm c}$ significantly different than 0). Because the values of $f_{\rm m}$ and $f_{\rm c}$ that we derive do not always meet these criteria, we estimated the 68%-confidence intervals using Monte Carlo simulations that take into account the realization probability and sample size of each (sub)sample and allow for asymmetric boundaries. The values of $f_{\rm m}$, $f_{\rm c}$ and their uncertainties are provided in Table 7.

4.3.2. Fraction of multiple systems

PIONIER resolved 42 stars with at least one companion closer than 45 mas, hence 36% of the

117 stars observed with PIONIER. SAM detects 23 companions in the range 45-250 mas, hence 14% of the 162-star SAM sample and 8 companions (5% of the SAM sample) with separations in the range 30-45 mas, but too faint to be detected by PIONIER. In total 40% of the total number of stars with either PIONIER or NACO observations have at least one resolved companion within 250 mas. The uncertainty on the parent multiplicity fraction is 4%. There is a remarkable uniformity in the fraction of multiple resolved systems at early-and mid-O spectral sub-types as well as a function of their NIR brightness (Fig. 14).

Restricting ourselves to the 96 stars of our main sample that have been observed both by PIONIER and SAM, the fraction of multiple systems resolved by PIONIER (at $\rho < 45$ mas) and by NACO/SAM (either at $\rho > 45$ mas or too faint to be detected by PIONIER) rises to $f_{\rm m}^{\rm pio} = 0.39$ and $f_{\rm m}^{\rm sam} = 0.17$, respectively. In total, $f_{\rm m}^{\rm 1-200mas} = 0.53$ of our main sample has at least one detected companion in the 1-200 mas range. The uncertainty on the observable parent multiplicity fraction is 0.05.

Accounting for the resolved systems⁵ (R; 51 systems) and for the known eclipsing (E) or spectroscopic (S) binaries (47 systems), we now obtain a total of 87 systems with at least one companion within 8". The fraction of multiple systems is thus $f_{\rm m}^{\rm RES} = 91 \pm 3\%$. Fig. 13 shows the cumulative fraction of multiples $f_{\rm m}$ as a function of the angular separation ρ . The $f_{\rm m}(\rho)$ curve is plotted for different minimum multiplicity degrees, from at least one companion (double systems) to at least four companions (quintuple systems). Including the spectroscopic companions, about one quarter of our sample contains three or more stars within 250 mas and are hierarchical triple (or higher multiplicity) systems.

The total fraction of multiple systems $f_{\rm m}^{\rm RES}$ that we compute is dominated by close companions (either unresolved E/SB or resolved with separations $\rho < 250$ mas). Hence they are unaffected by spurious detections due to chance alignment.

 $^{^5{\}rm In}$ the following, we only considered resolved companion in the separation range 1-8000 mas, thus $f_{\rm m}^{\rm R}=f_{\rm m}^{1-8000{\rm mas}}.$

4.3.3. Fraction of companions

The number of resolved companions per central object varies from 0 to 6 (Fig. 11). However, most of the systems with more than one resolved companion have their additional companion(s) found outside a 250 mas radius. This may reflect a limitation of our snapshot approach as the sparse uv coverage and the modeling approach described in Sect. 3 may not easily allow detection of more than one companion (although see the case of HD 93160). Alternatively, it may reflect a stability criterion for hierarchical systems. Dynamical stability of a triple system indeed requires that the inner binary and outer companion have semi-major axes that are different by a factor of at least 3 to 5 depending on mass ratio and eccentricity (e.g. Tokovinin 2004; Valtonen & Karttunen 2006). This possibly restricts the range of systems hosting more than one companion in the 1-250 mas range.

Limiting ourselves to the main sample and to companions with $\Delta H < 5$ and excluding (resp. including) the spectroscopic or eclipsing companions, the total number of resolved companions is 84 (resp. 134), yielding an average fraction of companions $f_{\rm c}^{\rm R}(\Delta H < 5)$ of 0.9 (resp. $f_{\rm c}^{\rm RES}(\Delta H < 5) = 1.4$) within an 8" radius (Fig. 12). Lifting the ΔH criterion, the fraction of resolved (resp. resolved and E/SB) companions rises to $f_{\rm c}^{\rm R} = 1.7$ (resp. $f_{\rm c}^{\rm RES} = 2.3$).

After statistical correction for spurious detections due to chance alignment, the averaged fraction of resolved companions is $f_{\rm c}^{\rm R}=1.5$. Including the unresolved E/SB companions, the fraction becomes $f_{\rm c}^{\rm RES}=2.1$ (Table 7). This value is larger than the value of 1.5 obtained by Preibisch et al. (1999) for a sample of 14 OB stars in the Orion Nebula cluster. Both values however agree within errors when restricting Preibisch et al. results to the only four O-type objects in their sample. Furthermore, our fraction of companion is larger than the bias-corrected value of 1.35 obtained for B-type stars in the Sco-Cen OB association (Rizzuto et al. 2013), suggesting again that the fraction of companion increases with spectral type, hence with stellar mass.

4.4. Luminosity classes

Fig. 14 and Table 7 present the fraction of resolved systems for the different luminosity classes (LCs). As for the overall sample, the overall multiplicity fractions $f_{\rm m}^{\rm RES}$ of the individual luminosity classes reach their maximum value before 200 mas (Fig. 15). These multiplicity fractions are thus dominated by close companions and are unaffected by spurious detections.

While the statistical accuracy is more limited due to the smaller sample sizes (Fig. 1), the fraction of resolved systems with companions within 200 mas seems smaller among supergiants than among dwarfs. We hardly identify any trends with spectral type. Inspection of the cumulative distribution of the angular separations for different LCs (Fig. 15) confirms the larger fraction and the smaller separations of the companions observed for dwarfs: half of our dwarf sample has a resolved companion within 20 mas and 76% within 100 mas. Equivalent fractions for giants and supergiants are about 33% and 17% and about 43%and 41%, respectively, suggesting a smooth transition from LCs V to I. This conclusion is left unaffected by the inclusion of the spectroscopic companions. A similar trend is observed in the averaged fraction of companions which decreases from $f_c^{\rm RES} = 2.3 \pm 0.3 \text{ to } 1.9 \pm 0.3 \text{ for LCs V to I.}$

The decreasing multiplicity and companion fractions from LCs V to I may indicate that companions are lost over time, either as a result of disrupting dynamical interactions or because of binary evolution (coalescence). Alternatively, it may reflect an observational bias. Giants and supergiants are intrinsically brighter than dwarfs. This results in an increased contrast between the central star and its companion(s), so that the fainter ones may end up beyond our current contrast limits.

To check the possible impact of such an observational bias on our results, we perform the following Monte Carlo experiment. We randomly assign to the supergiants in our sample a population of companions with properties drawn from the dwarf sample (LC V) and we record the impact on the $f_{\rm m}^{1-200{\rm mas}}$ and $f_{\rm c}^{1-200{\rm mas}}$ fractions accounting for our average detection limits (Fig. 7). We obtain that the multiplicity fraction $f_{\rm m}^{1-200{\rm mas}}$ will, on average, drop from 0.76 to 0.52 and that the fraction

of companions $f_{\rm c}^{1-200{
m mas}}$ will, on average, drop from 0.76 to 0.54. This is in good agreement with the trends observed in Table 7 and may account for an increase of an additional 5% of the overall multiplicity fraction of the entire sample (i.e., from $f_{\rm m}^{\rm RES}=0.91$ to 0.96 after such bias correction). The observed differences in the multiplicity properties of LC V and I stars are thus fully compatible with the expected increased contrast between supergiants and their nearby companions. This implies that there may not be any significant difference in the multiplicity properties of different luminosity classes for separations $\rho \gtrsim 1$ mas.

5. Discussion

5.1. Constraints on formation

A detailed comparison with massive star formation theories will follow in subsequent work, as it relies on the bias corrected data, and estimates of period and mass ratio distributions. Due to distance uncertainties we cannot yet provide estimates of the physical separation for all companions. However based on the maximum distances of objects in the sample (3.5 kpc), the angular separations of 1, 200, and 8000 mas correspond to maximum projected distances of 3.5, 700, and 28000 AU. Our results thus indicate that respectively 49, 82 and 91% of our sample have at least one companion at physical distance less than 3.5, 700 and 28000 AU. All the dwarfs in our sample have a companion within 105 AU. Even without bias correction it is clear from the 100% companion fraction of the dwarfs that massive stars (almost) universally form in binaries or higher order multiples. Moreover, as we describe below, the abundance of dwarf companions found at < 100AU is compatible with disk fragmentation as a binary formation channel.

Multiplicity is a natural consequence of the high infall rates that are predicted by the theories of massive star formation (McKee & Tan 2003; Bonnell et al. 2004). High infall rates can lead to massive, gravitationally unstable disks, which in turn fragment to produce one or more bound objects that typically grow to stellar masses (Kratter & Matzner 2006; Krumholz et al. 2007; Kratter et al. 2010). The separation of these companions should be comparable to disk sizes, which are typically 100's of AU. The high accretion rates, which

promote binary formation in disks, are consistent with those observed (Klaassen et al. 2012), and those seen in high resolution radiation hydrodynamic models (Krumholz et al. 2012). Massive turbulent core may also fragment on sub-pc scales early in the collapse phase McKee & Tan (2003). This prompt fragmentation might be responsible for the wider binaries. Dynamical interactions are also invoked to explain binaries at a range of separations. For recent, broader reviews of theories of massive star formation, see Zinnecker & Yorke (2007); Tan et al. (2014).

5.2. Runaway stars

The GOSC-v2 catalog flags 13 of our targets as runaway stars (12 in the main sample and one in the supplement). The bulk of the runaway sample is formed by supergiants (7) and bright giants (2). Only six runaway objects have both PIONIER and SAM observations. Five are missing SAM observations and two could not be observed with PIONIER. Interestingly, none of the runaway stars have companions resolved by PI-ONIER or SAM. Only two of them (HD 156212) and HD 163758) have faint and rather distant companions (Tokovinin et al. 2010, $\Delta H > 7$, $\rho = 1.7 - 7.4''$), all of them with a significant spurious detection probability: 0.28 and 0.69 for the two companions of HD 156212 and 0.07 for HD 163758). Correcting for the spurious detection probability, this leaves us with a multiplicity fraction in the range 1-8000 mas of $f_{\rm m}^{\rm R}=0.16\pm0.08$ only, i.e. significantly lower than the fraction of 0.75 ± 0.04 for the main sample. While our observations are not fully sampling the separation range, the differences are large enough to conclude that wide multiple systems are likely to be disrupted during the event creating the runaway star.

5.3. The interferometric gap

Eighteen long-period spectroscopic binaries have been spatially resolved in the course of SMaSH+ and are discussed separately in the appendix. This data provides an opportunity to obtain three-dimensional orbits upon continuation of interferometric monitoring with the VLTI. Importantly, PIONIER has straightforwardly resolved every single of the known spectroscopic binaries with orbital period ($P_{\rm orb}$) longer than 150 d. This clearly demonstrates that the gap between the

period/separation distributions of spectroscopic binaries and visual/astrometric binaries described in Mason et al. (1998) has now been bridged for distances typical of our sample. This opens up the study of multiplicity properties across the continuous range of separations from several stellar radii to thousands of AU, including the shape of the period and mass-ratio distributions within the interferometric gap. The next challenge will be to push the detection limits, both for spectroscopic and visual pairs, in order to probe the regime of faint, lower mass companions, i.e. those with a larger magnitude difference.

5.4. Non-thermal radio emitters

Non-thermal radio emitters display an excess emission compared to the expected power law $(S_{\nu} \propto \nu^{\alpha})$ that describes the tail of their thermal spectral energy distribution in the radio domain. In practice, O stars are reported as non-thermal radio emitters when their spectral index α is smaller than 0.6, which is the value expected for homogeneous winds with a β -type velocity stratification (for a review, see De Becker 2007).

This non-thermal radio emission is believed to be synchrotron radiation generated by relativistic electrons in the presence of a magnetic field. The mechanism requires the presence of strong hydrodynamic shocks, in the vicinity of which electrons are accelerated to relativistic velocities through the Fermi mechanism. Furthermore, the synchrotron emission needs to be produced outside of the radiosphere of the star to be observable, or otherwise it would be re-absorbed by the wind material. This implies distances of tens to hundreds of stellar radii from the star, depending on the considered radio frequency.

One straightforward scenario to generate such strong shocks at large distances from the star involves the collision of the stellar winds of two massive stars in a sufficiently wide binary system. Indeed many non-thermal radio emitters are spectroscopic binary systems with periods of tens of days to several years. However, for several non-thermal radio emitters, spectroscopic monitoring has failed to established their binary nature (e.g. Rauw et al. 2009), raising questions on the universality of the wind-wind collision scenario (van Loo et al. 2006).

De Becker (2007) listed 16 O-type non-thermal radio emitters, nine of which have been observed by SMaSH+. Remarkably, all of them have been resolved into pairs of bright stars, with separations between 1.5 and 100 mas and magnitude difference $\Delta H < 1.5$. In particular, the binary status of HD 168112 and CPD-47°2963 (\equiv CD-47°4551) was previously unknown.

The maximum observed magnitude difference between the components of the resolved non-thermal radio emitters corresponds to a flux ratio of 1:4 at most, indicating that the companions have masses that are similar within a factor of two. This is in agreement with the assumption that two massive stars are needed to produce a strong wind-wind collision. The fact that we resolve all non-thermal radio emitters in our target lists, including two previously unidentified pairs, is an important piece of evidence in favor of the universality of the colliding wind mechanism to produce observable non-thermal radio emission.

6. Conclusions

We introduce the SMaSH+ survey, a long baseline and aperture masking interferometric survey designed to probe the visual multiplicity of southern massive stars down to separations of about 1 mas. 117 O stars were observed with the PIONIER four-beam combiner at the VLTI, and 162 O stars where observed with the Sparse Aperture Masking (SAM) mode of VLT/NACO. The sample selection is based on the GOSC-v2 applying both a declination selection ($\delta < 0^{\circ}$) and a NIR magnitude cutoff (H < 7.5). All in all, we resolved 240 companions with separations covering almost four orders of magnitude: from about 1 mas to 8". We summarize below our main results:

- (i) The SMaSH+ survey has increased the number of resolved companions within 100 mas by a factor 17 (from 4 to 66) and within 8" by a factor 4 (from 64 to 260).
- (ii) None of the companions detected at angular separations below 1" can be explained by foreground/background targets or by chance alignment in a cluster environment. Such close companions are thus expected to be physically linked to their central object.

- (iii) For the 96 targets in our main sample that have both been observed with PIONIER and NACO/SAM, i.e. that have complete observational coverage of the angular separation range, 53% have at least one resolved companion within 200 mas. This fraction increases to 76% when extending the search radius to 8" and to 91% when including the unresolved spectroscopic and eclipsing companions.
- (iv) Including both resolved and unresolved spectroscopic or eclipsing companions, all the dwarfs in our sample have a $\Delta H < 5$ companion within 30 mas. About one third of them have a third companion within 200 mas and are hierarchical triples.
- (v) The measured fraction of resolved multiple systems is lower for supergiants than for dwarfs. While detailed considerations of observational biases are needed to reach firm conclusions, initial computations suggest that the observed trend is fully compatible with the larger contrast expected between supergiants and their companions (as a result of the larger brightness of supergiants) and that there may not be any difference between the intrinsic multiplicity properties of dwarfs and supergiants at $\rho > 1$ mas.
- (vi) We resolved 17 known spectroscopic binaries, many of them for the first time. In particular, we resolved every single SB system with a (known) orbital period larger than 150 d.
- (vii) None of the 13 stars in our runaway sample have a resolved companion in the 1-200 mas separation range. Only one has a possibly physical companion at $\rho=1.7''$. Although we only have complete coverage of the 1-8000 mas range for six systems, the fraction of multiple systems with a resolved companion is significantly lower than that of the rest of the sample.
- (viii) Nine of the 16 known O-type non-thermal radio emitters were observed by SMaSH+. All of them were resolved into a bright pair with separations in the range of 1 to 100 mas and with a magnitude difference $\Delta H < 1.5$ (hence a likely

mass-ratio of 1:2 at most). Our results strongly support the colliding wind scenario in wide binary systems as a universal explanation of the origin of the non-thermal radio emission of massive O-type stars.

As demonstrated by the observational results of the SMaSH+ survey, the combination of long baseline interferometry and aperture masking techniques allow us to close the existing gap between spectroscopic and visual companions (the so-called interferometric gap). We can now explore the full separation range of massive O-type binaries, which will be of great value for many aspects of massive stars and binary physics including absolute mass determination, binary formation and stellar evolution.

This work is based on observations collected at the European Southern Observatory under programs IDs 086.D-0641, 088.D-0579, 189.C-0644 and 090.C-0672. PIONIER is funded by the Université Joseph Fourier (UJF), the Institut de Planétologie et d'Astrophysique de Grenoble (IPAG), the Agence Nationale pour la Recherche (ANR-06-BLAN-0421 and ANR-10-BLAN-0505), and the Institut National des Science de l'Univers (INSU PNPand PNPS). The integrated optics beam combiner results from a collaboration between IPAG and CEA/LETI based on CNRS R&T funding. Support for KMK was provided by NASA through Hubble Fellowship grant #HF-51306.01 awarded by the Space Telescope Science Institute, which is operated by the Association of Universities for Research in Astronomy, Inc., for NASA, under contract NAS 5-26555. The authors warmly thank the people involved in the VLTI project as well a J. Maíz Apellániz and B. Mason for constructive discussions and suggestions. We are also grateful to the referee for comments that improved the quality of the paper. We made use of the Smithsonian/NASA Astrophysics Data System (ADS), of the Centre de Données astronomiques de Strasbourg (CDS) and of the Washington Double Star Catalog (WDS) which maintained at the U.S. Naval Observatory. Part of the calculations and graphics were performed with the freeware Yorick.

 $\begin{array}{ll} \textit{Facilities:} & \text{VLTI} & \text{(PIONIER), VLT: Yepun} \\ \text{(NACO/SAM)} \end{array}$

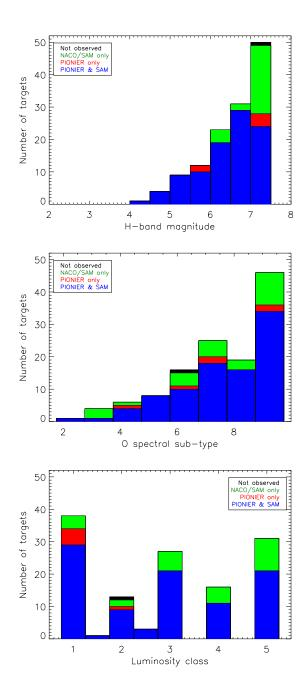


Fig. 1.— Distributions of H-band magnitudes (upper panel), spectral sub-types (middle panel) and luminosity classes (lower panel) of SMaSH+targets in our main sample. Fractional luminosity classes indicate uncertain classification between the two neighboring classes.

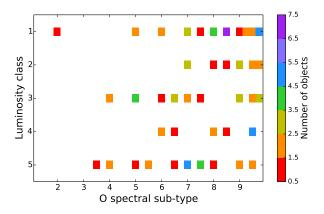


Fig. 2.— Distributions of luminosity classes vs. spectral sub-types of SMaSH+ targets in our main sample.

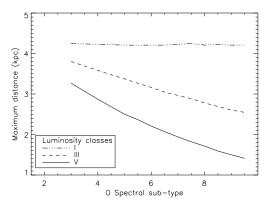


Fig. 3.— Maximum distance of a single star for its H-band apparent magnitude to be brighter than the SMaSH+ cutoff magnitude (H=7.5) as a function of spectral sub-type and luminosity class. The figure ignores the effects of extinction and multiplicity, which act in opposite directions.

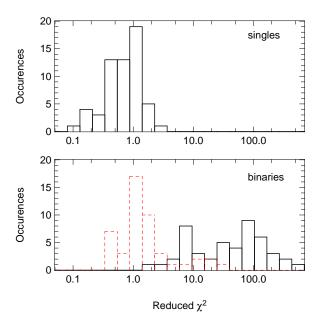


Fig. 4.— Distribution of the PIONIER reduced χ^2 obtained with the single-star model (Eq. 5; solid line) for the unresolved targets (upper panel) and the resolved pairs (lower panel). The dashed line gives the distribution of the reduced χ^2 obtained with the best-fit binary model.

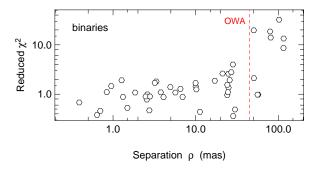


Fig. 5.— Reduced χ^2 plotted against the separation for the best-fit binary models. Poor fits are only observed outside the outer working angle (OWA).

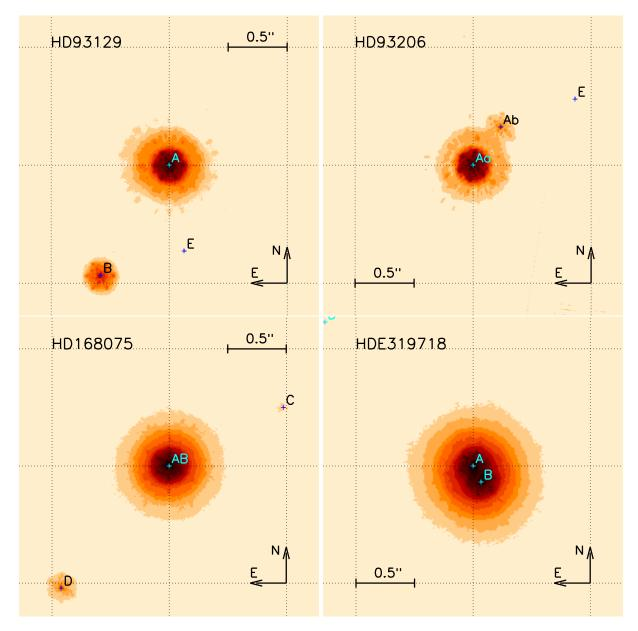


Fig. 6.— Examples of NACO data sets featuring the multiple systems HD 93129, HD 93206, HD 168075 and HD 319718. Only the central 2'' of the NACO FOV are shown. The faint E components of HD 93129 and HD 93206 are not visible with the adopted cut but their positions are marked.

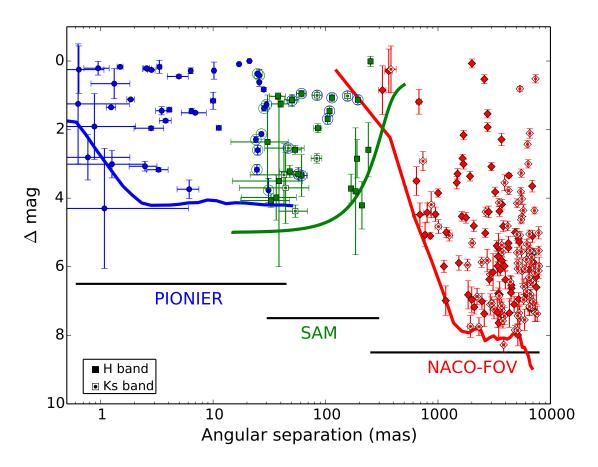


Fig. 7.— Plot of the magnitude difference (Δ mag) vs. angular separations (ρ) for the detected pairs. Only one detection per object has been considered, and the H-band has been preferred whenever available. The solid lines indicate the median H-band sensitivity of our survey across the different separation ranges. The Ks sensitivity curves are similar. Different colors indicate observations with different instrumental configurations (PIONIER: blue, NACO/SAM: green, NACO FOV: red) while different symbols indicate different observational bands (H: filled, Ks: open). Large circles indicate objects detected by both SAM and PIONIER.

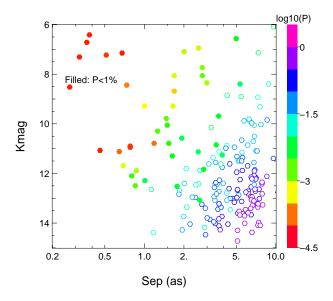


Fig. 8.— Probability $P_{\rm spur}$ for the companions detected in the NACO FOV to result from chance alignment. The probability $P_{\rm spur}$ is color-coded in the Ks-band magnitude vs. angular separation plane. Filled symbols indicate $P_{\rm spur} < 0.01$ while open symbols are used for $P_{\rm spur} \geq 0.01$.

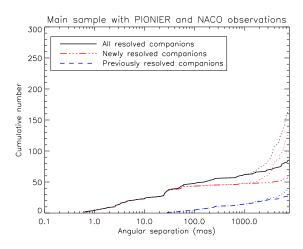


Fig. 10.— Same as Fig. 9 but restricted to the 96 targets from our main sample that have been observed both with PIONIER and NACO.

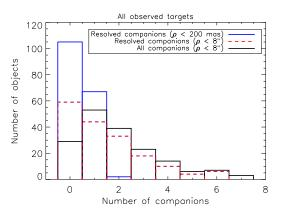


Fig. 11.— Histogram of the number of companions per target for the full separation range and for separations below 200 mas. All companions account for resolved companions within 8" as well as for known spectroscopic and eclipsing companions.

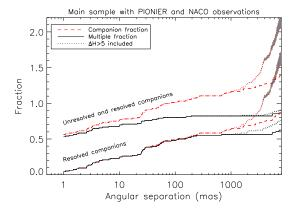


Fig. 12.— Cumulative fraction of multiple systems (solid line) and average fraction of companions per star (dashed-dotted lines) for increasing angular separations. The upper curves account for the spectroscopic and eclipsing companions whereas the bottom ones do not. Shaded gray areas indicate the statistical contribution of spurious detections due to chance alignment.

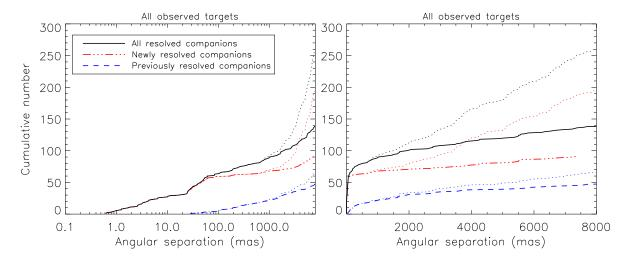


Fig. 9.— Cumulative number distributions of the companion separations in logarithmic (left panel) and linear (right panel) scales. Dash-dotted, dashed and solid curves indicate the considered samples: companions known before SMaSH+, new companions detected in the course of SMaSH+ and the combination of both, respectively. Thick lines restrict companions to Δ mag < 5 whereas thin dotted lines separting at $\rho \gtrsim 1''$ have no contrast selection.

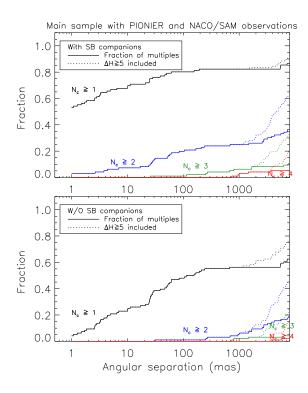


Fig. 13.— Cumulative fraction of multiple systems for a minimum number of companions of 1, 2, 3 and 4. The top panel includes the unresolved spectroscopic and eclipsing companions whereas the bottom panel does not.

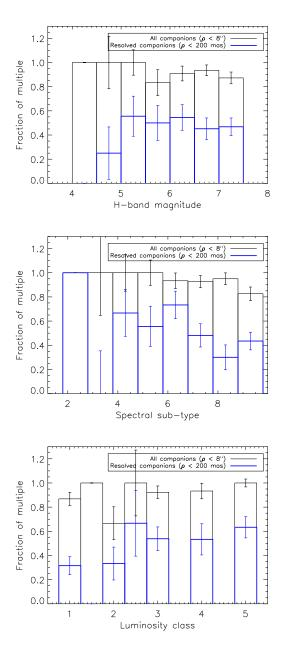


Fig. 14.— Fraction of multiple systems as a function of their *H*-band magnitude (*top panel*), of their spectral sub-type (*middle panel*) and of their luminosity class (*bottom panel*).

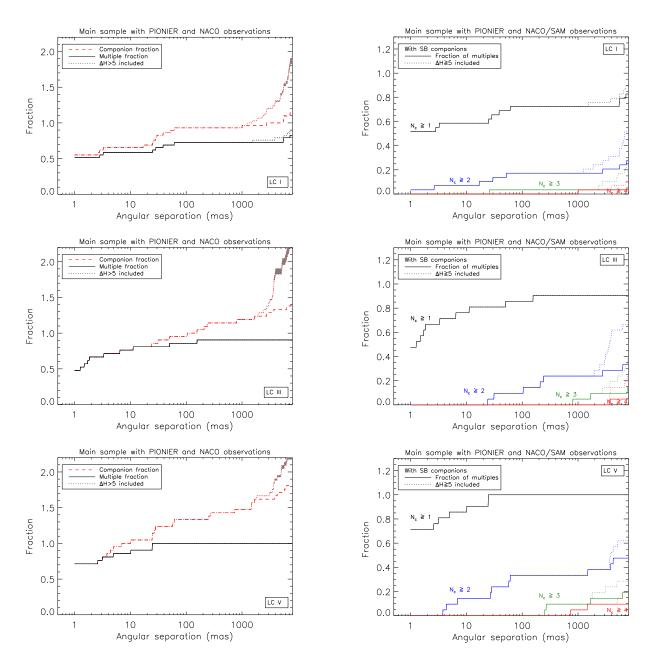


Fig. 15.— Break down of Fig. 12 for luminosity classes I, III and V. The curves include the unresolved $\rm E/SB$ companions.

Fig. 16.— Break down of Fig. 13 for luminosity classes I, III and V. The curves include the unresolved E/SB companions.

A. Note on individual objects from our main sample

This appendix discusses the individual detections for objects in our main target list (Table 1). It provides background information on each targets, including companion identification, cross-correlation with previous results and adopted naming convention. The nomenclature for multiple systems carries a significant historical weight; in this work, we follow the guidelines outlined in Mason & Hartkopf (2003). Figs. 17 to 20 provide finding charts for objects with more than three companions detected in the NACO FOV.

A.1. Newly resolved targets

HD 76341 We resolved a $\Delta H = 3.7$ companion (A,B) at $\rho = 169$ mas with NACO/SAM, in agreement with pre-publication results of Aldoretta et al. mentioned in Sota et al. (2014). The latter authors noted that the spectrum of HD 76341 is variable, making it a possible hierarchical triple system.

HD 76556 PIONIER resolves a new pair (A,B) with $\rho=2.5$ mas and with $\Delta H=3.1$. No companion was mentioned at $\rho>30$ mas by Mason et al. (2009) as confirmed by our NACO data. The SB1? status reported by Crampton (1972) was not confirmed by Williams et al. (2011). Chini et al. (2012) listed HD 76556 as SB2 but no period has been published so far. Adopting the same distance as that of HD 76341 given that both stars are members of the Vel OB1 association yields a projected separation of 2.3 AU. The resolved interferometric companion may be the spectroscopic companion if the spectroscopic period is typically larger than six months. This is a typical example where spatially resolved observations unveil a binary much faster than radial velocity (RV) monitoring.

CPD-47°2963 We resolve it as a new pair (A,B)) with $\Delta H = 1.4$. The separation is $\rho = 1.5$ and 4.1 mas on our two PIONIER observations separated by 5.6 months, thus indicating a clear orbital motion. No companion at $\rho > 30$ mas is reported in Mason et al. (2009) but we detect one (A,C) at 5.2" with a magnitude difference of almost 7 in the H-band. CPD-47°2963 has been reported as RV stable in Denoyelle (1987) but as SB1 with a OWN pre-publication period of 59 d (Sota et al. 2014), likely a different companion than the one detected by PIONIER. Wind-wind collision in binary system has been proposed to explain the non-thermal X-ray emission (Benaglia et al. 2001), a scenario that is clearly confirmed here. Hubrig et al. (2011) claimed detection of a magnetic field.

HD 92206 A and B Our NACO/SAM observations were centered on HD 92206 A. We resolve a new companion at $\rho=33$ mas (Aa,Ab), though with large uncertainty. With $\Delta H\approx 4$, the new companion is unfortunately too faint for PIONIER. It is unclear whether this newly resolved pair corresponds to the OWN pre-publication SB reported in Sota et al. (2014). If it does, the orbital period is likely of the order of 5 years at least. We further identified a third faint companion ($\Delta H=5.1$) within 1" of HD 92206 Aa (Aa,Ac; $\rho=0.85$ "). HD 92206 B, at 5.3" from HD 92206 A, is within the FOV of our NACO Ks band observations, but too close to the detector edge to perform a reliable interferometric analysis of its NACO/SAM data.

HD 93130 \equiv **V661 Car** Observed once with PIONIER and once with NACO/SAM, we resolve it as a new pair (Aa,Ab) with $\rho=19.8$ mas. The pair is poorly constrained by SAM as the separation is smaller than SAM's IWA. Most probably, the detected pair does not correspond to the eclipsing binary with $P_{\rm orb}=23.9\,\mathrm{d}$ reported by Otero (2006) given the \approx 2.6 kpc distance to the Cr228/Tr16 complex. No companion at $\rho>30$ mas was reported by Mason et al. (2009), as confirmed by our NACO observations.

HD 93160 At 12.6" from HD 93161, HD 93160 is listed as HD 93161 C in Mason et al. (1998). Previously considered to show constant RV, HD 93160 was reported as SB1 by Chini et al. (2012). PIONIER resolves a close companion at $\rho = 6.5$ mas (Ca,Cb). Without knowledge of the spectroscopic period, one cannot decide whether the newly resolved pair corresponds to the spectroscopic companion. No companion was

reported at $\rho > 30$ mas (Mason et al. 2009) but SAM detects at putative pair with $\rho = 30 \pm 14$ mas. The very different position angle and magnitude difference of the SAM pair (Ca,Cc) compared to the PIONIER one, plus the fact that SAM is essentially blind to separations < 24 mas (Sect. 3) argued in favor of a third companion. We attempted to fit the PIONIER data using a triple model rather than a binary, and using the SAM measurements as a guess-solution for the third body of the system. The fit converged nicely, yielding $\chi^2 = 0.98$, significantly better than the binary model. While further observations are certainly desirable to confirm the reality of this tight triple system, we adopt the 3-body solution in Table 5. Another two companions are seen at separations of 0.8 (Ca,Cd) and 3.7", the latter possibly corresponding to the 3.3" pair (C,D) reported by Mason et al. (1998).

HD 93206 \equiv **QZ Car** It is a complex multiple system (Fig. 17). Two distant visual companions are known at 7.3" (A,B) and 8.8" (A,C) (Mason et al. 1998) and a 1"-separation companion (Aa,Ab) has been detected by Hipparcos and confirmed by Tokovinin et al. (2010). All three visual companions are clearly seen in our NACO image. The central object, HD 93206 Aa is itself a quadruple system composed of a pair of spectroscopic binaries: Aa1,Aa2 (O9.7 I + B2 V, $P_{\rm orb} = 20.7 \, {\rm d}$) and Aa3,Aa4 (O8 III + O9V, $P_{\rm orb} = 6.0 \, {\rm d}$ and eclipsing, Mayer et al. 2001). We resolve the two binaries Aa12 and Aa34 for the first time with $\rho = 26 \, {\rm mas}$ and $\Delta H = 0.4$.

HD 93222 Considered as RV stable (Levato et al. 1990), we detect two previously unreported companions at separations of 10 mas (A,B) and 3.8" (A,C) with PIONIER and NACO respectively. The inner pair has similar brightness components with $\Delta H = 0.28 \pm 0.25$.

HD 93250 Our observation represents the third epoch of the long period binary (A,B) discussed in Sana et al. (2011b). With $\rho = 1.5 \pm 0.1$ mas in our 2013 observations, HD 93250 is one of the tightest resolved binaries in our sample and a non-thermal radio emitter. No companion were detected at $\rho > 30$ mas by Mason et al. (2009) as confirmed by our NACO observations.

HD 93403 This system is a SB2 binary (A,B) with a 15.1 d period (Rauw et al. 2000, 2002). NACO/SAM resolves a new quite faint companion at 211 mas ($\Delta H = 4.2$). PIONIER could not resolved the inner SB2 binary nor any other tight companions.

HD 93632 Reported as RV stable (Levato et al. 1990), we detect a new companion at $\rho = 25$ mas and with $\Delta H = 2.69$. No companion at $\rho > 30$ mas was found by Mason et al. (2009) nor by our NACO-FOV data.

HDE 303492 This object is the O8.5 Iaf spectroscopic standard. No close companion was detected by either PIONIER or SAM. We however report a new faint companion at 6.5'' (A,B). The SB2 status reported by Chini et al. (2012) may rather trace intrinsic variability due to the strong winds of this Iaf supergiant (similar the case of ζ Pup).

HD 96670 A new companion at $\rho = 30$ mas is detected both by PIONIER and NACO/SAM. It can hardly be the SB1 companion ($P_{\rm orb} = 5.5 \, {\rm d}$, $a_1 \sin i = 6.2 \, {\rm R}_{\odot}$, $a_{\rm app} < 0.1 \, {\rm mas}$) from Stickland & Lloyd (2001). We labeled the new pair A,B. No other companion at $\rho > 30 \, {\rm mas}$ was seen by Mason et al. (2009), as confirmed by our NACO image.

HD 97253 PIONIER reveals a new companion at $\rho = 11$ mas and with $\Delta H = 2$ (A,B). No companion was detected by SAM in the 30-200 mas range but an additional faint and distant companion is seen in the NACO FOV at 3.4" (A,B). The central object was reported as a possible SB1 by Thackeray et al. (1973),

and again as SB1 by Chini et al. (2012). Without more information on the spectroscopic period, one cannot decide whether the spectroscopic and the PIONIER companions are identical. Given the separation, and the magnitude difference, it is however a plausible option.

HD 101131 This system is a known O+O SB2 binary (Gies et al. 2002, $P_{\rm orb} \approx 9.7\,\rm d$). NACO/SAM data reveal an additional component at 61 mas with a ΔH of about 1 mag (A,B). Given the distance to the IC 2944 cluster (Sana et al. 2011a), it is not the spectroscopic companion, making HD 101131 a hierarchical triple system.

HD 101545 A and B HD 101545 A, B is a 2.6" pair. Both components are RV stable (Sana et al. 2011a). Only component A is an O star while component B is classified as B0.2 (Sota et al. 2014). We resolve HD 101545 A as a close pair (Aa,Ab) with $\rho = 2.6$ mas and $\Delta H = 0.2$. Given the brightness difference and the fact that the combined spectrum is an O9.2 II star, both Aa and Ab are likely late O stars.

HD 114737 A and B (Fig. 17) We resolve this previously reported 190 mas pair (A,B) with NACO/SAM. Sota et al. (2014) report pre-publication OWN results indicating a 12.4 d SB1 system. We further detected an additional four companions in the NACO FOV, with separations of 3.4", 5.6", 6.9" and 7.5". We labeled the new pairs, ordered by increasing separations, A,C to A,F.

HD 115455 NACO/SAM resolved it into two similar brightness components separated by 48 mas (A,B). This new pair cannot be the 15.1 d binary reported by Sota et al. (OWN, 2014). HD 114455 is therefore at least a hierarchical triple system. Unfortunately, the target was not observed with PIONIER.

HD 117856 This object is a 27.6 d spectroscopic binary (OWN, Sota et al. 2014). We did not observe it with PIONIER but we detect two additional companions with NACO/SAM, at separations of 1.6" (A,B) and 7.5" (A,C). The first one was already reported by Mason et al. (1998).

HD 120678 We detect no companion in the 30-200 mas range with SAM but we clearly detect three faint companions at 0.8", 4.5" and 6.5" in the NACO FOV, that we labeled B, C and D respectively. This object was not observed with PIONIER.

HD 124314 A and B Both components are O stars, separated by about 2.7". Only the A component is brighter than our magnitude cutoff for PIONIER. It is marginally resolved, with a best fit formally for a $\rho=1.5$ mas pair (Aa,Ab). This detection possibly corresponds to the newly reported SB2 system (OWN, Sota et al. 2014). We resolve the B component itself as a multiple system. The Ba,Bb separation of $\rho=209\pm1.5$ mas, $\theta=64.5\pm2.3^{\circ}$, $\Delta H=3.40\pm0.22$ and $\Delta Ks=2.70\pm0.12$ is in agreement with the findings of Tokovinin et al. (2010). We further detect another faint object in the field at 2.46" from component A, which we labeled HD 124314 C.

HD 125206 We resolve three companions with separations of 40 mas, 1.2" and 6.9" that we labeled B to D, respectively. Given the lack of information, one cannot decide whether the 40 mas companion is also the SB2 system reported from the pre-publication OWN results (Sota et al. 2014).

HD 148937 This object is one of the few prototypical Galactic member of the Of?p class (together with θ^1 Ori C, a long period binary seen almost pole-on too). This magnetic O star is resolved by PIONIER as an equal brightness pair (Aa,Ab) with $\rho = 20.3$ mas. Adopting a parallax $\pi = 2.35 \pm 0.79$ mas (van Leeuwen 2007), it would correspond to a projected physical separation of 40 AU. However, the relative error

on the Hipparcos parallax is large and the distance would need further confirmation. While the object is flagged as SB in Simbad, a spectroscopic study by Nazé et al. (2008, 2010) reported no evidence for binarity. The magnetic field and spectral variability with a 7.03 d period (Wade et al. 2012) constrain the rotation inclination to be $i < 30^{\circ}$. The author does not discuss binarity. We further detected a faint ($\Delta H = 5.4$) companion at 3.3" that may correspond to the 2.9" B companion reported by Mason et al. (1998) if the latter is a high proper motion (possibly foreground) object.

 μ Nor \equiv HD 149038 We detect two faint companions in the field of view with separations of 1.5" (A,B) and 6.2" (A,C). PIONIER observations are inclusive as already discussed in the main text.

HD 149404 This object is a 9.81 d SB2 system (Rauw et al. 2001). We detect a previously unreported additional, distant and faint companion (A,B) in the NACO FOV with a separation of 6.8'' ($\Delta Ks = 7.2$).

HD 149452 We report the detection of a 2.7'' $\Delta Ks = 4.4$ companion to this otherwise isolated O star. The companion is undetected in the H-band image indicating a strongly reddened, possibly background, object.

HD 150958 A and B Our NACO/SAM data confirmed the previously resolved 0.3" A,B pair (Mason et al. 1998, 2009). We further detect a much fainter ($\Delta H = 6.8$) companion at 6.6". We named the latter pair A,E owing to the fact that companion C and D are already attributed to stars outside our FOV.

HD 151018 We detect two rather faint ($\Delta Ks = 4.6$ and 6.2) visual companions with separations of 2.1" (A,B) and 7.3" (A,C) in the NACO FOV.

HD 152003 We detect a rather faint ($\Delta Ks = 4.8$) companion (A,B) at about 40 mas with NACO/SAM, although the measurements lack accuracy. The SAM companion is too faint and is not detected in our PIONIER observations.

HD 152147 This object is just marginally resolved by PIONIER using well calibrated data. Our best fit is formally obtained for $\Delta H = 2.8$ and $\rho = 0.77$ mas but with large uncertainties. The object is reported as SB1 by Williams et al. (2013) with $P_{\rm orb} = 13.8\,\mathrm{d}$ and $a_1 \sin i = 3.6\,\mathrm{R}_{\odot}$ but Sota et al. (2014) mentioned that OWN obtained a different orbital period. We thus have to wait for the spectroscopic orbit to be clarified before one can decide whether we PIONIER resolved the SB companion or whether HD 152247 is a triple system. Either way, we label the resolved pair A,B.

HD 152219 This object is and eclipsing SB2 system with a period of 4.2 d (Sana et al. 2006; Sana 2009). We resolve a 83 mas companion with NACO/SAM and five other faint companions in the NACO FOV (Fig. 18), all of them too wide to be the spectroscopic companion. We label the new pairs A,B to A,G by increasing separation.

HD 152218 It is a known SB2 system with a period of 5.8 d (Sana et al. 2008b). Our NACO-FOV data further reveal an additional $\Delta Ks = 3.8$ companion at 4.3" (A,B).

CPD-41°7733 It is a known SB2 system with a period of 5.7d (Sana et al. 2007). We are lacking PIONIER data for this system, but we resolved a third component (A,B) with NACO/SAM at 43 mas, although the weather conditions limited the accuracy of the measurements. A fourth companion (A,C) is detected in the NACO FOV at a 1" separation.

HDE 326331 Reported as a broad-line fast rotator with line profile variability by Sana et al. (2008a) and as SB2 in OWN, we detected two visual companions at 1.1" (A,C) and 3.4" (A,D) but we cannot confirm the 7.3" companion (A,B) reported by Mason et al. (1998). It may lay outside our FOV.

HD 152405 It is a SB system with an orbital period of 25.5 d (OWN, Sota et al. 2014). While we are lacking PIONIER measurements, NACO/SAM resolved a third companion at 54 mas (A,B).

HD 152408 We detect two companions in the NACO FOV, with separations of 3.8" (A,C) and 5.5" (A,B), the latter one being already reported by Mason et al. (1998).

HD 152386 We detect a new companion (A,B) with $\rho = 56$ mas and $\Delta H = 3.3$ using both PIONIER and NACO/SAM. One faint (A,C) and one bright (A,D) companion are further detected in the NACO FOV at separations of 3.5" and 7.4", respectively. Mason et al. (1998) reported a 0.55" companion, but the detection remained unconfirmed in Mason et al. (2009). None of our detected companions seems to match the 1998 tentative detection.

HD 152623 Mason et al. (1998) and Mason et al. (2009) both reported a companion (A,B) at $\rho = 238$ mas but their listed position angle differs by 180°. Our NACO/SAM data confirm that the correct θ value is 307°. A closer, previously unresolved companion (Aa,Ab) is found in the PIONIER data. The best fit model of the PIONIER data is a binary with $\rho = 28.24$ mas and $\theta = -75^{\circ}$, plus a background contribution of bck = 0.15. This background can be due to the 240 mas companion, especially when accounting for the coupling losses due to its separation. A third companion (A,C) in seen in the VLTI/IRIS FOV at 1.5″. It is also detected in the NACO FOV with $\Delta H \approx 3.5$. HD 152623 also reported as a 3.9 d SB1 system by Fullerton (1990).

HD 153426 It is a 22.4 d period SB1 system according to OWN. The SB pair, probably too tight, is not resolved by PIONIER. Faint companions at 2.0" (A,B) and 3.4" (A,C) are detected in the NACO FOV.

HD 154368 It is a 16.1 d period EB system (Mason et al. 1998). It has a $\Delta I = 6.3$ companion at 2.8'' (Mason et al. 1998; Turner et al. 2008) but we do not detect it. We however report a $\Delta Ks = 5.9$ companion at 6.7'' and we label the new pair A,C.

HD 154643 This object is a 28.6 d period SB1 system according to OWN. The SB pair is not resolved by PIONIER, probably because it is too tight. A faint companion at 1.9" (A,B) is detected in the NACO FOV.

V1075 SCO \equiv HD 155806 Resolved by PIONIER with $\rho = 24.8$ mas (A,B), the star was reported to be single in a RV study by Garmany et al. (1980). The star is however reported as SB2 by Chini et al. (2012) but, given no period has been published so far, one cannot decide whether the interferometric companion is the spectroscopic one. A faint companion with a separation of 5.1" (A,C) is further detected in the NACO FOV.

HD 156738 It is a tight pair (A,B) with $a\rho = 45$ mas companion resolved both by PIONIER and NACO/SAM. RV variability of 7 km s⁻¹ is reported by Crampton (1972) but not confirmed by Chini et al. (2012).

V1081 SCO \equiv HD 158186 (Fig. 18) It is resolved as a close pair (A,B) with $\Delta H = 2.1$ and $\rho = 26.8$ mas with PIONIER. The pair is also resolved by NACO/SAM although the measurements lack accuracy given the separation is below SAM's IWA. It is an Hipparcos eclipsing binary showing apsidal motion (Otero 2005), most probably because of the third component that we discovered. The object is reported as SB3 in OWN and we postulate that our detection corresponds to the third component. Three additional faint companions are detected in the NACO FOV at separations of 1.8", 5.0" and 6.7". We labeled the four discovered companions B to E by increasing separation.

V1036 SCO \equiv HD 159176 This object is marginally resolved on two PIONIER observations with minimum separation $\rho > 0.9$ mas on the first epoch and with $\rho = 10$ mas about one month later. Both detections have several possible minima in the χ^2 map and more observations are needed to better characterize the system. The known SB2 has an equal mass ratio, $P_{\rm orb} = 3.36\,\mathrm{d}$ and $a\sin i = 14\,\mathrm{R}_\odot$ (Stickland et al. 1993; Linder et al. 2007). Given a probable distance of around 1.5 kpc (Linder et al. 2007), the expected separation of the spectroscopic pair is smaller than 0.2 mas, so that we probably detected a third fainter component. Mason et al. (1998) reported three other companions at 0.27" (Aa,Ab), 0.74" (Aa,D; also known as HDS2480Aa,Ac in the WDS) and 5.4" (A,B) and 13.3" (Aa,C; outside our FOV). We clearly detect the pairs Aa,D and A,B but not Aa,Ab. This is similar to an unpublished AstraLux NTT result mentioned by Sota et al. (2014), suggesting that the Ab companion may be a spurious detection (possibly due to the 10 mas pair, denoted Aa1-Aa2) or that it is too faint for both AstraLux and NACO, thus implying Δ mag > 5. We further detected a faint companion (A,E) at 3.5".

HD 162978 NACO-FOV data reveal a new faint companion (A,B) to this otherwise isolated O star.

HD 163800 (Fig. 18) Reported as SB1 by Chini et al. (2012), we detect four faint companions (labeled B to E by increasing separation) in the NACO FOV.

HD 163892 (Fig. 18) It is a 7.83 d period SB1 system (OWN, Sota et al. 2014). Four faint companions (labeled B to E by increasing separation) are detected in the NACO FOV.

HD 164492 A (Fig. 18) With seven companions reported in the WDS within 40", HD 164492 A is at the center of a wide multiple system. Only components B and H are within our FOV. We detected another two faint companions at 3.1" and 6.5" and we labeled the new pairs A,I and A,J. We further resolved HD 164492 A into a $\rho=25$ mas pair with a rather faint companion ($\Delta H=3.2$). The newly resolved pair, labeled Aa,Ab, is seen both by PIONIER and NACO/SAM although the latter measurements have limited accuracy given the separation considered. The object was reported as RV variable by Conti et al. (1977), but this has not been confirmed by Chini et al. (2012).

HD 164816 A faint but clear companion separated by 57 mas (A,B) is detected both with PIONIER and NACO/SAM. Our detection is not the known SB2 system ($P_{\rm orb} = 3.8\,\rm d,\,a\sin i = 16\,R_{\odot}$) which is separated by 0.07 mas assuming a distance to the object of 1 kpc (Trepl et al. 2012). Moreover the SB2 has nearly equal masses while the resolved pair has $\Delta H = 3.4$, pointing to quite different masses. The object is also detected in X-rays. Trepl et al. (2012) identified a soft X-ray excess and a 10 s pulsation of the X-ray source, which they interpret as the signature of a neutron star in the system. Our detection is probably an active later-type object, which may provide an alternative explanation to the X-ray excess.

HDE 313846 (Fig. 20) We detect three faint companions at separations of 5.6'' ($\theta = 21^{\circ}$), 5.6'' ($\theta = 186^{\circ}$) and 7.8'' in the NACO FOV (labeled C to E owing to an already assigned B companion at 35'').

HD 165246 (Fig. 18) We detect a third companion to this SB2 4.6 d period eclipsing binary system (Otero 2007; Mayer et al. 2013) and label the resolved system Aa,Ab. With $\rho = 30 \pm 16$ mas, the precision of the NACO/SAM measurements is low as expected for a pair at the IWA limit. We unfortunately lack PIONIER observations that would provide a more accurate determination of the separation. The A,B pair reported by Mason et al. (1998) is clearly seen in the NACO FOV, together with two additional faint companions at the edge of our FOV.

HD 167633 (Fig. 19) We detect three previously unreported distant companions at 5.1" (A,B), 5.5" (A,C) and 6.8" (A,D) in the NACO FOV but we lack PIONIER observations to investigate the 1 to 30 mas regime. The objects was reported as SB1? by Abt et al. (1972), a fact not confirmed by Chini et al. (2012) who prefer a RV stable classification.

HD 167659 (Fig. 19) HD 167659 is a known 17" pair (A,B), with the B companion outside the NACO FOV. Both NACO/SAM and PIONIER resolved the A component as a $\rho = 50$ mas pair (Aa,Ab) which probably corresponds to the 80 mas pair reported by Mason et al. (1998) and detected through occultation. The object may further be an SB1 (Gamen et al. 2008). Three additional, faint companions (labeled C to E by increasing separation) are seen in our NACO FOV at angular separations from 5.1" to 7.3".

 $BD-11^{\circ}4586$ A $\Delta H = 4.3$ companion (A,B) is detected at 7.2" in this otherwise isolated O star.

HD 168075 (Fig. 19) It is an SB2 binary with a 46 d period (Sana et al. 2009; Barbá et al. 2010). We detect a third companion at 44 mas with NACO/SAM and label the new pair A,B. The measurement however lacks accuracy and is possibly degenerate because we could only observe the target in a single band. Three other fainter companions are seen in the NACO FOV with separations of 2.7" to 5.8" and are labeled C to E.

BD-13°4927 (Fig. 20) We detect four faint companions in the NACO FOV with separations from 5.1" to 6.2". They are labeled B to E by increasing separation.

HD 168112 This object is a non-thermal radio emitter (De Becker et al. 2004). PIONIER clearly resolved the object into a tight pair ($\rho = 3.3$ mas) with almost equal brightness companions ($\Delta H = 0.17 \pm 0.19$). Two faint and more distant companions are further detected in the NACO FOV. We labeled the three newly discovered companions B, C and D by increasing separations.

HD 171589 While we did not acquire NACO/SAM data, we clearly resolved the object with PIONIER as a $\rho \approx 1.5$ mas pair (A,B). No companion was reported at $\rho > 30$ mas by Mason et al. (2009). The possible RV variability reported by Conti et al. (1977) was not confirmed by Chini et al. (2012).

A.2. Resolved spectroscopic companions

HD 54662 We resolved for the first time the long-period SB2 spectroscopic binary (A,B) unveiled by Boyajian et al. (2007). Mason et al. (2009) reported no companion at $\rho > 30$ mas as confirmed by our SAM measurements.

HD 75759 It is marginally resolved with $\rho \approx 0.5$ mas (A,B), although with a large relative uncertainty given its angular separation is smaller than the PIONIER IWA. Given the distance of 947 pc (Sota et al. 2014), our detection probably corresponds to the known SB2 ($P_{\rm orb} = 33.1\,\rm d$, ($a_1 + a_2$) sin $i = 0.6\,\rm AU$; Thackeray 1966). No outer companion was known at $\rho > 30\,\rm mas$ (Mason et al. 2009) as confirmed by our NACO data.

HD 123590 It has a $\rho=0.7$ mas companion (A,B) marginally resolved by PIONIER. We may have detected the $P_{\rm orb}=60\,{\rm d}$ SB1 reported by Gamen et al. (2008) which has $a_{\rm app}=0.4$ mas assuming $\pi=0.5$ mas and $M=20~{\rm M}_{\odot}$ (Hohle et al. 2010). No outer companion at $\rho>30\,{\rm mas}$ is detected in our NACO data.

 δ Cir \equiv HD 135240 Penny et al. (2001) performed a tomographic decomposition and found δ Cir to be a triple system, with an eclipsing inner pair (Aa,Ab; $P_{\rm orb} = 3.9\,{\rm d}$, $a\sin i = 11.44\,{\rm R}_{\odot}$, $a_{\rm app} < 0.1\,{\rm mas}$) and a RV-stable third component (Ac). Mayer et al. (2014) established the hierarchical nature of the system, obtaining a 1644 d period for the outer system. PIONIER clearly resolves the outer system as a $\rho = 3.78\,{\rm mas}$ pair. We did not detect the $\Delta V = 7.8\,{\rm B}$ companion of Mason et al. (1998) in the NACO FOV, but it may be just below our detection limit.

HD 150135 PIONIER marginally resolves the Aa,Ab pair $\rho = 0.95$ mas. It probably corresponds to the $P_{\rm orb} = 183$ d SB2 reported by Gamen et al. (2008), assuming $\pi = 0.5$ mas and M = 20 M_{\odot} (Hohle et al. 2010). We also report on the detection of a fainter companion at 4.3" (A,B).

HD 150136 This is a hierarchical triple system known from spectroscopy (Mahy et al. 2012). The outer pair ((Aa+Ab)+Ac) was resolved for the first time in the course of this survey. The two first observations have been discussed by Sana et al. (2013a). We report here the observation of a third epoch at $\rho = 6.9$ mas. Other distant companions with separations from 1.6" to 20" were further reported in Mason et al. (1998). We clearly detect the 1.6" pair (A,B) in the NACO FOV but the other companions (C to F) are outside our field of investigation.

HD 151003 This SB2 system (A,B) is resolved by PIONIER with $\rho = 1.85$ mas and $\Delta H = 1.1$. The object was reported as RV variable by Conti et al. (1977) and pre-publication OWN results indicate a 199 d orbital period, which probably matches the resolved pair. A 4" faint companion (A,C) is further detected in the NACO FOV.

HD 152233 Reported as HD 152234 F in Mason et al. (1998), we resolved for the first time this long period SB2 binary discussed in Sana et al. (2008a, 2012b). We label the resolved pair Fa,Fb.

HD 152246 It is a long period 470-d hierarchical triple system (Chini et al. 2012) that PIONIER resolves with a separation of 3 mas (Aa,Ab). A combined spectroscopic and interferometric solution is presented in Nasseri et al. (2014). We further detected a faint 3.7" companion (A,B) in the NACO FOV.

HD 152247 We resolve for the first time the long period SB2 binary (Aa,Ab) discussed in Sana et al. (2012b). Faint ($\Delta Ks > 6$) companions at 3.1" (A,B) and 5.2" (A,C) are also detected in the NACO FOV.

HD 152314 We resolve for the first time the 3700 d period SB2 binary discussed in Sana et al. (2008a, 2012b) and label it Aa,Ab in this work. Two additional companions are detected in the NACO FOV with separations of 3.2" (A,B) and 3.5" (A,B) respectively

HDE 322417 (Fig. 20) It is a 223 d, long period SB1 system unveiled by OWN. PIONIER observations reveal a marginal detection (2.5σ) whose best fit corresponds to $\Delta H = 4.3 \pm 1.8$ and $\rho \approx 1.5$ mas (Aa,Ab). Both the large flux difference and the tight separation are compatible with the properties of the spectroscopic companion. Five faint companions, with separations from 0.7" to 6.6", are further detected in the NACO FOV. We labeled them B to F by increasing separation.

 $HD\ 164794 \equiv 9\ Sgr$ PIONIER clearly resolves this long-period SB2 binary (A,B) discussed by Rauw et al. (2012) at a separation of about 5 mas.

15 Sgr \equiv HD 167264 (Fig. 19) PIONIER resolves a closed pair (labeled Aa,Ab) at $\rho \approx 3$ mas at three epochs, revealing evidence for the orbital motion. The newly resolved pair likely corresponds to the prepublication 668 d SB1 system obtained by OWN (Sota et al. 2014). The A,B pair at 1.27" with $\Delta y = 5.2$ (Tokovinin et al. 2010) is also detected in the NACO FOV, together with two additional companions at 2.3" (A,C) and 7.0" (A,D).

HD 167971 It is a known hierarchical triple system (De Becker et al. 2012). Our observation represents the fifth epoch of the outer pair (Aa,Ab). The 4.7" companion (A,B) reported by Turner et al. (2008) is also seen in the NACO FOV.

A.3. Previously resolved companions with $\rho < 200$ mas

 $HD 57061 \equiv \tau \text{ CMa}$ The central object Aa is both an eclipsing binary (van Leeuwen & van Genderen 1997, $P_{\rm orb} \sim 1.28\,{\rm d}$) and a longer period SB1 system (Stickland et al. 1998, $P_{\rm orb} \sim 154.9\,{\rm d}$). The latter authors suggested the eclipsing binary system to correspond to the unseen companion of the SB1 long-period binary, resulting in an hierarchical O9II+(B0.5V+B0.5V) triple system for the Aa component. τ CMa has two additional known components at $\rho \approx 0.12''$ and 0.95'' (pairs Aa,Ab and Aa,E respectively; Mason et al. 1998, 2009; Tokovinin et al. 2010). We observed the system twice with PIONIER and once with NACO/SAM, measuring $\Delta H \approx 0.9$, $\rho \approx 120$ mas and $\theta \approx 308^{\circ}$. The PIONIER value for the position angle is not reliable and subject to a $\pm 180^{\circ}$ uncertainty since the phase closure is not well fitted but the orientation can be constrained thanks to the NACO/SAM value. These measurements most probably correspond to the Aa,Ab pair reported by Mason et al. (2009): $\theta = 125.2^{\circ}$ $\rho = 128$ mas, $\Delta V = 0.4$. The SAM detection has a position angle that differs from the one reported by Mason et al. (2009) by 180°. Similarly, the NACO-FOV measurements for the 0.95"-separation Aa,E pair resulted in $\theta = 266^{\circ}$, i.e. affected by 180° compared to the WDS value reported by Mason et al. (2009) and the independent value of Tokovinin et al. (2010). This is in line with a recent footnote in Sota et al. (2014) reporting an independent observations by Aldoretta et al. (in prep.) and by AstraLux for pair Aa, E confirming the probable 180° offset in some of the position angle measurements listed in the WDS.

HD 93129 A and B (Fig. 17) This is the closest O2 I star from Earth and has been observed once with PIONIER and three times with NACO/SAM. The Aa,Ab pair is well constrained at $\rho \approx 30$ mas and $\Delta H \approx 1.3$. Our detections most probably corresponds to the companion first resolved by the HST fine guider sensor (Nelan et al. 2004). The separation has decreased from 55 mas in 2004 to 43 mas in 2006 and to 27 mas in 2013, indicating that long baseline interferometry will be needed to pursue the monitoring of this extremely long-period system. The position angle value of $\theta = 356^{\circ}$ obtained by (Nelan et al. 2004) seems incompatible with the anti-clockwise rotation of the companion revealed by subsequent measurements (θ decreasing from 14 to 6° from 2006 to 2013).

Two other companions have been reported, with respective separations of 2.8'' (Aa,B) and 5'' (Aa,C) (Mason et al. 1998; Sana et al. 2010), which we also resolved. The B companion is bright enough that an interferometric analysis of the SAM data can be performed but no close companions were found within the usual 5-mag contrast limit. We further resolved three previously unreported companions at separations of 1.8'', 3.9'' and 4.8'' and with ΔH of 6.8, 6.0 and 7.0, resulting in a total of six companions within 5'' from the central star. We label the new components E to G by increasing separation. Mason et al. (1998) mentioned a (B,D) pair with a separation of 3''. The location of the D component in the NACO FOV is unclear. The only detection close to B is component E, but (B,E) has a separation of about 2'', not 3''. To avoid confusion between misidentified components, we did not assign the D label to any of our detected stars.

HD 152248 It is a 6 d period SB2 colliding-wind system (Sana et al. 2001, 2004). Mason et al. (1998, 2009) reported on a $\Delta V = 2$ companion at 50 mas, that could not be confirmed by Ladratta et al. (in prep.). We observed the system both with PIONIER and NACO and neither revealed a companion above our adopted significance threshold. The P_1 probability of the single star model is 0.92, hence excellent. We concluded accordingly that a binary model is not needed to explain the data and reported HD 152248 to be unresolved. Interestingly, the deepest (non-significant) minimum in the χ^2 -map of the PIONIER binary model is at 50 mas but we note tens of similar minima in the binary-model χ^2 -map. If this was still to represent a binary companion, it would have a flux of only 1.3% of that of the central star (hence $\Delta H \sim 4.7$), in stark contrast with $\Delta V = 2$ reported by Mason et al. (2009).

HD 152723 It is resolved with $\rho \approx 100$ mas and $\theta \approx 310^\circ$ (Aa,Ab). The quality of the PIONIER fit is poor because the separation is larger than the OWA. The companion is most probably the one reported by Mason et al. (2009): $\rho = 98$ mas, $\theta = 125.6^\circ$, $\Delta V = 1.7$. The PIONIER and SAM position angle measurements yield opposite values to that of Mason et al. (1998, 2009) but it is impossible to obtain a decent fit with a position angle compatible with the value Mason et al. value. As for HD 57061, this suggests a probable $\pm 180^\circ$ degeneracy in some of the WDS position angle values. The B, C and D components reported by Mason et al. (1998) are outside our FOV. Finally, the object is also reported as an 18.9 d period SB1 system is early OWN results.

HD 155889 It is a $\rho \approx 190$ mas pair (A,B). The quality of the PIONIER fit is poor because the separation is larger than the OWA but the SAM data are very good and confirm that our detection corresponds to the companion already reported by Mason et al. (2009). A faint companion at 7" (A,C) is further seen in the NACO FOV. The object is reported as SB2 (possibly SB3) by OWN.

HDE 319703 A OWN indicates a 16.4 d SB system. SAM resolved it as a 185 mas pair (A,B). A distant faint companion (A,C) is also seen in the NACO FOV, indicating a total number of three companions for HDE 319703.

16 Sgr \equiv HD 167263 A and B (Fig. 19) The A component is a known pair (Aa,Ab) that we could resolve both with PIONIER and NACO/SAM. The measured separation of $\rho \approx 80$ mas is slightly larger than the 2006 measurements of Mason et al. (2009) ($\rho = 70$ mas). The PIONIER position angle is not well constrained (and affected by a $\pm 180^{\circ}$ degeneracy) since the phase closure is poorly fitted. However, NACO/SAM allows us to fix $\theta = 333^{\circ}$, i.e. with a 180° offset compared to the Mason et al. (2009) observations ($\theta \approx 150^{\circ}$). The much smaller magnitude difference between the Aa,Ab components in the H-band than in the V and Ks-band suggests that Ab is a rather red object. The known B component at 5.9" as well as three additional companions (C, D and E) with separations between 5.8" and 7.3" are all well detected in our NACO FOV.

HD 168076 A and B (Fig. 19) We resolve the A,B pair at $\rho \approx 150$ mas reported by Mason et al. (2009) twice with PIONIER and once with NACO/SAM. The NACO/SAM measurements are the most reliable. The pair is visible as SB2 in spectroscopy, although no orbital motion was detected (Sana et al. 2009) in agreement with the large separation, hence very long period. Five other faint companions are detected in the NACO FOV with separations between 3.7" and 6.6", which we labeled C to G by increasing magnitudes.

A.4. Previously known companions with $\rho > 200$ mas

NX Vel = HD 73882 It is a quadruple system formed by a known 0.65" pair (A,B) that we resolved in the NACO-FOV data and that contains an eclipsing system (Otero 2003, $P_{\rm orb} \sim 2.9$) and a SB one (Sota et al. 2014, $P_{\rm orb} \sim 20.6$). The agreement with previous measurements is excellent.

LM Vel \equiv **HD 74194** This O8.5 Ib-II(f) star presents RV variations (Barbá et al. 2006) and is a SB candidate. It has been suggested as the possible counterpart of the fast X-ray transient IGR J08408-4503 (Masetti et al. 2006). We detect a ΔH and Ks = 6 mag companion at 4.5" (A,B) in the NACO FOV.

HD 93161 A and B Both the A and B components are O-type stars, separated by 2" and are clearly resolved in the NACO- FOV. HD 93161 A is a SB2 system with a period of 8.6 d (Nazé et al. 2005). HD 93161 B is noted as RV variable by the same authors and as SB1 by Chini et al. (2012). Both the A and B components are bright enough for an interferometric analysis of the SAM data, but no companion was found. The object was not observed with PIONIER.

HD 93205 A Components A and B of HD 93205 form a pair separated by almost 20", the B companion being outside our FOV. HD 93205 A itself is an eclipsing SB2 binary. Sota et al. (2014) reported on the previously unpublished companion (noted C in the present work) at 3.7" with $\Delta V = 9.3$ and a $\theta = 272^{\circ}$. We also detect it in the NACO-FOV data, and obtain $\rho = 3.70 \pm 0.05$ ", $\Delta H = 5.8 \pm 0.1$, $\Delta K = 5.3 \pm 0.2$ and $\theta = 270.4 \pm 1.3^{\circ}$, in perfect agreement with the position reported by Sota et al. (2014). This demonstrates the accuracy of the astrometry obtained for companions detected in the NACO FOV despite the unusual shape of the PSF. It also demonstrates the fact that it is easier to detect companion in the NIR given the more favorable flux contrast resulting either from the color of the central O-type object or from the more limited extinction affecting background objects.

HD 101205 This is another complicated multiple system with three visual pairs previously resolved at separations of 0.36'' (A,B), 1.7'' (AB,C) and 9.6'' (AB,D). The outer pair falls outside our FOV, but we detected the B and C components in our NACO images. The A,B pair further contains an eclipsing binary (Otero 2007, $P_{\rm orb} = 2.08\,\rm d$) and a spectroscopic binary with a period of $2.8\,\rm d$ (Sana et al. 2011a), bringing the total number of stars within 10'' to six. It is currently not possible to decide which component of the A,B pair is the eclipsing one and which is the spectroscopic one.

HD 113904 B $\equiv \theta$ Mus B The θ Mus A,B pair is separated by $\approx 5.5''$. The A component is a WR+O binary (WR48) and the B component is an O9 III star. While both components fall within the NACO FOV, HD 113904 B was our prime target given the SMaSH+ focus on O stars. θ Mus B is reported as SB by both Chini et al. (2012) and Sota et al. (2014). Unfortunately, the star was not observed with PIONIER. We however reported a new pair (B,C) with a separation of 3.45" and a magnitude difference of 5.5 in the H-band.

HD 114886 A (Fig. 17) is a high-order multiple system. The central pair, Aa,Ab, is separated by 0.24" (Mason et al. 2009; Tokovinin et al. 2010), one of the components being a 13.6 d period SB1 (OWN, Sota et al. 2014). The B component, separated by 1.7" was already reported by (Mason et al. 1998). We detected four other components in the NACO FOV – labeled C to F in order of increasing separation –, yielding total of seven companions.

 ${
m HD\,135591}$ The 5.5" known A,B pair is clearly resolved in our NACO-FOV data.

HDE 319718 A and B \equiv **Pismis 24-1 AB** (Fig. 20) This object was previously resolved by Maíz Apellániz et al. (2007) with a separation of 0.36". Barr Domínguez et al. (2013) recently reported a 2.36 d photometric period indicating that one of the components of the pair is an eclipsing binary system. The A and B components are clearly resolved by NACO/SAM. We further detected five additional faint companions (labeled C to G) in the NACO FOV.

B. Notes on supplementary targets

B.1. Newly resolved targets

HD 46150 Located in NGC 2244, HD 46150 is a probable long period binary (Mahy et al. 2009). The WDS lists 15 companions (B to P), 11 of them (B to L) within 75" (Mason et al. 1998; Maíz Apellániz 2010). Only companions B and C are within our field of investigation. We clearly detected the B component but not the C one. With $\Delta V \approx 5$ and $\Delta z \approx 6$, the C component magnitude may fall below our detection threshold in H and Ks. We however detected a new faint companion (A,Q) at 2.1" with $\Delta H = 7.2$.

HD 46202 This object is identified as HD 46180 D in the WDS. A 3.7'' companion to HD 46202 (D,E) was identified by Maíz Apellániz (2010), which we confirm. The companion is about 1 mag brighter in the NIR than in the z-band. We detect an additional star at 86 mas from HD 46202 (Da,Db) and with 1.9 Ks-mag difference.

HD 46966 This object is a 3.2" pair (A,B) with an extremely faint companion $\Delta I = 10$ (Turner et al. 2008), i.e. well below the detection limit of our NACO observations. We however resolve a relatively bright nearby companion. The new pair (Aa,Ab) has a separation of 50 mas and a magnitude difference of $\Delta H = 1.1$.

V640 Mon \equiv HD 47129 Plaskett's star is a known SB2 system with $P_{\rm orb} \sim 14.4 \, {\rm d}$ (Linder et al. 2008) and the only O-type binary known with a magnetic star. In addition to the two known visual companions at 0.78" and 1.12" (Turner et al. 2008), NACO/SAM resolved a new faint companion at 36 mas with $\Delta H \approx 4.0$, i.e. too faint to be confirmed by PIONIER. Uncertainties on the separation are large, calling for new measurements.

HD 51533 It has five identified companions (B to F) in the WDS. With a separation of 2.6", only the A,B pair falls within the NACO FOV. Beside companion B, we detected two new pairs: Aa,Ab with a separation of 0.6" and Aa,G at 2.9".

HD 76535 We detect a previously unreported $\Delta H = 4.4$ companion at 2.8".

HD 93128 We detect two companions: A,B with $\Delta H = 2.1$ and $\rho = 6.6''$ and A,C with $\Delta H = 5.4$ and $\rho = 3.7''$. A,C was previously unreported.

HD 93190 We detect a previously unreported pair of companions at 4.2", separated by a fraction of an arcsec. We labeled them Ba and Bb according to their brightness. Hence Bb ($\Delta H_{A,Bb} = 5.45$) is a couple of mas closer to A than Ba ($\Delta H_{A,Ba} = 5.31$).

HDE 306097 We detect a previously unreported bright companion at 38 mas with $\Delta H = 1.0$ (A,B).

HD 100099 It is an 21.6 d period SB2 system (Sana et al. 2011a). We detect an additional companion at 0.9'' with $\Delta H = 4.2$. We label the new visual pair A,B.

HD 100444 We detect a previously unreported companion at 3.9" with $\Delta H = 3.55(A,B)$.

HD 101413 It is a 3 to 6 month-period SB2 system (Sana et al. 2011a), with the spectroscopic companion being a likely mid-B star. Our NACO/SAM data reveal a rather nearby companion (A,B) at 54 mas. This companion is too far away and too bright ($\Delta H = 2.6$) to be associated with the spectroscopic companion, so that HD 101413 is a likely hierarchical triple system. A third component (A,C) is detected in the NACO FOV at 1.8".

B.2. Resolved spectroscopic companions

HD 47839 \equiv 15 Mon With a period close to 25 yr (Gies et al. 1997), HD 47839 Aa,Ab is the prototypical O-type SB system that has been resolved by high resolution imaging techniques (Gies et al. 1993). Given the long timescales involved, the exact orbit is still debated (Cvetković et al. 2010; Tokovinin et al. 2010; Maíz Apellániz 2010) with each new measurement adding its contribution to estimate the orbital motion of the companion. Our 2011.2 measurement indicates $\rho = 108.5 \pm 3.5$ mas and $\theta = 258 \pm 3^{\circ}$. Our measured position is more in agreement with the 2008.8 and 2009.2 measurements of Tokovinin et al. (2010) than with the contemporaneous 2008.0 measurement of Maíz Apellániz (2010). The 3.0" A,B pair reported by Mason et al. (1998) is also detected in the NACO FOV.

HD 152234 It is a 125 d period SB2 system (Sana et al. 2012b) that we label Aa,Ab. The spectroscopic companion is marginally resolved in our PIONIER observations with $\rho = 0.9 \pm 1.9$ mas and an magnitude difference of $\Delta H = 1.37$. HD 152234 has two more distant companions (A,B and A,C) at 0.5" and 5.5" (Mason et al. 1998). Unfortunately, we are lacking NACO data for this system so that we cannot confirm their presence.

HD 168137 It was resolved as a 2'' pair (A,B) by Hipparcos (WDS) but we lack NACO observation for this system. HD 168137A itself is an O7 V + O8 V 912 d period SB system (Aa,Ab Sana et al. 2012b) that we marginally resolve with PIONIER with a 6 mas separation.

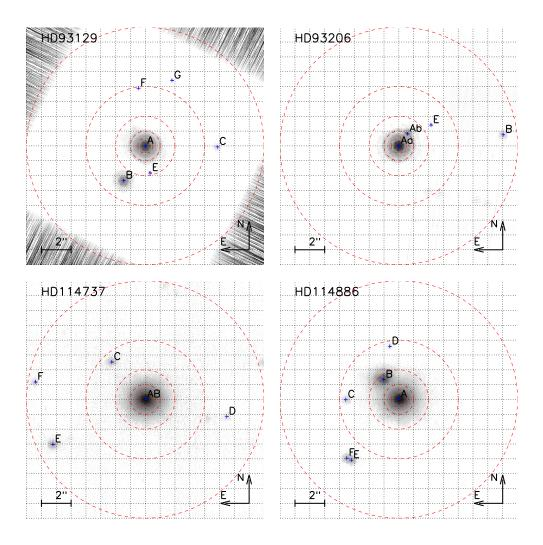
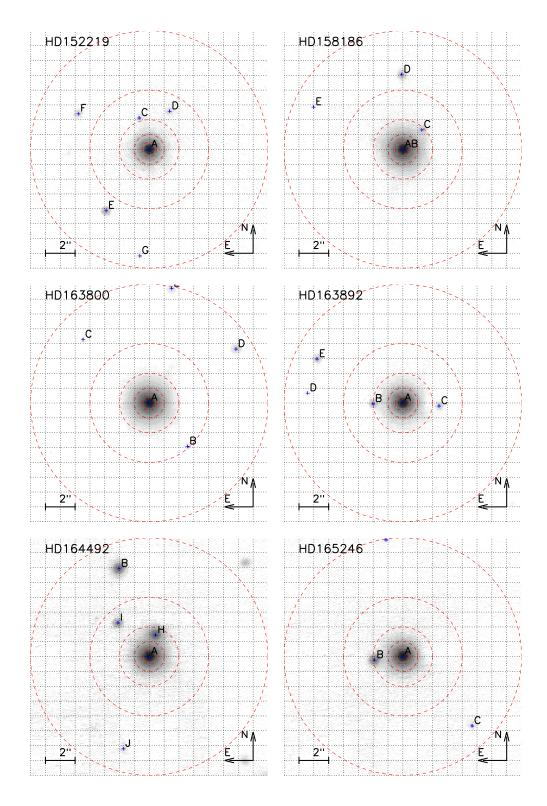


Fig. 17.— NACO images of the surroundings of HD 93129, HD 93206, HD 114737 and HD 114886. Dotted lines are separated by 1". Dashed circles have radii of 0.5", 1", 2", 4" and 8". Companions are identified by a letter and their position in the field is marked by a cross-hair (+).



 $Fig.\ 18. \\ -- Same\ as\ Fig.\ 17\ for\ HD\ 152219,\ HD\ 158186,\ HD\ 163800,\ HD\ 163892,\ HD\ 164492\ and\ HD\ 165246.$

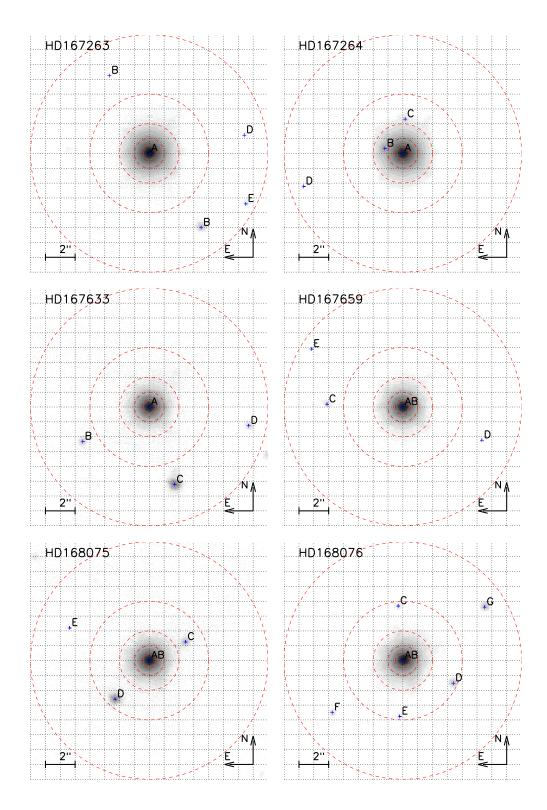


Fig. 19.— Same as Fig. 17 for HD 167263, HD 167264, HD 167633, HD 167659, HD 168075 and HD 168076.

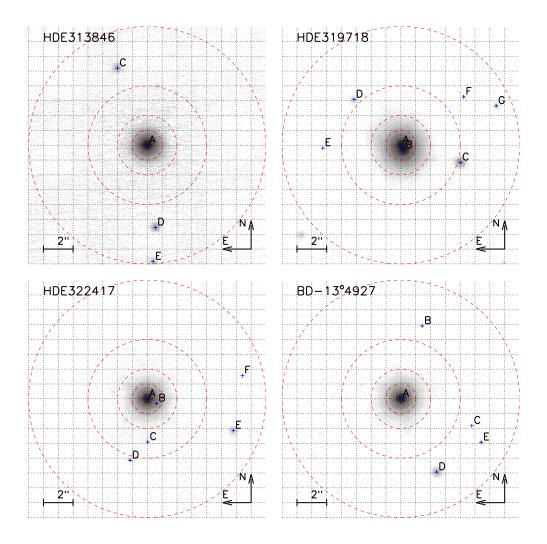


Fig. 20.— Same as Fig. 17 for HDE 313846, HDE 319718, HDE 322417 and BD $-13^{\circ}4927$.

REFERENCES

- Absil, O., Le Bouquin, J.-B., Berger, J.-P., et al. 2011, A&A, 535, A68
- Abt, H. A., Levy, S. G., & Gandet, T. L. 1972, AJ, 77, 138
- Barbá, R., Gamen, R., & Morrell, N. 2006, The Astronomer's Telegram, 819, 1
- Barbá, R. H., Gamen, R., Arias, J. I., et al. 2010, in Revista Mexicana de Astronomia y Astrofisica Conference Series, Vol. 38, 30
- Barr Domínguez, A., Chini, R., Pozo Nuñez, F., et al. 2013, A&A, 557, A13
- Benaglia, P., Cappa, C. E., & Koribalski, B. S. 2001, A&A, 372, 952
- Bonneau, D., Delfosse, X., Mourard, D., et al. 2011, A&A, 535, A53
- Bonnell, I. A., Vine, S. G., & Bate, M. R. 2004, MNRAS, 349, 735
- Boyajian, T. S., Gies, D. R., Dunn, J. P., et al. 2007, ApJ, 664, 1121
- Chini, R., Hoffmeister, V. H., Nasseri, A., Stahl, O., & Zinnecker, H. 2012, MNRAS, 424, 1925
- Conti, P. S., Leep, E. M., & Lorre, J. J. 1977, ApJ, 214, 759
- Crampton, D. 1972, MNRAS, 158, 85
- Cvetković, Z., Vince, I., & Ninković, S. 2010, New. Astron., 15, 302
- De Becker, M. 2007, A&A Rev., 14, 171
- De Becker, M., Sana, H., Absil, O., Le Bouquin, J.-B., & Blomme, R. 2012, MNRAS, 423, 2711
- De Becker, M., Rauw, G., Blomme, R., et al. 2004, A&A, 420, 1061
- Denoyelle, J. 1987, A&AS, 70, 373
- Duchêne, G., & Kraus, A. 2013, ARA&A, 51, 269
- Fullerton, A. W. 1990, PhD thesis, Toronto Univ. (Ontario).

- Gamen, R., Barbá, R. H., Morrell, N. I., Arias, J., & Maíz Apellániz, J. 2008, in Revista Mexicana de Astronomia y Astrofisica Conference Series, Vol. 33, 54–54
- Garmany, C. D., Conti, P. S., & Massey, P. 1980, ApJ, 242, 1063
- Gies, D. R., Penny, L. R., Mayer, P., Drechsel, H., & Lorenz, R. 2002, ApJ, 574, 957
- Gies, D. R., Mason, B. D., Hartkopf, W. I., et al. 1993, AJ, 106, 2072
- Gies, D. R., Mason, B. D., Bagnuolo, Jr., W. G., et al. 1997, ApJ, 475, L49
- Grellmann, R., Preibisch, T., Ratzka, T., et al. 2013, A&A, 550, A82
- Haguenauer, P., Abuter, R., Alonso, J., et al. 2008, in Society of Photo-Optical Instrumentation Engineers (SPIE) Conference Series, Vol. 7013
- Haguenauer, P., Alonso, J., Bourget, P., et al. 2010, in Society of Photo-Optical Instrumentation Engineers (SPIE) Conference Series, Vol. 7734, 04–11
- Hohle, M. M., Neuhäuser, R., & Schutz, B. F. 2010, Astronomische Nachrichten, 331, 349
- Hubrig, S., Schöller, M., Kharchenko, N. V., et al. 2011, A&A, 528, A151
- Klaassen, P. D., Testi, L., & Beuther, H. 2012, A&A, 538, A140
- Kratter, K. M. 2011, in Astronomical Society of the Pacific Conference Series, Vol. 447, Evolution of Compact Binaries, ed. L. Schmidtobreick, M. R. Schreiber, & C. Tappert, 47
- Kratter, K. M., & Matzner, C. D. 2006, MNRAS, 373, 1563
- Kratter, K. M., Matzner, C. D., Krumholz, M. R., & Klein, R. I. 2010, ApJ, 708, 1585
- Krumholz, M. R. 2012, ApJ, 759, 9
- Krumholz, M. R., Klein, R. I., & McKee, C. F. 2007, ApJ, 656, 959
- —. 2012, ApJ, 754, 71

- Lacour, S., Tuthill, P., Amico, P., et al. 2011a, A&A, 532, A72
- Lacour, S., Tuthill, P., Ireland, M., Amico, P., & Girard, J. 2011b, The Messenger, 146, 18
- Le Bouquin, J.-B., & Absil, O. 2012, A&A, 541, A89
- Le Bouquin, J.-B., Berger, J.-P., Lazareff, B., et al. 2011, A&A, 535, A67
- Le Bouquin, J.-B., Berger, J.-P., Zins, G., et al. 2012, in Society of Photo-Optical Instrumentation Engineers (SPIE) Conference Series, Vol. 8445
- Levato, H., Malaroda, S., Garcia, B., Morrell, N., & Solivella, G. 1990, ApJS, 72, 323
- Linder, N., Rauw, G., Martins, F., et al. 2008, A&A, 489, 713
- Linder, N., Rauw, G., Sana, H., De Becker, M., & Gosset, E. 2007, A&A, 474, 193
- Mahy, L., Gosset, E., Sana, H., et al. 2012, A&A, 540, A97
- Mahy, L., Nazé, Y., Rauw, G., et al. 2009, A&A, 502, 937
- Maíz Apellániz, J. 2010, A&A, 518, A1
- Maíz Apellániz, J., Walborn, N. R., Morrell, N. I., Niemela, V. S., & Nelan, E. P. 2007, ApJ, 660, 1480
- Maíz Apellániz, J., Sota, A., Morrell, N. I., et al. 2013, in Massive Stars: From alpha to Omega
- Martins, F., & Plez, B. 2006, A&A, 457, 637
- Masetti, N., Bassani, L., Bazzano, A., et al. 2006, The Astronomer's Telegram, 815, 1
- Mason, B. D., Gies, D. R., Hartkopf, W. I., et al. 1998, AJ, 115, 821
- Mason, B. D., & Hartkopf, W. I. 2003, IAU Special Session, 3
- Mason, B. D., Hartkopf, W. I., Gies, D. R., Henry, T. J., & Helsel, J. W. 2009, AJ, 137, 3358
- Mason, B. D., Wycoff, G. L., Hartkopf, W. I., Douglass, G. G., & Worley, C. E. 2001, AJ, 122, 3466

- Mayer, P., Harmanec, P., & Pavlovski, K. 2013, A&A, 550, A2
- Mayer, P., Harmanec, P., Sana, H., & Le Bouquin, J. 2014, AJ, in press (arXiv: 1408.1958)
- Mayer, P., Lorenz, R., Drechsel, H., & Abseim, A. 2001, A&A, 366, 558
- McKee, C. F., & Tan, J. C. 2003, ApJ, 585, 850
- Nasseri, A., Chini, R., Harmanec, P., et al. 2014, A&A, in press (arXiv:1408.0956)
- Nazé, Y., Antokhin, I. I., Sana, H., Gosset, E., & Rauw, G. 2005, MNRAS, 328
- Nazé, Y., Ud-Doula, A., Spano, M., et al. 2010, A&A, 520, A59
- Nazé, Y., Walborn, N. R., Rauw, G., et al. 2008, AJ, 135, 1946
- Nelan, E. P., Walborn, N. R., Wallace, D. J., et al. 2004, AJ, 128, 323
- Otero, S. A. 2003, Information Bulletin on Variable Stars, 5480, 1
- —. 2005, Information Bulletin on Variable Stars, 5631, 1
- —. 2006, Open European Journal on Variable Stars, 45, 1
- —. 2007, Open European Journal on Variable Stars, 72, 1
- Pauls, T. A., Young, J. S., Cotton, W. D., & Monnier, J. D. 2005, PASP, 117, 1255
- Penny, L. R., Seyle, D., Gies, D. R., et al. 2001, ApJ, 548, 889
- Preibisch, T., Balega, Y., Hofmann, K.-H., Weigelt, G., & Zinnecker, H. 1999, n/a, 4, 531
- Rauw, G., Nazé, Y., Carrier, F., et al. 2001, A&A, 368, 212
- Rauw, G., Nazé, Y., Fernández Lajús, E., et al. 2009, MNRAS, 398, 1582
- Rauw, G., Sana, H., Gosset, E., et al. 2000, A&A, 360, 1003
- Rauw, G., Sana, H., Spano, M., et al. 2012, A&A, 542, A95

- Rauw, G., Vreux, J.-M., Stevens, I. R., et al. 2002, A&A, 388, 552
- Rizzuto, A. C., Ireland, M. J., Robertson, J. G., et al. 2013, MNRAS, 436, 1694
- Sana, H. 2009, A&A, 501, 291
- Sana, H., & Evans, C. J. 2011, in IAU Symposium, ed. C. Neiner, G. Wade, G. Meynet, & G. Peters, Vol. 272, 474
- Sana, H., Gosset, E., & Evans, C. J. 2009, MN-RAS, 400, 1479
- Sana, H., Gosset, E., Nazé, Y., Rauw, G., & Linder, N. 2008a, MNRAS, 386, 447
- Sana, H., Gosset, E., Rauw, G., Sung, H., & Vreux, J.-M. 2006, A&A, 454, 1047
- Sana, H., James, G., & Gosset, E. 2011a, MNRAS, 416, 817
- Sana, H., Lacour, S., Le Bouquin, J., et al. 2012a, in Astronomical Society of the Pacific Conference Series, Vol. 465, Proceedings of a Scientific Meeting in Honor of Anthony F. J. Moffat, ed. L. Drissen, C. Rubert, N. St-Louis, & A. F. J. Moffat, 363
- Sana, H., & Le Bouquin, J.-B. 2010, in Revista Mexicana de Astronomia y Astrofisica Conference Series, Vol. 38, 27
- Sana, H., Le Bouquin, J.-B., De Becker, M., et al. 2011b, ApJ, 740, L43
- Sana, H., Le Bouquin, J.-B., Mahy, L., et al. 2013a, A&A, 553, A131
- Sana, H., Momany, Y., Gieles, M., et al. 2010, A&A, 515, A26
- Sana, H., Nazé, Y., O'Donnell, B., Rauw, G., & Gosset, E. 2008b, New. Astron., 13, 202
- Sana, H., Rauw, G., & Gosset, E. 2001, A&A, 370, 121
- —. 2007, ApJ, 659, 1582
- Sana, H., Stevens, I. R., Gosset, E., Rauw, G., & Vreux, J.-M. 2004, MNRAS, 350, 809
- Sana, H., de Mink, S. E., de Koter, A., et al. 2012b, Science, 337, 444

- Sana, H., de Koter, A., de Mink, S. E., et al. 2013b, A&A, 550, A107
- Sota, A., Maíz Apellániz, J., Morrell, N. I., et al. 2014, ApJS, 211, 10
- Sota, A., Maíz-Apellániz, J., Walborn, N. R., & Shida, R. Y. 2008, in Rev. Mex. A.A. (Conf. Ser.), Vol. 33, Massive Stars: Fundamental Parameters and Circumstellar Interactions, ed. P. Benaglia, G. Bosch, & C. Cappa, 56
- Stickland, D. J., Koch, R. H., Pachoulakis, I., & Pfeiffer, R. J. 1993, The Observatory, 113, 204
- Stickland, D. J., & Lloyd, C. 2001, The Observatory, 121, 1
- Stickland, D. J., Lloyd, C., & Sweet, I. 1998, The Observatory, 118, 7
- Tan, J. C., Beltran, M. T., Caselli, P., et al. 2014, in Protostars and Planets VI, in press (arXiv: 1402.0919)
- Thackeray, A. D. 1966, MNRAS, 134, 97
- Thackeray, A. D., Tritton, S. B., & Walker, E. N. 1973, MmRAS, 77, 199
- Tokovinin, A. 2004, in Revista Mexicana de Astronomia y Astrofisica, vol. 27, Vol. 21, Revista Mexicana de Astronomia y Astrofisica Conference Series, ed. C. Allen & C. Scarfe, 7–14
- Tokovinin, A., Mason, B. D., & Hartkopf, W. I. 2010, AJ, 139, 743
- Trepl, L., Hambaryan, V. V., Pribulla, T., et al. 2012, MNRAS, 427, 1014
- Turner, N. H., ten Brummelaar, T. A., Roberts, L. C., et al. 2008, AJ, 136, 554
- Tuthill, P., Lacour, S., Amico, P., et al. 2010, in Society of Photo-Optical Instrumentation Engineers (SPIE) Conference Series, Vol. 7735
- Valtonen, M., & Karttunen, H. 2006, The Three-Body Problem
- van Leeuwen, F. 2007, A&A, 474, 653
- van Leeuwen, F., & van Genderen, A. M. 1997, A&A, 327, 1070

- van Loo, S., Runacres, M. C., & Blomme, R. 2006, A&A, 452, 1011
- Wade, G. A., Grunhut, J., Gräfener, G., et al. 2012, MNRAS, 419, 2459
- Williams, S. J., Gies, D. R., Hillwig, T. C., Mc-Swain, M. V., & Huang, W. 2011, AJ, 142, 146
- -.. 2013, AJ, 145, 29
- Zinnecker, H., & Yorke, H. W. 2007, ARA&A, 45, 481

This 2-column preprint was prepared with the AAS IATEX macros v5.2.

 $TABLE \ 1 \\ SMASH+ \ SURVEY \ MAIN \ TARGET \ LIST$

	rum.	Obj		Sp. Type	R.A.	DEC.	H	Ks	V^{a}
PIO	SAM	HD/BD/CPD	Name		hh:mm:ss.sss	dd:am:as.ss			
у	у	HD 52266		O9.5 III	07:00:21.077	-05:49:35.95	7.237	7.265	7.213
у	У	HD 53975	HR 2679	07.5 V	07:06:35.964	-12:23:38.23	6.814	6.819	6.473
у	у	HD 54662	HR 2694	07 V	07:09:20.249	-10:20:47.64	6.172	6.206	6.212
У	у	HD 55879	HR 2739	O9.7 III	07:14:28.253	-10:18:58.50	6.452	6.502	6.018
у	У	HD 57060	29 CMa	O7 Ia	07:18:40.378	-24:33:31.32	5.190	5.146	4.966
у	У	HD 57061	τ CMa	O9 II	07:18:42.487	-24:57:15.78	4.769	4.786	4.390
у	У	HD 68450	···	O9.7 II	08:11:01.683	-37:17:32.55	6.444	6.474	6.442
у	У	HD 71304		O9.11	08:24:55.790	-44:18:03.01	7.021	6.927	8.187
У	У	HD 73882	NX Vel	08.5 IV	08:39:09.524	-40:25:09.28	6.020	5.917	7.211
у	у	HD 74194	LM Vel	O8.5 Ib-II	08:40:47.792	-45:03:30.22	6.887	6.808	7.550
у	у	HD 75211		O8.5 II	08:47:01.592	-44:04:28.85	6.535	6.402	7.508
у	у	HD 75759		O9 V	08:50:21.017	-42:05:23.27	6.255	6.288	5.991
у	У	HD 76341		O9.5 IV	08:54:00.615	-42:29:08.75	6.406	6.317	7.167
У	У	HD 76556		06 IV	08:55:07.144	-47:36:27.15	7.141	7.053	8.198
У	у	HD 76968		O9.5 Ib	08:57:28.850	-50:44:58.21	6.757	6.664	7.078
у	у	CPD-47°2963		O5 I	08:57:54.620	-47:44:15.71	6.060	5.901	8.45
У	У	HD 93129 AaAb		O2 I	10:43:57.462	-59:32:51.27	6.140	6.014	7.010
_	У	HD 93129 Rand HD 93129 B		O3.5 V	10:43:57.638	-59:32:53.50	6.140	6.014	8.84
У	у	HD 93130	V661 Car	O6.5 III	10:44:00.371	-59:52:27.50	7.257	7.148	8.068
у	у	HD 93160		07 III	10:44:07.267	-59:34:30.61	7.142	7.075	7.815
_	у	HD 93161 A		O7.5 V	10:44:08.840	-59:34:34.49	7.024	6.959	7.830
_	у	HD 93161 B		O6.5 IV	10:44:08.840	-59:34:34.49	7.024	6.959	7.830
У	у	HD 93206	QZ Car	O9.7 Ib	10:44:22.910	-59:59:35.95	5.393	5.252	6.306
У	У	HD 93205	V560 Car	O3.5 V	10:44:33.740	-59:44:15.46	7.386	7.342	7.746
у	у	HD 93222		07 V	10:44:36.250	-60:05:28.88	7.499	7.436	8.102
у	у	HD 93250		O4 III	10:44:45.028	-59:33:54.67	6.720	6.706	7.365
y	y	HD 93403		O5 III	10:45:44.122	-59:24:28.15	6.607	6.540	7.272
y	у	HD 93632		O5 I	10:47:12.631	-60:05:50.80	7.058	6.854	8.356
y	y	HD 93843		O5 III	10:48:37.769	-60:13:25.53	7.267	7.234	7.319
У	y	HDE 303492		O8.5 Ia	10:51:52.753	-58:58:35.31	7.107	6.945	8.850
y	y	HD 94963		O7 II	10:56:35.786	-61:42:32.27	7.349	7.330	7.149
у	у	HD 96670		O8.5 Ia	11:07:13.933	-59:52:23.17	7.069	7.004	7.446
y	y	HD 96917		O8.5 Ib	11:08:42.620	-57:03:56.93	6.821	6.772	7.079
у	у	HD 97253		O5 III	11:10:42.046	-60:23:04.15	6.712	6.698	7.110
У	У	HD 101131	V1051 Cen	O5.5 V	11:37:48.436	-63:19:23.51	7.007	6.997	7.142
у	у	HD 101190		O6 IV	11:38:09.912	-63:11:48.61	7.175	7.157	7.313
_	у	HD 101205	V871 Cen	O7 Ib	11:38:20.375	-63:22:21.95	6.296	6.217	6.460
_	у	HD 101436		O6.5 V	11:39:49.961	-63:28:43.56	7.419	7.366	7.594
У	у	HD 101545 A		O9.5 II	11:40:37.007	-62:34:05.07	6.316	6.314	6.366
у	у	HD 112244		O8.5 Iab	12:55:57.134	-56:50:08.89	5.282	5.217	5.384
_	у	HD 113904	θ Mus B	O9 III	13:08:07.048	-65:18:26.98	7.136	6.928	5.53
_	у	HD 114737		O8.5 III	13:13:45.528	-63:35:11.75	7.487	7.437	7.995
у	у	HD 114886 A		O9 III	13:14:44.381	-63:34:51.77	6.553	6.538	6.859
_	у	HD 115071	V961 Cen	O9.5 III	13:16:04.802	-62:35:01.47	7.299	7.280	7.961
_	у	HD 115455		O8 III	13:18:35.360	-62:29:28.39	7.461	7.437	9.97
_	у	HD 117856		O9.7 II	13:34:43.414	-63:20:07.52	6.806	6.739	7.378
_	у	${ m HD}120678$		O9.5 V	13:52:56.414	-62:43:14.24	7.129	6.930	7.872
У	у	${ m HD}123590$		08 V	14:10:43.969	-62:28:44.42	7.225	7.214	7.620
у	у	HD 124314 A		O6 III	14:15:01.616	-61:42:24.59	6.118	6.086	6.640
_	у	${ m HD}125206$		O9.7 IV	14:20:09.041	-61:04:54.61	7.314	7.271	7.920
у	у	${ m HD}125241$		O8.5 Ib	14:20:22.788	-60:53:22.26	6.988	6.862	8.276
у	у	${ m HD}135240$	δ Cir	O7.5 V	15:16:56.894	-60:57:26.12	5.216	5.185	5.075
у	у	${ m HD}135591$	HR 5680	O8 IV	15:18:49.142	-60:29:46.80	5.585	5.599	5.457
y	у	${ m HD}148937$		O6	16:33:52.387	-48:06:40.47	5.744	5.636	6.727
у	у	HD 149038	μ Nor	O9.7 Iab	16:34:05.023	-44:02:43.14	4.679	4.612	4.910
y	У	HD 149404	V918 Sco	O8.5 Iab	16:36:22.564	-42:51:31.91	4.387	4.191	5.475
_	у	${ m HD}149452$		O9 IV	16:37:10.514	-47:07:49.85	7.477	7.337	9.062
\mathbf{y}	У	${ m HD}150135$		O6.5 V	16:41:19.446	-48:45:47.54	6.302	6.238	6.882

Table 1—Continued

Inst PIO	rum. SAM	HD/BD/CPD	Object Name	Sp. Type	R.A. hh:mm:ss.sss	DEC. dd:am:as.ss	H	Ks	V^{a}
у	У	HD 150136		O4 V	16:41:20.445	-48:45:46.74	5.090	4.991	5.540
y	y	HD 151003		O9 III	16:46:34.194	-41:36:38.52	6.509	6.486	7.062
_	y	HD 150958 AB		O6.5 Ia	16:46:38.866	-47:05:24.65	6.267	6.150	7.294
_	y	HD 151018		O9 Ib	16:46:56.117	-45:53:14.33	7.166	7.016	8.717
_	y	HD 151515		O7 II	16:49:48.253	-42:00:06.20	6.713	6.653	7.169
У	y	HD 151804	V973 Sco	O8 Ia	16:51:33.722	-41:13:49.92	4.953	4.795	5.231
y	y	HD 152003		O9.5 Iab	16:52:47.373	-41:47:09.00	6.015	5.914	7.031
у	y	HD 152147		O9.7 Ib	16:53:28.619	-42:07:17.06	6.254	6.170	7.277
_	У	HD 152219	V1292 Sco	O9.5 III	16:53:55.606	-41:52:51.47	7.171	7.112	7.648
_	y	HD 152218	V1294 Sco	O9 IV	16:53:59.989	-41:42:52.83	7.101	7.074	7.606
У	y	HD 152233		O6 Ib	16:54:03.591	-41:47:29.91	6.145	6.098	6.556
У	y	HD 152246		O9 V	16:54:05.300	-41:04:46.11	6.836	6.818	7.315
У	y	HD 152248	V1007 Sco	O7 Ib	16:54:10.063	-41:49:30.12	5.583	5.502	6.131
У	У	HD 152247		O9.5 III	16:54:11.517	-41:38:30.96	6.614	6.592	7.172
У	y	HD 152247	HR 6263	OC9 Iab	16:54:11.641	-41:50:57.27	5.839	5.754	6.463
y _	y	CPD-41°7733		O9 IV	16:54:13.222	-41:50:37:27 -41:50:32.52	7.460	7.398	7.90
37		HDE 326331		O8 IV	16:54:25.958	-41:49:55.89	6.927	6.908	7.546
У	У	HD 152314		O9.5 IV	16:54:32.003	-41:48:18.86	7.243	7.132	7.866
У	У	HD 152314 HD 152405		O9.7 II	16:54:55.371	-40:31:29.38	6.857	6.801	7.201
У	У	HD 152403		O8: Ia	16:54:58.505	-40.31.29.38 -41:09:03.08	5.090	4.904	5.792
У	У	HD 152424		OC9.2 Ia	16:55:03.331	-41.09.03.08 -42:05:27.00	5.220	5.059	6.311
У	У			O6: Ia					8.126
У	У	HD 152386 HD 152623		06: 1a 07 V	16:55:06.451 16:56:15.026	-44:59:21.37 -40:39:35.76	6.617 6.336	$6.475 \\ 6.298$	6.68
У	У			O6.5 III	16:56:54.676			6.758	
У	У	HD 152723		O6.5 IV		-40:30:44.39	6.813 7.373	7.160	7.208
У	У	HDE 322417			16:58:55.392	-40:14:33.34			10.155
У	У	HD 153426	7/1074 C	O9 II-III	17:01:13.007	-38:12:11.88	7.075	7.010	7.470
У	У	HD 154368	V1074 Sco	O9.2 Iab	17:06:28.371	-35:27:03.76	4.851	4.754	6.133
У	У	HD 154643	• • •	O9.7 III	17:08:13.983	-35:00:15.68	6.538	6.533	7.165
У	У	HD 154811		O9.7 Iab	17:09:53.086	-47:01:53.19	5.851	5.788	6.921
У	У	HD 155806	V1075 Sco	O7.5 V	17:15:19.247	-33:32:54.30	5.683	5.591	5.526
У	У	HD 155889		O9.5 IV	17:15:50.752	-33:44:13.21	6.581	6.591	6.552
_	У	HD 155913		O4.5 V	17:16:26.336	-42:40:04.13	7.003	6.912	8.256
У	У	HD 156154		O7.5 Ib	17:17:27.009	-35:32:12.00	6.444	6.356	8.051
У	У	HD 156292	• • •	O9.7 III	17:18:45.814	-42:53:29.92	6.905	6.838	7.508
У	-	LS 4067 A	• • •	O4 I	17:19:05.564	-38:48:49.95	7.207	6.897	11.17
У	У	HDE 319699	• • •	O5 V	17:19:30.417	-35:42:36.14	7.445	7.295	9.622
_	У	HDE 319703 A	• • •	O7.5 V	17:19:46.156	-36:05:52.37	7.294	7.028	10.682
У	y	HD 156738	• • •	O6.5 III	17:20:52.656	-36:04:20.54	6.916	6.756	9.363
_	y	HDE 319718 A	Pismis 24-1 AB	O3.5 I	17:24:43.500	-34:11:56.96	6.175	5.892	10.371
_	У	HDE 319718 B	Pismis 24-17	O3.5 III	17:24:44.700	-34:12:02.00	7.281	6.975	14.500
У	У	HD 158186	V1081 Sco	O9.5 V	17:29:12.925	-31:32:03.44	6.888	6.912	6.996
У	y	HD 159176	V1036 Sco A	07 V	17:34:42.491	-32:34:53.97	5.520	5.538	5.694
У	y	$\mathrm{HD}162978$	63 Oph	O8 II	17:54:54.042	-24:53:13.55	5.966	5.954	6.193
У	y	HD 163800		O7.5 III	17:58:57.259	-22:31:03.17	6.299	6.217	6.996
У	y	$HD\ 163892$		O9.5 IV	17:59:26.312	-22:28:00.87	7.097	7.085	7.442
У	y	${ m HD}164438$		O9 III	18:01:52.279	-19:06:22.07	6.647	6.619	7.483
У	y	${ m HD}164492{ m A}$		O7.5 V	18:02:23.553	-23:01:51.06	7.386	7.305	7.398
_	y	${ m HD}164740$	Herschel 36	O7: V	18:03:40.200	-24:22:43.00	7.451	6.911	9.10
У	y	HD 164794	9 Sgr	O4 V	18:03:52.446	-24:21:38.64	5.748	5.731	5.965
У	y	HD 164816		O9.5 V	18:03:56.843	-24:18:45.11	7.053	7.072	7.089
у	у	${ m HD}165052$		O5.5: V	18:05:10.551	-24:23:54.85	6.474	6.475	6.871
у	у	HDE 313846		O7: Ia	18:05:25.737	-23:00:20.35	7.341	7.104	9.89
_	y	HD 165246		08 V	18:06:04.679	-24:11:43.88	7.288	7.231	7.717
У	y	HD 165921	V3903 Sgr	07 V	18:09:17.700	-23:59:18.25	6.790	6.779	7.324
у	y	HD 166546		O9.5 IV	18:11:57.099	-20:25:24.16	7.148	7.163	7.237
У	_	HD 166734	V411 Ser	O7.5 Iab	18:12:24.656	-10:43:53.03	5.517	5.316	8.420
y	у	HD 167264	15 Sgr	O9.7 Iab	18:15:12.905	-20:43:41.76	5.206	5.163	5.356
У	У	HD 167263	16 Sgr	O9.5 II-III	18:15:12.970	-20:23:16.69	5.906	5.875	5.964
У	У	1112 101200	10 081	JJ.0 11-111	10.10.12.010	20.20.10.03	0.500	0.010	0.004

Table 1—Continued

Inst PIO	trum. SAM	Obje HD/BD/CPD	ect Name	Sp. Type	R.A. hh:mm:ss.sss	DEC. dd:am:as.ss	Н	Ks	V^{a}
_	У	HD 167633		O6.5 V	18:16:49.656	-16:31:04.30	7.386	7.350	8.140
y	У	${ m HD}167659$		O7 II-III	18:16:58.562	-18:58:05.20	6.751	6.673	7.386
У	У	${ m HD}167771$	HR 6841	O7 III	18:17:28.556	-18:27:48.43	6.186	6.125	6.534
У	У	$BD-11^{\circ}4586$		O8 Ib	18:18:03.344	-11:17:38.83	6.736	6.542	9.400
У	У	${ m HD}167971$	MY Ser	O8 Ia	18:18:05.895	-12:14:33.30	5.315	5.138	7.479
-	У	${ m HD}168075$		07 V	18:18:36.043	-13:47:36.46	7.429	7.284	8.761
У	У	$\mathrm{HD}168076\mathrm{AB}$		O4 III	18:18:36.421	-13:48:02.38	6.692	6.573	8.204
У	У	$BD-13^{\circ}4927$		O7 II	18:18:40.091	-13:45:18.58	6.865	6.705	9.550
У	У	HD 168112		O5 III	18:18:40.868	-12:06:23.38	6.724	6.632	8.523
У	_	HD 169515	RY Sct	O9.7 Ib	18:25:31.478	-12:41:24.19	5.854	5.463	9.190
У	_	${ m HD}169582$		O6 Ia	18:25:43.147	-09:45:11.02	7.223	7.078	8.700
y	_	HD 171589		O7.5 II	18:36:12.640	-14:06:55.82	7.497	7.473	8.292
У	-	${ m HD}173010$		O9.7 Ia	18:43:29.710	-09:19:12.60	7.179	7.027	9.188

 $^{^{\}rm a}{\rm Values}$ in italic are taken from SIMBAD (http://simbad.u-strasbg.fr).

 $\begin{tabular}{ll} TABLE 2 \\ SMASH+ SURVEY RUNAWAY TARGET LIST \\ \end{tabular}$

Inst	rum.	Obj	ect	Sp. Type	R.A.	DEC.	Н	Ks	\overline{V}
PIO	SAM	HD/BD/CPD	Name		hh:mm:ss.sss	dd:am:as.ss			
У	У	HD 57682		O9.5 IV	07:22:02.053	-08:58:45.77	6.966	6.939	6.417
_	У	${ m HD60848^{a}}$	BN Gem	O8: V:	07:37:05.731	+16:54:15.29	7.071	6.965	6.850
У	У	HD 66811	ζ Pup	O4 I	08:03:35.047	-40:00:11.33	2.955	2.968	2.249
У	У	${ m HD}75222$		O9.7 Iab	08:47:25.137	-36:45:02.68	6.493	6.403	7.415
_	У	${ m HD}105056$	GS Mus	ON9.7 Ia	12:05:49.879	-69:34:23.00	7.136	7.051	7.437
У	_	$HD\ 148546$		O9 Iab	16:30:23.312	-37:58:21.15	6.901	6.811	7.711
У	У	${ m HD}149757$	ζ Oph	O9.5 IV	16:37:09.530	-10:34:01.75	2.667	2.684	2.565
У	У	HD 153919	V884 Sco	O6 Ia	17:03:56.773	-37:50:38.91	5.639	5.496	6.546
У	_	${ m HD}156212$		O9.7 Iab	17:17:27.596	-27:46:00.81	6.573	6.498	7.905
_	_	${ m HD}157857$		O6.5 II	17:26:17.332	-10:59:34.79	7.276	7.247	7.780
У	У	$HD\ 163758$		O6.5 Ia	17:59:28.367	-36:01:15.58	7.163	7.157	7.318
у	_	${ m HD}175754$		O8 II	18:57:35.709	-19:09:11.25	7.170	7.168	7.016
У	-	$\mathrm{HD}175876$		O6.5 III	18:58:10.765	-20:25:25.53	7.204	7.259	6.937

 $^{^{\}mathrm{a}}\mathrm{Not}$ listed as part of the main GOSC catalogue but known runaway within our magnitude limits.

 ${\bf TABLE~3}$ ${\bf SMASH+~SURVEY~SUPPLEMENTARY~TARGET~LIST}$

	rum.		Object	Sp. Type	R.A.	DEC.	Н	Ks	V^{a}
PIO	SAM	HD/BD/CPD	Name		hh:mm:ss.sss	dd:am:as.ss			
_	У	${ m HD}46056{ m A}$		O8 V	06:31:20.862	+04:50:03.85	7.835	7.820	8.245
_	У	HD 46149		O8.5 V	06:31:52.533	+05:01:59.19	7.251	7.251	7.601
_	У	${ m HD}46150$		O5 V	06:31:55.519	+04:56:34.27	6.470	6.436	6.739
_	У	${ m HD}46223$		O4 V	06:32:09.306	+04:49:24.73	6.703	6.676	7.262
_	У	${ m HD}46202$		O9.5 V	06:32:10.471	+04:57:59.79	7.779	7.720	8.182
_	У	HD 46485		07 V	06:33:50.957	+04:31:31.61	7.511	7.446	8.243
_	У	$HD\ 46573$		07 V	06:34:23.568	+02:32:02.94	7.167	7.128	7.933
_	У	HD 46966		O8.5 IV	06:36:25.887	+06:04:59.47	6.970	7.018	6.876
У	У	HD47129	V640 Mon (Plaskett)	O8	06:37:24.042	+06:08:07.38	5.806	5.714	6.061
_	У	HD 47432	V689 Mon	O9.7 Ib	06:38:38.187	+01:36:48.66	5.949	5.865	6.220
У	У	HD 47839	15 Mon AaAb	07 V	06:40:58.656	+09:53:44.71	5.322	5.340	4.648
_	У	HD 48099	HR 2467	O5 V	06:41:59.231	+06:20:43.54	6.509	6.512	6.365
_	У	HD 48279		O8.5 V	06:42:40.548	+01:42:58.23	7.700	7.693	7.910
_	У	${ m HD}51480$	V644 Mon	O/B Ia	06:57:09.383	-10:49:28.07	5.123	4.813	6.908
_	У	HD 52533		O8.5 IV	07:01:27.048	-03:07:03.28	7.920	7.936	7.702
_	У	HD 54879		O9.5 V	07:10:08.149	-11:48:09.86	7.685	7.727	7.650
_	У	HD 58978	FY CMa	O9/B0	07:26:59.487	-23:05:09.71	5.378	5.142	5.601
_	У	HD 60848	BN Gem	O8: V:	07:37:05.731	+16:54:15.29	7.071	6.965	6.850
_	У	HD74920		O7.5 IV	08:45:10.340	-46:02:19.25	7.446	7.473	7.536
_	У	HD 76535		O9.5 III	08:55:00.453	-47:24:57.47	7.518	7.471	8.627
_	У	HD 91969		O9.5 I	10:35:49.319	-58:13:27.39	6.497	6.422	6.520
_	У	$\mathrm{HD}92206\mathrm{AB}$		O6 V	10:37:22.276	-58:37:22.81	7.588	7.479	7.818
_	У	HD 93128		O3.5 V	10:43:54.372	-59:32:57.37	7.856	7.794	8.783
_	У	HD 93190		O9.7: V:	10:44:19.615	-59:16:58.81	7.359	7.038	8.583
_	У	HDE 306097		O9 III	11:11:19.059	-60:55:12.24	7.251	7.139	8.917
_	У	HD 100099		O9.5 III	11:30:24.308	-63:49:02.02	7.700	7.672	8.069
_	У	HD 100213	TU Mus	O8 V	11:31:10.927	-65:44:32.10	8.166	8.175	8.306
_	У	HD 100444		O9 II	11:32:53.339	-63:38:48.45	7.709	7.560	8.426
_	у	HD 101191		O8 V	11:38:12.167	-63:23:26.78	8.316	8.341	8.491
_	у	HD 101223		08 V	11:38:22.768	-63:12:02.80	8.219	8.234	8.692
_	у	HD 101298		O6 V	11:39:03.277	-63:25:47.07	7.752	7.773	8.069
У	У	HD 101413		O8 V	11:39:45.836	-63:28:40.14	8.132	8.098	8.350
_	У	HD 104631	DE Cru	O9.5/B III/IV	12:02:56.354	-62:10:31.04	6.508	6.476	6.757
_	У	HD 110432	BZ Cru	O/B	12:42:50.267	-63:03:31.04	4.339	4.038	5.309
У	_	HD 152234		O9.7 I	16:54:01.840	-41:48:22.98	4.930	4.773	5.45
У	_	HD 168137		O8 V	18:18:56.189	-13:48:31.08	7.683	7.584	8.945

 $^{^{\}rm a}{\rm Values}$ in italic are taken from SIMBAD (http://simbad.u-strasbg.fr).

 $\begin{tabular}{ll} TABLE 4 \\ THE SMASH+ OBSERVATIONAL CAMPAIGN \\ \end{tabular}$

Instrument	Epoch	Nbr. of nights
NACO/SAM	Mar 2011	3
NACO/SAM	Feb 2012	3
NACO/SAM	$\mathrm{Jun}\ 2012$	3
NACO/SAM	$\mathrm{Jan}\ 2013$	2
NACO/SAM	Jul 2013	0.8
VLTI/PIONIER	$\mathrm{Jun}\ 2012$	5
VLTI/PIONIER	Aug 2012	2.5
VLTI/PIONIER	Sep 2012	2.5
VLTI/PIONIER	Nov 2012	2.5
VLTI/PIONIER	$\mathrm{Jan}\ 2013$	6
VLTI/PIONIER	Mar 2013	2

 $\begin{tabular}{ll} TABLE~5\\ SMASH+~COMPANION~DETECTIONS~WITH~PIONIER~AND~NACO/SAM \end{tabular}$

Target	Pair	Instr.	Obser. epoch (b.y.)	θ (°)	$ ho \ ({ m mas})$	ΔH	ΔK s	$\Delta L'$
HD 54662	A-B	PIO	2012.9073	127.09 ± 7.23	2.60 ± 0.24	0.23 ± 0.04		
HD 57061	Aa-Ab	PIO	2013.0575	142.68 ± 0.35	120.62 ± 0.44	0.69 ± 0.33		
	Aa-Ab	PIO	2013.0603	313.08 ± 0.42	115.17 ± 0.53	0.55 ± 0.19		
• • •	Aa-Ab	SAM	2013.0848	307.80 ± 1.76	114.02 ± 2.02	1.07 ± 0.11	0.89 ± 0.10	
HD 75759	A-B	PIO	2012.4437	66.31 ± 70.30	0.63 ± 1.17	1.25 ± 1.75		
• • •	A-B	PIO	2013.0604	35.52 ± 62.53	0.39 ± 0.58	0.20 ± 1.75	• • •	• • •
HD 76341	A-B	$_{\mathrm{SAM}}$	2012.1238	55.09 ± 2.63	168.89 ± 8.46	3.72 ± 0.42	3.57 ± 0.23	
HD 76556	A-B	PIO	2013.0684	85.99 ± 20.76	2.48 ± 0.69	3.07 ± 0.14		
• • •	A-B	PIO	2013.9940	277.02 ± 10.26	4.31 ± 0.62	2.98 ± 0.14	• • •	• • •
$CPD-47^{\circ}2963$	A-B	PIO	2012.4436	294.99 ± 9.96	1.48 ± 0.19	1.42 (fixed)		
	A-B	PIO	2012.9017	211.89 ± 4.07	4.08 ± 0.19	1.42 ± 0.05		
	A-B	PIO	2013.9941	116.76 ± 4.33	2.64 ± 0.13	1.42 (fixed)		
	A-B	PIO	2014.0983	85.88 ± 42.12	1.67 ± 1.15	1.42 (fixed)		
	A-B	PIO	2014.1555	37.46 ± 38.41	1.11 ± 0.69	1.42 (fixed)		
• • •	A-B	PIO	2014.3550	253.89 ± 6.15	2.69 ± 0.19	1.42 (fixed)		• • •
$\mathrm{HD}93129\mathrm{AaAb}$	Aa-Ab	PIO	2012.4409	9.57 ± 2.85	28.36 ± 1.07	1.38 ± 0.08		
• • •	Aa-Ab	$_{\rm SAM}$	2011.1819	9.61 ± 0.02	34.42 ± 0.49	1.61 ± 0.01	1.67 ± 0.09	
• • •	Aa-Ab	$_{\rm SAM}$	2012.1230	8.87 ± 0.02	29.56 ± 0.53	1.54 ± 0.09	1.75 ± 0.47	
• • •	Aa-Ab	SAM	2013.0850	5.91 ± 0.02	26.52 ± 0.52	1.62 ± 0.08	1.71 ± 0.35	• • •
HD 93130	Aa-Ab	PIO	2013.0685	5.47 ± 2.60	24.04 ± 0.79	2.29 ± 0.09		
• • •	Aa-Ab	$_{\rm SAM}$	2011.1848	3.00 ± 9.81	31.07 ± 13.99	2.46 ± 1.22	2.74 ± 1.75	• • •
HD 93160	Ca-Cb	PIO	2013.0686	138.85 ± 0.44	6.43 ± 0.10	1.46 ± 0.08		
• • •	Ca-Cc	PIO	2013.0686	5.04 ± 0.55	31.10 ± 0.38	3.77 ± 0.35		
• • •	Ca-Cc	SAM	2011.1847	6.09 ± 11.76	30.01 ± 14.25	3.62 ± 0.49	2.04 ± 1.07	
HD 93206	A-D	PIO	2012.4409	331.31 ± 1.45	25.76 ± 0.54	0.42 ± 0.18		
• • •	A-D	$_{\rm SAM}$	2012.1241	331.02 ± 9.61	28.05 ± 5.41	1.07 ± 0.13	1.18 ± 0.20	
HD 93222	A-B	PIO	2013.0687	265.82 ± 2.36	10.18 ± 0.29	0.28 ± 0.25		
HD 93250	A-B	PIO	2013.0688	52.65 ± 4.99	1.49 ± 0.09	0.17 ± 0.01		
HD 93403	A-B	SAM	2011.1848	34.50 ± 1.53	210.69 ± 7.02	4.21 ± 0.69	3.42 ± 0.06	
HD 93632	A-B	PIO	2012.4438	239.58 ± 4.25	24.92 ± 1.43	2.60 ± 0.14		
	A-B	SAM	2011.1876	240.59 ± 11.91	29.89 ± 14.44	2.44 ± 1.44	2.77 ± 1.77	
HD 96670	A-B	PIO	2012.4438	289.88 ± 2.19	29.87 ± 0.82	1.27 ± 0.10		
	A-B	SAM	2012.1241	288.08 ± 9.30	32.47 ± 6.69	1.25 ± 0.10	1.57 ± 0.14	
HD 97253	A-B	PIO	2012.4438	140.23 ± 3.26	11.24 ± 0.55	1.95 ± 0.06		
HD 101131	A-B	PIO	2014.1555	304.96 ± 1.64	45.45 ± 1.12	1.20 ± 0.13		
	A-B	SAM	2011.1849	297.95 ± 4.28	61.08 ± 5.64	0.95 ± 0.10	0.93 ± 0.10	
HD 101190	Aa-Ab	PIO	2014.1633	121.53 ± 1.60	25.73 ± 0.60	0.62 ± 0.12		
HD 101545 A	Aa-Ab	PIO	2013.2081	170.45 ± 5.58	2.56 ± 0.17	0.21 ± 0.04		

Table 5—Continued

			1.	ADLE 5 COIL	inaca			
Target	Pair	Instr.	Obser. epoch (b.y.)	θ (°)	ρ (mas)	ΔH	ΔK s	$\Delta L'$
HD 114737	A-B	SAM	2012.4603	233.93 ± 1.65	190.60 ± 5.57	2.85 ± 0.56	2.19 ± 0.11	
HD 114886 A	Aa-Ab	$_{\mathrm{SAM}}$	2012.4603	277.46 ± 1.35	240.28 ± 5.02	2.59 ± 0.79	2.13 ± 0.16	
HD 115455	A-B	$_{\mathrm{SAM}}$	2011.1851	5.30 ± 8.70	48.09 ± 9.16	3.22 ± 0.18	2.69 ± 0.13	
HD 123590	A-B	PIO	2012.4441	272.22 ± 44.55	0.64 ± 0.43	0.25 ± 0.69		
HD 124314 A	Aa-Ab Aa-Ab	PIO PIO	$\begin{array}{c} 2012.4410 \\ 2012.4425 \end{array}$	$\begin{array}{c} 160.65 \pm 81.44 \\ 156.65 \pm 27.94 \end{array}$	$\begin{array}{c} 1.71\pm6.20 \\ 1.32\pm0.50 \end{array}$	2.21 ± 1.75 0.66 ± 0.44		
HD 125206	A-B	$_{\mathrm{SAM}}$	2012.4604	321.97 ± 8.48	39.91 ± 7.04	1.25 ± 0.10	1.03 ± 0.10	• • •
HD 135240	AaAb-Ac	PIO	2012.4465	131.95 ± 10.64	3.78 ± 0.46	1.74 ± 0.05		
HD 148937	Aa-Ab	PIO	2012.4412	280.40 ± 2.53	21.05 ± 0.67	0.00 ± 0.02		
HD 150135	Aa-Ab	PIO	2012.4413	255.26 ± 22.32	0.95 ± 0.24	0.21 ± 0.20		• • •
HD 150136	AaAb-Ac	PIO	2013.2493	206.32 ± 21.80	6.95 ± 1.74	1.51 ± 0.03		• • •
HD 151003	A-B	PIO	2012.4441	259.02 ± 5.56	1.85 ± 0.14	1.12 ± 0.02		• • •
HD 152003	A-B	$_{\mathrm{SAM}}$	2012.4657	90.92 ± 21.55	38.54 ± 23.75	3.50 ± 2.50	4.79 ± 0.27	3.50 ± 2.5
HD 152147	A-B	PIO	2012.6244	63.78 ± 54.76	0.77 ± 1.05	2.81 ± 0.66		
HD 152219	A-B	$_{\mathrm{SAM}}$	2012.4657	344.67 ± 7.07	83.59 ± 9.17		2.84 ± 0.14	2.90 ± 0.1
HD 152233	Fa-Fb	PIO	2012.4412	60.07 ± 27.46	2.81 ± 0.83	1.96 ± 0.06		
HD 152246 	Aa-Ab Aa-Ab Aa-Ab	PIO PIO PIO	2014.1504 2014.2570 2014.3503	232.23 ± 2.91 224.92 ± 2.36 217.52 ± 5.65	3.34 ± 0.16 3.15 ± 0.10 2.83 ± 0.22	0.28 ± 0.02 0.30 ± 0.06 0.26 ± 0.01		
HD 152247	Aa-Ab Aa-Ab	PIO PIO	$\begin{array}{c} 2012.6244 \\ 2014.2570 \end{array}$	229.86 ± 7.35 235.38 ± 5.89	$\begin{array}{c} 1.24 \pm 0.12 \\ 1.26 \pm 0.10 \end{array}$	1.35 ± 0.02 1.39 ± 0.03		
CPD-41°7733	A-B	$_{\mathrm{SAM}}$	2012.4658	348.18 ± 11.43	42.70 ± 21.36		3.32 ± 0.91	3.07 ± 2.0
HD 152314	Aa-Ab	PIO	2012.6245	276.90 ± 4.46	10.01 ± 0.56	1.16 ± 0.25		
HD 152405	A-B	$_{\mathrm{SAM}}$	2012.4658	114.93 ± 11.76	53.86 ± 15.46		4.38 ± 0.18	4.13 ± 0.6
HD 152386 	A-B A-B	PIO SAM	$\begin{array}{c} 2012.4442 \\ 2012.4636 \end{array}$	$\begin{array}{c} 122.17 \pm 1.25 \\ 120.40 \pm 7.55 \end{array}$	55.97 ± 1.14 61.21 ± 8.13	3.27 ± 0.17 3.34 ± 0.61	3.31 ± 0.20	
HD 152623	Aa-Ab A-B	PIO SAM	$\begin{array}{c} 2012.4442 \\ 2011.1880 \end{array}$	$\begin{array}{c} 284.87 \pm 1.04 \\ 307.65 \pm 1.61 \end{array}$	$\begin{array}{c} 28.20\pm0.37 \\ 251.20\pm5.55 \end{array}$	0.83 ± 0.06 0.01 ± 0.15	1.02 ± 0.51	
HD 152723 	Aa-Ab Aa-Ab	PIO SAM	$2012.4443 \\ 2011.1880$	310.55 ± 1.14 307.80 ± 3.09	$\begin{array}{c} 80.75 \pm 1.00 \\ 104.46 \pm 4.02 \end{array}$	1.86 ± 0.11 1.69 ± 0.16	1.51 ± 0.11	
HDE 322417	Aa-Ab	PIO	2014.2571	8.14 ± 81.25	1.08 ± 4.96	4.30 ± 1.75		
HD 155806	A-B A-B	PIO SAM	$\begin{array}{c} 2012.6328 \\ 2012.4635 \end{array}$	$273.36 \pm 1.87 259.31 \pm 10.69$	$\begin{array}{c} 24.87 \pm 0.68 \\ 25.80 \pm 8.88 \end{array}$	0.37 ± 0.05 1.25 ± 0.27	1.61 ± 0.61	

Table 5—Continued

$\begin{array}{c ccccccccccccccccccccccccccccccccccc$	3.46 ± 0.11 3.33 ± 0.30 3.50 ± 2.50
HD 156738 A-B A-B SAM 2012.4465 260.97 ± 0.38 50.38 ± 0.32 1.29 ± 0.09	33 ± 0.30 3.50 ± 2.50 3.50 ± 0.50
A-B SAM 2012.4661 259.73 ± 5.76 50.40 ± 4.69 1.15 ± 0.18 1.30 ± 0.10 1 HD 158186 A-B PIO 2012.4445 201.07 ± 1.00 26.90 ± 0.38 2.13 ± 0.06 A-B SAM 2012.4661 200.97 ± 12.82 34.47 ± 14.74 2.04 ± 1.04 3 HD 159176 Aa1-Aa2 PIO 2012.6354 72.25 ± 16.28 61.31 1.76 ± 2.22 2.39 ± 1.75 Aa1-Aa2 PIO 2012.7229 122.81 ± 15.53 4.39 ± 0.97 1.31 ± 1.75 HD 164492 A Aa-Ab SAM 2012.4658-2013.5803 261.60 ± 3.27 24.54 ± 1.11 3.17 ± 0.15 HD 164794 A-B PIO 2012.7203 87.25 ± 2.91 56.93 ± 2.06 3.47 ± 0.07 2.41 ± 1.42 HD 164794 A-B PIO 2012.7203 87.25 ± 2.91 56.93 ± 2.06 3.47 ± 0.05 <td>33 ± 0.30 5.50 ± 2.50 5.50 ± 0.30</td>	33 ± 0.30 5.50 ± 2.50 5.50 ± 0.30
$\begin{array}{c ccccccccccccccccccccccccccccccccccc$	5.50 ± 2.50
$\begin{array}{c ccccccccccccccccccccccccccccccccccc$	
Aa-Ab SAM 2012.4658-2013.5803 248.37 ± 11.24 33.48 ± 15.20 2.74 ± 0.71 2.41 ± 1.42 HD 164794 A-B PIO 2013.2495 242.22 ± 19.95 4.96 ± 1.05 0.45 ± 0.05 HD 164816 A-B PIO 2012.7203 87.25 ± 2.91 56.93 ± 2.06 3.47 ± 0.24 A-B SAM 2012.4659-2013.5803 81.08 ± 7.23 57.24 ± 5.19 3.30 ± 0.20 3.20 ± 0.13 HD 165246 Aa-Ab SAM 2012.4659-2013.5804 116.22 ± 17.55 30.47 ± 16.07 2.36 ± 1.37 2.77 ± 1.77 HD 167264 Aa-Ab PIO 2012.4473 124.83 ± 68.24 2.04 ± 3.28 3.21 ± 0.16 Aa-Ab PIO 2012.6313 189.10 ± 49.62 2.22 ± 1.77 2.90 ± 0.39 Aa-Ab PIO 2012.7123 198.95 ± 52.86 3.34 ± 3.33 3.19 ± 0.15 HD 167263 Aa-Ab PIO 2012.4474 154.60 ± 0.47 79.30 ± 0.43 0.62 ± 0.17<	
$\begin{array}{c ccccccccccccccccccccccccccccccccccc$	
$\begin{array}{cccccccccccccccccccccccccccccccccccc$	
Aa-Ab SAM 2012.4633 265.27 ± 14.36 46.66 ± 17.88 2.54 ± 0.10 HD 167971 Aa-Ab PIO 2012.7233 336.02 ± 1.78 17.02 ± 0.38 0.09 ± 0.03 HD 168075 A-B SAM 2012.4634 49.39 ± 18.53 44.14 ± 27.02 3.70 ± 1.04 HD 168076 AB A-B PIO 2012.4447 307.07 ± 1.09 116.90 ± 1.26 1.46 ± 0.13	
HD 168075 A-B SAM 2012.4634 49.39 ± 18.53 44.14 ± 27.02 \cdots 3.70 ± 1.04 HD 168076 AB A-B PIO 2012.4447 307.07 ± 1.09 116.90 ± 1.26 1.46 ± 0.13 \cdots	
HD 168076 AB A-B PIO 2012.4447 307.07 ± 1.09 116.90 ± 1.26 1.46 ± 0.13	
A-B PIO 2012.6249 309.74 ± 0.78 101.96 ± 0.81 1.41 ± 0.13 A-B SAM 2012.4634 308.90 ± 3.19 157.01 ± 9.53 1.02 ± 0.13	
HD 168112 A-B PIO 2012.4446 303.27 ± 4.12 3.33 ± 0.17 0.17 ± 0.19	
HD 171589 A-B PIO 2012.7205 323.19 ± 64.31 2.80 ± 3.63 3.00 ± 1.49 A-B PIO 2014.5755 70.68 ± 37.16 1.24 ± 1.81 2.74 ± 0.61	
1.26 ± 1.01 1.24 ± 1.01	
HD 46202 Da-Db SAM 2011.1874 71.01 ± 3.75 85.53 ± 7.16 1.96 ± 0.13 1.88 ± 0.11	
HD 46966 Aa-Ab SAM 2011.1873 259.06 \pm 8.05 50.48 \pm 7.49 1.13 \pm 0.10 1.10 \pm 0.10	
HD 47129 Aa-Ab SAM 2011.1873 11.88 ± 11.16 36.44 ± 18.64 3.98 ± 0.66 3.90 ± 0.74	
HD 47839 Aa-Ab PIO 2014.2562 220.74 \pm 1.43 224.18 \pm 3.90 1.74 \pm 0.11 \cdots Aa-Ab SAM 2011.1844 257.92 \pm 2.89 108.54 \pm 3.52 1.46 \pm 0.13 1.34 \pm 0.10	

Table 5—Continued

Target	Pair	Instr.	Obser. epoch (b.y.)	θ (°)	$ ho \ ({ m mas})$	ΔH	ΔK s	$\Delta L'$
HD 92206 AB	Aa-Ab	SAM	2011.1846	359.52 ± 9.05	32.70 ± 15.16	4.07 ± 0.20	3.77 ± 0.89	
${\rm HDE}306097$	A-B	$_{\mathrm{SAM}}$	2013.0850	115.44 ± 9.19	37.80 ± 6.23	1.03 ± 0.10	1.08 ± 0.10	
HD 101413 	A-B A-B A-C	PIO PIO SAM	$2014.1501 \\ 2014.2565 \\ 2011.1849$	$\begin{array}{c} 119.24 \pm 8.31 \\ 122.41 \pm 17.63 \\ 122.77 \pm 7.99 \end{array}$	3.49 ± 0.41 4.09 ± 0.79 53.62 ± 7.58	$\begin{array}{c} 1.45 \pm 0.12 \\ 1.35 \pm 0.28 \\ 2.59 \pm 0.13 \end{array}$	2.62 ± 0.11	
$\mathrm{HD}152234$	Aa-Ab	PIO	2011.6033	153.20 ± 65.49	0.88 ± 1.17	1.91 ± 0.96		
$\mathrm{HD}168137$	Aa-Ab	PIO	2013.2496	156.08 ± 0.63	6.32 ± 0.23	0.29 ± 0.09		

 $\begin{tabular}{ll} TABLE~6\\ SMASH+~COMPANION~DETECTIONS~IN~THE~NACO~FOV \end{tabular}$

Target	Pair	Obser. epoch (b.y.)	θ (°)	ρ ("')	ΔH	ΔK s	$P_{ m spur}$
HD 57061	Aa-E	2013.0848	265.81 ± 2.21	0.95 ± 0.03	4.47 ± 0.21	4.39 ± 0.14	0.000
$\mathrm{HD}73882$	A-B	2012.1238	254.26 ± 3.02	0.68 ± 0.03	1.19 ± 0.36	1.13 ± 0.35	0.000
$\mathrm{HD}74194$	A-B	2013.0822	178.62 ± 1.71	4.51 ± 0.11	6.63 ± 0.11	6.58 ± 0.16	0.017
$\mathrm{CPD}{-47}^{\circ}2963$	A-C	2013.0824	109.99 ± 1.32	5.22 ± 0.08	6.95 ± 0.19	6.81 ± 0.15	0.066
HD 93129 AaAb 	A-E A-B A-F A-G A-C	2011.1819-2013.0850 2011.1819-2013.0850 2011.1819-2013.0850 2011.1819-2013.0850 2011.1819-2013.0850	189.82 ± 2.18 148.07 ± 1.84 6.90 ± 1.57 337.83 ± 1.22 269.23 ± 1.34	1.85 ± 0.06 2.76 ± 0.07 3.91 ± 0.08 4.76 ± 0.06 4.85 ± 0.08	6.82 ± 0.41 1.54 ± 0.12 5.98 ± 0.16 7.10 ± 0.23 5.00 ± 0.12	6.55 ± 0.05 1.59 ± 0.04 5.61 ± 0.06 6.87 ± 0.06 4.80 ± 0.18	$\begin{array}{c} 0.034 \\ 0.001 \\ 0.083 \\ 0.272 \\ 0.060 \end{array}$
HD 93160	$_{ ext{Ca-Cd}}^{ ext{Ca-Cd}}$	2011.1847 2011.1847	89.13 ± 3.91 295.90 ± 1.44	0.80 ± 0.05 3.71 ± 0.07	4.42 ± 0.28 4.18 ± 0.14	4.96 ± 0.28 3.99 ± 0.14	$0.001 \\ 0.024$
$\rm HD93161A$	A-B	2011.1847	114.89 ± 1.47	2.00 ± 0.04	0.07 ± 0.13	0.07 ± 0.14	0.001
HD 93206 	Aa-Ab A-E A-B	2012.1241 2012.1241 2012.1241	323.95 ± 2.14 302.93 ± 2.23 276.09 ± 1.29	$\begin{array}{c} 1.00 \pm 0.03 \\ 2.58 \pm 0.09 \\ 7.07 \pm 0.10 \end{array}$	3.85 ± 0.12 7.37 ± 0.38 5.87 ± 0.22	3.89 ± 0.11 7.03 ± 0.16 5.70 ± 0.20	$0.000 \\ 0.015 \\ 0.042$
$\mathrm{HD}93205$	A-C	2011.1848	270.43 ± 1.27	3.70 ± 0.05	5.82 ± 0.13	5.34 ± 0.21	0.070
$\mathrm{HD}93222$	A-C	2011.1876	178.42 ± 1.36	3.81 ± 0.06	4.82 ± 0.16	4.12 ± 0.11	0.017
$\mathrm{HDE}303492$	A-B	2012.1241	10.95 ± 2.15	6.51 ± 0.22	7.21 ± 0.22	6.56 ± 0.21	0.317
$\mathrm{HD}97253$	A-C	2012.1241	138.12 ± 1.75	3.44 ± 0.09	6.78 ± 0.16	6.37 ± 0.25	0.071
HD 101205	A-B AB-C	$2013.0851 \\ 2013.0851$	$\begin{array}{c} 115.54 \pm 4.55 \\ 5.50 \pm 1.53 \end{array}$	0.36 ± 0.03 1.65 ± 0.03	0.29 ± 0.64 2.84 ± 0.12	0.42 ± 0.65 2.99 ± 0.12	$0.000 \\ 0.000$
$\mathrm{HD}101545\mathrm{A}$	A-B	2012.1243	218.72 ± 1.38	2.58 ± 0.04	0.53 ± 0.13	0.63 ± 0.12	0.000
HD 113904	B-C B-A	$\begin{array}{c} 2012.4603 \\ 2012.4603 \end{array}$	$\begin{array}{c} 206.63 \pm 1.60 \\ 176.32 \pm 1.75 \end{array}$	3.45 ± 0.08 5.81 ± 0.15	5.45 ± 0.42 - 4.03 ± 0.14	5.27 ± 0.45 -3.94 ± 0.12	$0.038 \\ 0.000$
HD 114737 	A-C A-D A-E A-F	2012.4603 2012.4603 2012.4603 2012.4603	41.83 ± 1.52 258.09 ± 1.44 115.94 ± 1.25 80.98 ± 1.27	3.39 ± 0.07 5.61 ± 0.10 6.92 ± 0.09 7.50 ± 0.10	5.98 ± 0.29 $$ 5.11 ± 0.17 6.60 ± 0.50	$\begin{array}{c} 5.45 \pm 0.14 \\ 6.13 \pm 0.36 \\ 4.37 \pm 0.11 \\ 5.53 \pm 0.15 \end{array}$	0.090 0.289 0.180 0.731
HD 114886 A 	A-B A-C A-D A-E A-F	2012.4603 2012.4603 2012.4603 2012.4603 2012.4603	37.49 ± 1.65 90.27 ± 1.17 9.76 ± 1.34 141.88 ± 1.13 138.39 ± 1.09	$\begin{array}{c} 1.69 \pm 0.04 \\ 3.58 \pm 0.04 \\ 3.63 \pm 0.06 \\ 5.20 \pm 0.05 \\ 5.29 \pm 0.04 \end{array}$	$\begin{array}{c} 2.16 \pm 0.14 \\ 6.09 \pm 0.17 \\ 7.39 \pm 0.35 \\ 5.18 \pm 0.14 \\ 5.28 \pm 0.15 \end{array}$	$\begin{array}{c} 2.13 \pm 0.11 \\ 5.88 \pm 0.11 \\ 6.89 \pm 0.21 \\ 4.95 \pm 0.12 \\ 4.93 \pm 0.15 \end{array}$	0.000 0.055 0.170 0.034 0.039
HD 117856	A-B A-C	$\begin{array}{c} 2012.4603 \\ 2012.4603 \end{array}$	354.34 ± 1.94 89.78 ± 1.26	$\begin{array}{c} 1.63 \pm 0.05 \\ 7.47 \pm 0.10 \end{array}$	4.53 ± 0.14 6.30 ± 0.13	4.49 ± 0.12 5.83 ± 0.19	$0.003 \\ 0.368$
HD 120678 	A-B A-C A-D	2012.4604 2012.4604 2012.4604	$\begin{array}{c} 139.30 \pm 2.51 \\ 282.81 \pm 1.15 \\ 43.81 \pm 1.13 \end{array}$	0.77 ± 0.03 4.50 ± 0.04 6.47 ± 0.06	5.07 ± 0.35 6.54 ± 0.26 6.08 ± 0.28	5.11 ± 0.46 5.88 ± 0.13 5.80 ± 0.13	$0.001 \\ 0.187 \\ 0.259$
$\mathrm{HD}124314\mathrm{A}$	A-C	2011.1824-2012.4604	42.34 ± 1.24	2.46 ± 0.03	7.01 ± 0.23	6.34 ± 0.17	0.029

Table 6—Continued

Target	Pair	Obser. epoch (b.y.)	θ (°)	ρ (")	ΔH	ΔK s	P_{spur}
	A-B	2011.1824-2012.4604	155.71 ± 1.21	2.76 ± 0.03	1.93 ± 0.13	1.94 ± 0.01	0.001
HD 125206	A-C A-D	$\begin{array}{c} 2012.4604 \\ 2012.4604 \end{array}$	$\begin{array}{c} 163.34 \pm 2.89 \\ 345.35 \pm 1.06 \end{array}$	1.17 ± 0.06 6.89 ± 0.04	6.99 ± 0.43 3.65 ± 0.17	7.07 ± 0.48 3.19 ± 0.12	$0.018 \\ 0.036$
${ m HD}135591$	A-B	2011.1825	112.47 ± 1.12	5.53 ± 0.05		5.56 ± 0.17	0.030
${ m HD}148937$	A-B	$2011.1826\hbox{-}2013.5801$	267.98 ± 1.50	3.33 ± 0.06	5.39 ± 0.15	5.62 ± 0.38	0.012
HD 149038	A-B A-C	$\begin{array}{c} 2012.4637 \\ 2012.4637 \end{array}$	$\begin{array}{c} 158.33 \pm 2.05 \\ 153.40 \pm 1.15 \end{array}$	1.53 ± 0.05 6.11 ± 0.06	5.89 ± 0.21 6.80 ± 0.20	6.11 ± 0.16 6.18 ± 0.15	$0.002 \\ 0.060$
${ m HD}\ 149404$	A-B	2012.4631	120.06 ± 1.52	6.82 ± 0.14		7.17 ± 0.15	0.048
${ m HD}149452$	A-B	2012.4630	247.30 ± 1.99	2.65 ± 0.08		4.40 ± 0.14	0.016
${ m HD}150135$	АВ	$2011.1825\hbox{-}2013.5802$	221.26 ± 1.15	4.27 ± 0.04	3.34 ± 0.07	2.55 ± 0.09	0.011
${ m HD}150136$	A-B	$2011.1825\hbox{-}2013.5802$	9.05 ± 1.47	1.69 ± 0.03	3.01 ± 0.14	2.97 ± 0.02	0.001
$\mathrm{HD}151003$	A-C	2012.4657	316.03 ± 1.31	3.98 ± 0.06	6.38 ± 0.27	5.89 ± 0.16	0.064
HD 150958 AB	A-B A-E	$\begin{array}{c} 2012.4637 \\ 2012.4637 \end{array}$	244.80 ± 4.38 322.15 ± 1.46	0.32 ± 0.02 6.64 ± 0.12	0.85 ± 0.71	1.04 ± 0.81 6.80 ± 0.14	$0.000 \\ 0.389$
HD 151018	A-B A-C	$\begin{array}{c} 2012.4636 \\ 2012.4630 \end{array}$	$\begin{array}{c} 117.67 \pm 1.45 \\ 13.01 \pm 1.15 \end{array}$	2.08 ± 0.04 7.28 ± 0.07	4.81 ± 0.17	4.64 ± 0.13 6.19 ± 0.17	$0.026 \\ 0.722$
HD 152219 	A-C A-D A-E A-F A-G	2012.4607 2012.4607 2012.4607 2012.4607 2012.4607	18.01 ± 2.04 332.00 ± 1.75 144.85 ± 1.85 63.38 ± 1.35 174.88 ± 1.42	$\begin{array}{c} 2.23 \pm 0.07 \\ 2.91 \pm 0.07 \\ 5.06 \pm 0.14 \\ 5.35 \pm 0.08 \\ 7.21 \pm 0.13 \end{array}$		$\begin{array}{c} 6.87 \pm 0.24 \\ 6.23 \pm 0.15 \\ 4.15 \pm 0.13 \\ 5.08 \pm 0.11 \\ 6.04 \pm 0.10 \end{array}$	0.090 0.101 0.064 0.175 0.549
${ m HD}152218$	A-B	2012.4607	212.85 ± 1.80	4.25 ± 0.11		3.78 ± 0.12	0.013
$\mathrm{HD}152246$	A-B	2012.4607	307.35 ± 1.38	3.69 ± 0.06		7.28 ± 0.25	0.173
HD 152247 	A-B A-C	$\begin{array}{c} 2012.4607 \\ 2012.4607 \end{array}$	313.42 ± 1.58 22.37 ± 1.38	3.15 ± 0.07 5.11 ± 0.09	• • •	7.24 ± 0.28 6.06 ± 0.15	$0.103 \\ 0.136$
$\mathrm{CPD}{-}41^{\circ}7733$	A-C	2012.4607	142.04 ± 3.93	1.01 ± 0.07		4.83 ± 0.20	0.008
HDE 326331	A-C A-D	2011.1880 2011.1880	$\begin{array}{c} 40.40 \pm 1.85 \\ 324.02 \pm 1.48 \end{array}$	1.13 ± 0.03 3.41 ± 0.06	5.99 ± 0.18 5.70 ± 0.15	5.72 ± 0.29 5.64 ± 0.12	$0.012 \\ 0.095$
HD 152314	A-B A-C	2011.1880-2012.4608 2011.1880-2012.4608	$\begin{array}{c} 187.29 \pm 1.30 \\ 140.54 \pm 1.63 \end{array}$	$3.23 \pm 0.05 3.47 \pm 0.08$	3.82 ± 0.14 7.64 ± 0.41	2.91 ± 0.16 6.78 ± 0.16	$0.016 \\ 0.289$
HD 152408	A-C A-B	$\begin{array}{c} 2012.4608 \\ 2012.4608 \end{array}$	$18.94 \pm 1.71 \\ 262.49 \pm 1.19$	3.84 ± 0.09 5.45 ± 0.06		8.28 ± 0.21 3.81 ± 0.12	$0.107 \\ 0.006$
HD 152386	A-C A-D	$\begin{array}{c} 2012.4636 \\ 2012.4606 \end{array}$	$\begin{array}{c} 222.47 \pm 1.18 \\ 127.00 \pm 1.08 \end{array}$	3.54 ± 0.04 7.37 ± 0.05	6.81 ± 0.37	$\begin{array}{c} 6.21 \pm 0.13 \\ 0.52 \pm 0.12 \end{array}$	$0.084 \\ 0.000$
$\mathrm{HD}152623$	A-C	2011.1880	142.90 ± 1.75	1.47 ± 0.04	3.55 ± 0.18	3.45 ± 0.37	0.001
${\rm HDE}322417$	A-B	2012.4635	242.53 ± 8.15	0.69 ± 0.10	4.48 ± 0.34	4.31 ± 0.41	0.001

Table 6—Continued

Target	Pair	Obser. epoch (b.y.)	θ (°)	ρ ('')	ΔH	ΔK s	$P_{ m spur}$
	A-C	2012.4609	180.49 ± 1.47	2.92 ± 0.06		7.10 ± 0.31	0.121
• • •	A-D	2012.4635	164.31 ± 1.36	4.32 ± 0.07	7.35 ± 0.42	6.67 ± 0.31	0.303
	A-E	2012.4609	249.65 ± 1.37	6.17 ± 0.10		5.34 ± 0.14	0.095
• • •	A-F	2012.4609	283.68 ± 1.23	6.59 ± 0.08	•••	7.00 ± 0.32	0.570
HD 153426	A-B	2012.4635	147.36 ± 2.00	2.00 ± 0.06	6.96 ± 0.37	6.66 ± 0.22	0.041
	A-C	2012.4635	102.53 ± 1.50	3.37 ± 0.07	7.33 ± 0.45	6.88 ± 0.18	0.159
$\mathrm{HD}154368$	A-C	2012.4609	231.95 ± 1.20	6.74 ± 0.08		5.86 ± 0.13	0.025
$\mathrm{HD}154643$	A-B	2012.4609	52.48 ± 3.16	1.94 ± 0.10		7.74 ± 0.32	0.055
$\mathrm{HD}155806$	A-C	2012.4636	132.98 ± 1.62	5.13 ± 0.11	7.99 ± 0.32	7.92 ± 0.19	0.340
$\mathrm{HD}155889$	A-C	2012.4609	270.56 ± 1.12	7.08 ± 0.06		5.60 ± 0.14	0.220
$\mathrm{HD}156154$	A-B	2012.4611	354.71 ± 1.17	6.82 ± 0.07		5.63 ± 0.14	0.187
$\mathrm{HD}156292$	A-B	2012.4608	19.74 ± 1.21	6.35 ± 0.07		3.00 ± 0.12	0.014
$\mathrm{HDE}319703\mathrm{A}$	A-C	2012.4611	298.35 ± 1.11	7.89 ± 0.07		5.53 ± 0.13	0.371
HDE 319718 A	A-B	2012.4611	206.11 ± 6.44	0.38 ± 0.04		0.24 ± 0.68	0.000
	A-C	2012.4611	253.77 ± 1.18	4.17 ± 0.05		4.81 ± 0.14	0.037
	A-D	2012.4611	45.83 ± 1.23	4.41 ± 0.06		6.44 ± 0.19	0.195
	A-E	2012.4611	92.10 ± 1.65	5.27 ± 0.12		7.35 ± 0.32	0.518
	A-F	2012.4611	307.54 ± 1.21	5.33 ± 0.06		7.50 ± 0.35	0.571
	A-G	2012.4611	292.39 ± 1.14	6.95 ± 0.07		6.46 ± 0.14	0.482
HD 158186	A-C	2012.4611	315.88 ± 2.61	1.83 ± 0.08		5.95 ± 0.17	0.057
	A-D	2012.4611	0.97 ± 1.22	5.04 ± 0.06		5.06 ± 0.17	0.231
	A-E	2012.4611	64.71 ± 1.46	6.67 ± 0.12		6.40 ± 0.15	1.000
HD 159176	Aa-D	2012.4611	60.80 ± 4.03	0.73 ± 0.05		2.92 ± 0.28	0.000
	Aa-E	2012.4611	77.81 ± 1.38	3.50 ± 0.06		6.85 ± 0.15	0.076
	Aa-B	2012.4611	98.95 ± 1.42	5.74 ± 0.10		4.36 ± 0.17	0.014
$\mathrm{HD}162978$	A-B	2011.1881-2013.5802	42.54 ± 1.14	4.46 ± 0.04	6.76 ± 0.25	5.65 ± 0.16	0.232
HD 163800	A-B	2012.4631	221.20 ± 1.54	3.89 ± 0.08		7.44 ± 0.25	0.294
	A-C	2012.4631	46.31 ± 1.27	6.18 ± 0.08		6.52 ± 0.18	0.345
	A-D	2012.4631	301.87 ± 1.25	6.88 ± 0.09		5.60 ± 0.13	0.194
	A-E	2012.4631	349.04 ± 1.15	7.86 ± 0.08		6.12 ± 0.22	0.394
HD 163892	A-B	2012.4631	91.82 ± 2.17	2.01 ± 0.07		5.31 ± 0.14	0.021
	A-C	2012.4631	265.06 ± 1.91	2.45 ± 0.07		5.87 ± 0.15	0.055
	A-D	2012.4631	84.14 ± 1.11	6.45 ± 0.05		6.31 ± 0.14	0.577
	A-E	2012.4631	62.94 ± 1.15	6.50 ± 0.06		5.05 ± 0.12	0.173
HD 164492 A	A-H	2012.4659-2013.5803	343.84 ± 1.51	1.49 ± 0.03	3.29 ± 0.15	2.67 ± 0.14	0.001
	A-I	2012.4659-2013.5803	43.01 ± 1.53	3.09 ± 0.06	6.16 ± 0.54	4.23 ± 0.18	0.091
	A-B	2012.4659	19.07 ± 1.15	6.26 ± 0.06		2.43 ± 0.11	0.011
	A-J	2012.4659	164.29 ± 1.12	6.46 ± 0.06		5.55 ± 0.18	0.243
HDE 313846	A-C	2012.4659	21.22 ± 1.15	5.57 ± 0.06		4.54 ± 0.18	0.142
	A-D	2012.4659	185.56 ± 1.13	5.58 ± 0.05		4.02 ± 0.15	0.093
	A-E	2012.4659	182.86 ± 1.07	7.86 ± 0.05		5.01 ± 0.18	0.490

Table 6—Continued

TABLE 0—Commune									
Target	Pair	Obser. epoch (b.y.)	θ (°)	ρ ('')	ΔH	ΔK s	P_{spur}		
HD 165246	A-B	2012.4659-2013.5804	97.29 ± 1.53	1.93 ± 0.04	3.36 ± 0.14	3.29 ± 0.11	0.005		
	A-C	2012.4659	224.89 ± 1.11	6.61 ± 0.06		5.66 ± 0.23	0.525		
	A-D	2012.4659	8.24 ± 1.16	7.94 ± 0.08	• • •	5.98 ± 0.26	0.976		
HD 167264	A-B	2012.4661	75.06 ± 3.72	1.26 ± 0.08		5.09 ± 0.16	0.001		
	A-C	2012.4661	356.12 ± 2.55	2.31 ± 0.09		7.75 ± 0.26	0.051		
	A-D	2012.4661	108.44 ± 1.25	7.05 ± 0.09	• • •	7.02 ± 0.19	0.262		
HD 167263	A-C	2012.4661	27.25 ± 1.43	5.89 ± 0.11		7.55 ± 0.31	0.509		
	A-B	2012.4661	214.87 ± 1.23	6.11 ± 0.08		5.79 ± 0.30	0.122		
	A-D	2012.4661	280.85 ± 1.28	6.51 ± 0.09		7.16 ± 0.25	0.424		
• • •	A-E	2012.4661	242.37 ± 1.35	7.34 ± 0.12	• • •	7.32 ± 0.28	0.628		
HD 167633	A-B	2012.4633	117.49 ± 1.41	5.06 ± 0.09		5.59 ± 0.16	0.156		
	A-C	2012.4633	197.96 ± 1.31	5.50 ± 0.08		3.27 ± 0.12	0.034		
• • •	A-D	2012.4633	259.30 ± 1.15	6.81 ± 0.07	• • •	5.72 ± 0.20	0.342		
HD 167659	A-C	2012.4633	87.96 ± 1.37	5.11 ± 0.08		5.90 ± 0.11	0.260		
	A-D	2012.4633	247.18 ± 1.28	5.78 ± 0.08		6.96 ± 0.15	0.721		
• • •	A-E	2012.4633	57.65 ± 1.13	7.30 ± 0.07	• • •	7.34 ± 0.26	1.000		
$BD-11^{\circ}4586$	A-B	2012.4634	68.08 ± 1.16	7.21 ± 0.07		4.36 ± 0.10	0.065		
HD 167971	A-B	2012.4634	40.46 ± 1.33	4.84 ± 0.07		7.85 ± 0.13	0.247		
HD 168075	A-C	2012.4634	297.20 ± 1.79	2.74 ± 0.07	• • •	5.82 ± 0.33	0.097		
• • •	A-D	2012.4634	138.50 ± 1.68	3.48 ± 0.08	• • •	4.13 ± 0.12	0.039		
• • •	A-E	2012.4634	67.79 ± 1.72	5.81 ± 0.14	• • • •	6.58 ± 0.22	0.749		
HD 168076 AB	A-C	2012.4634	4.93 ± 1.73	3.69 ± 0.09		7.14 ± 0.20	0.264		
	A-D	2012.4634	245.80 ± 1.70	3.73 ± 0.09		5.58 ± 0.14	0.079		
• • •	A-E	2012.4634	176.71 ± 1.78	3.78 ± 0.10		7.58 ± 0.21	0.389		
• • •	A-F	2012.4634	126.42 ± 1.30	5.92 ± 0.09		6.06 ± 0.12	0.285		
• • •	A-G	2012.4634	303.13 ± 1.41	6.58 ± 0.11	• • • •	5.53 ± 0.23	0.229		
$BD-13^{\circ}4927$	A-B	2012.4634	343.67 ± 1.56	5.11 ± 0.11		7.86 ± 0.19	0.788		
• • •	A-C	2012.4634	249.14 ± 1.22	5.12 ± 0.06		7.43 ± 0.26	0.633		
• • •	A-D	2012.4634	205.91 ± 1.35	5.49 ± 0.09		4.63 ± 0.12	0.088		
• • •	A-E	2012.4634	241.47 ± 1.42	6.16 ± 0.11	• • •	6.72 ± 0.25	0.558		
HD 168112	A-C	2012.4634	33.85 ± 2.25	3.00 ± 0.11		7.07 ± 0.19	0.115		
• • •	A-D	2012.4634	266.84 ± 2.02	7.62 ± 0.23	• • •	7.37 ± 0.22	0.888		
HD 46150	A-Q	2011.1843	247.63 ± 2.38	2.10 ± 0.08	7.18 ± 0.20	6.89 ± 0.29	0.013		
	A-B	2011.1843	285.03 ± 1.59	3.53 ± 0.08	4.38 ± 0.15	4.38 ± 0.14	0.004		
HD 46202	D-E	2011.1874	261.70 ± 1.22	3.67 ± 0.04	2.29 ± 0.18	1.91 ± 0.12	0.004		
HD 47129	A-B	2011.1873	250.62 ± 2.19	1.19 ± 0.04	5.00 ± 0.15	4.98 ± 0.13	0.000		
HD 47839	Aa-B	2011.1844	212.43 ± 1.71	2.99 ± 0.07	3.08 ± 0.12	3.03 ± 0.11	0.000		
HD 52533	Aa-Ab	2011.1874	267.78 ± 3.13	0.64 ± 0.03	3.50 ± 0.42	3.20 ± 0.48	0.000		
	A-B	2011.1874	186.61 ± 1.39	2.64 ± 0.04	5.02 ± 0.13	5.16 ± 0.26	0.006		
	A-G	2011.1874	245.66 ± 1.28	2.86 ± 0.04	6.37 ± 0.17	6.26 ± 0.22	0.020		
HD 76535	A-B	2013.0823	319.65 ± 1.64	2.83 ± 0.06	4.40 ± 0.17	4.32 ± 0.15	0.004		

Table 6—Continued

Target	Pair	Obser. epoch (b.y.)	θ (°)	ρ (")	ΔH	ΔK s	$P_{ m spur}$
HD 92206 AB	Aa-Ac A-B	$2011.1846 \\ 2011.185$	133.42 ± 1.24 89.86 ± 1.12	0.85 ± 0.02 5.35 ± 0.02	5.10 ± 0.09	4.91 ± 0.12 0.81 ± 0.07	$0.002 \\ 0.004$
HD 93128	A-C A-B	$\begin{array}{c} 2011.1875 \\ 2011.1875 \end{array}$	$\begin{array}{c} 185.52 \pm 2.01 \\ 239.54 \pm 1.26 \end{array}$	3.70 ± 0.11 6.55 ± 0.09		$\begin{array}{c} 5.37 \pm 0.17 \\ 2.11 \pm 0.14 \end{array}$	$0.175 \\ 0.051$
HD 93190	A-Bb A-Ba	$2013.0850 \\ 2013.0850$	$\begin{array}{c} 208.31 \pm 1.05 \\ 206.01 \pm 1.11 \end{array}$	4.23 ± 0.02 4.23 ± 0.04	5.45 ± 0.14 5.31 ± 0.20	5.72 ± 0.15 5.43 ± 0.11	$0.032 \\ 0.030$
HD 100099	A-B	2012.4628	123.54 ± 4.29	0.87 ± 0.06		4.19 ± 0.38	0.001
HD 100444	A-B	2012.4629	221.09 ± 1.49	3.91 ± 0.08		3.55 ± 0.23	0.005
HD 101413	A-D	2011.1849	80.53 ± 1.68	1.77 ± 0.04	4.57 ± 0.16	4.39 ± 0.27	0.006

Category	Notation	Luminosity classes							
2		V	IV	III	II	I	V-I		
Fraction of multiple systems $(f_{\rm m})$									
Unresolved E/SB	$f_{ m m}^{ m ES}$	$0.57^{+0.10}_{-0.10}$	$0.45^{+0.18}_{-0.18}$	$0.48^{+0.10}_{-0.10}$	$0.33^{+0.11}_{-0.11}$	$0.48^{+0.10}_{-0.10}$	$0.49^{+0.05}_{-0.05}$		
$1<\rho<200~\mathrm{mas}$	$f_{\rm m}^{1-200{\rm mas}}$	$0.76^{+0.10}_{-0.10}$	$0.55^{+0.18}_{-0.18}$	$0.52^{+0.10}_{-0.10}$	$0.33^{+0.11}_{-0.11}$	$0.41^{+0.10}_{-0.10}$	$0.53^{+0.05}_{-0.05}$		
$200<\rho<8000~\mathrm{mas}$	$f_{\rm m}^{0.2-8{\rm as}}$	$0.52^{+0.10}_{-0.10}$	$0.64^{+0.18}_{-0.18}$	$0.62^{+0.10}_{-0.10}$	$0.44^{+0.11}_{-0.11}$	$0.52^{+0.10}_{-0.10}$	$0.57^{+0.05}_{-0.05}$		
Resolved $+E/SB$	$f_{ m m}^{ m RES}$	$1.00^{+0.00}_{-0.05}$	$0.91^{+0.09}_{-0.09}$	$0.90^{+0.05}_{-0.05}$	$0.67^{+0.11}_{-0.11}$	$0.90^{+0.07}_{-0.07}$	$0.91^{+0.03}_{-0.03}$		
$200 < \rho < 8000 \ mas^{\rm a}$	$f_{\mathrm{m}}^{0.2-8\mathrm{as}}$	$0.49^{+0.12}_{-0.11}$	$0.61^{+0.11}_{-0.16}$	$0.61^{+0.11}_{-0.09}$	$0.42^{+0.14}_{-0.20}$	$0.49^{+0.09}_{-0.08}$	$0.55^{+0.05}_{-0.05}$		
$Resolved + E/SB^{a}$	$f_{ m m}^{ m RES}$	$1.00^{+0.00}_{-0.05}$	$0.91^{+0.09}_{-0.09}$	$0.90^{+0.05}_{-0.05}$	$0.64^{+0.14}_{-0.20}$	$0.88^{+0.05}_{-0.06}$	$0.90^{+0.03}_{-0.03}$		
Fraction of companions (f_c)									
Unresolved E/SB	$f_{ m c}^{ m ES}$	$0.57^{+0.14}_{-0.19}$	$0.55^{+0.18}_{-0.18}$	$0.48^{+0.14}_{-0.14}$	$0.44^{+0.22}_{-0.22}$	$0.52^{+0.14}_{-0.14}$	$0.52^{+0.07}_{-0.07}$		
$1<\rho<200~\mathrm{mas}$	$f_{\rm c}^{1-200{ m mas}}$	$0.76^{+0.19}_{-0.19}$	$0.55^{+0.18}_{-0.18}$	$0.57^{+0.14}_{-0.14}$	$0.33^{+0.22}_{-0.22}$	$0.41^{+0.10}_{-0.10}$	$0.54^{+0.07}_{-0.07}$		
$200<\rho<8000~\mathrm{mas}$	$f_{\rm c}^{0.2-8{ m as}}$	$0.95^{+0.24}_{-0.19}$	$1.55^{+0.36}_{-0.36}$	$1.43^{+0.24}_{-0.29}$	$0.78^{+0.33}_{-0.33}$	$1.00^{+0.17}_{-0.17}$	$1.19^{+0.11}_{-0.10}$		
Resolved $+E/SB$	$f_{ m c}^{ m RES}$	$2.29^{+0.33}_{-0.33}$	$2.64_{-0.45}^{+0.45}$	$2.48^{+0.33}_{-0.33}$	$1.56^{+0.44}_{-0.44}$	$1.93^{+0.24}_{-0.28}$	$2.25_{-0.16}^{+0.16}$		
$200 < \rho < 8000 \ mas^{\rm a}$	$f_{\mathrm{c}}^{0.2-8\mathrm{as}}$	$0.84^{+0.21}_{-0.18}$	$1.31^{+0.33}_{-0.31}$	$1.22^{+0.26}_{-0.26}$	$0.52^{+0.26}_{-0.19}$	$0.91^{+0.19}_{-0.19}$	$1.00^{+0.10}_{-0.10}$		
$Resolved + E/SB^{a}$	$f_{ m c}^{ m RES}$	$2.18^{+0.30}_{-0.32}$	$2.40^{+0.42}_{-0.49}$	$2.26^{+0.31}_{-0.31}$	$1.30^{+0.37}_{-0.41}$	$1.85^{+0.26}_{-0.26}$	$2.06^{+0.15}_{-0.15}$		

^aStatistically corrected for spurious detections due to chance alignment. Unresolved E/SB systems and systems with $\rho < 200$ mas are unaffected by this correction.