Spectrum for the electric dipole which nonradially falling into a black hole

Alexander Shatskiy*,¹ I.D. Novikov,^{1,2} and Alexandr Malinovsky¹

¹P.N. Lebedev Physical Institute, Astro Space Center,

84/32 Profsoyuznaya st., Moscow, GSP-7, 117997, Russia

²The Niels Bohr International Academy, The Niels Bohr Institute,

Blegdamsvej 17, DK-2100 Copenhagen, Denmark

(Dated: August 21, 2021)

The electromagnetic bremsstrahlung spectrum of the dipole which falls along a spiral orbit into the Schwarzschild black hole was found. The characteristic features of this electromagnetic spectrum can be used for determination of the black hole mass. This new way (if implemented) provides higher accuracy of the determination of the black hole mass. Also these features in the spectrum can be used for the determination of the some physical processes in the black hole magnetosphere and in the accretion disk. It is also shown that the asymptotic behavior of this spectrum (at high frequencies) is practically independent from the impact parameter of the falling dipole.

I. INTRODUCTION

As it is well known (see eg [1, 2]) black holes no "hair". Therefore, all electromagnetic fields from multipole moments will disappear if the system of charges approaches to the black hole horizon. For the point charge at rest the electric field was considered by Linet [3]. It has been shown, in particular, that the field of a point charge approaches to the field of the charged black hole (with the same charge) when the charge approaches to the horizon. Hence it follows that all fields of all electric and magnetic multipole moments should be radiated when the charge (or a system of charges or currents) approaches to the black hole horizon.

For accelerated motion of monopole (single charge) the energy loss is determined mainly

^{*} shatskiy@asc.rssi.ru

by bremsstrahlung. This radiation is a dipolar, since the radiated field components are inversely proportional to the c^2 (square of the speed of light).

The existence of dipole radiation is not obvious for a massive dipole falls into a black hole (due to the fact that both of the charges of the dipole are moving and accelerating in the same direction, and the signs of the charges are opposite). However, the increasing of the space-time curvature leads to the emission of the dipole type of radiation (see section IV).

Earlier, a similar radiation was investigated in many papers – see for example [4–10]; We do this a slightly different method, which is much more convenient for numerical calculations – see [11, 12].

In the paper [13] it was found the bremsstrahlung radiation for a charge passing (with a constant velocity) through the wormhole.

In this paper we will solve our problem in general case of non-radial dipole which free falling into a Schwarzschild black hole.

II. LAW OF MOTION OF A FREE-FALLING PARTICLE

Schwarzschild metric for a nonrotating and uncharged black hole has the form:

$$ds^{2} = \left(1 - \frac{r_{g}}{r}\right)c^{2}dt^{2} - \left(1 - \frac{r_{g}}{r}\right)^{-1}dr^{2} - r^{2}(d\theta^{2} + \sin^{2}\theta \,d\varphi^{2}). \tag{1}$$

Here: $r_g = 2GM/c^2$ – the radius of the black hole horizon, G – gravitational constant, M – the mass of the black hole.

Let us remind the law of motion for the test particles in the Schwarzschild gravitational field. We suppose that the particle moves in the equatorial plane $(\theta = \pi/2)$. Let us write the geodesic equation for the particle (see. [14, 15], §87):

$$\frac{du_i}{ds} = \frac{1}{2} \frac{\partial g_{kl}}{\partial x^i} u^k u^l. \tag{2}$$

Hence for the metric (1) and i = 0 (corresponding to the time coordinate ct) we have the integral of motion¹: $u_0 := \epsilon = const$ (the specific energy the particles); and for i, which corresponds coordinates φ we have the integral of motion: $u_{\varphi} = L/(mc) := h\epsilon = const$ (here L – angular momentum, m – mass and h – the impact parameter of the particle).

¹ In our work, the Latin indices run a series of spatial coordinates and time coordinates, and Greek indices run a series of spatial coordinates.

We assume that the fall of the particles happens from the initial radius r_0 and the result of this fall is the capture of the particles by a black hole. We also assume that the mass of the particle is much smaller than the mass of the black hole: $m \ll M$. From equations (2) and taking into account the identity $u_i u^i \equiv 1$, we have:

$$\frac{cdt}{ds} \equiv u^0 = \epsilon/(1 - r_g/r),\tag{3}$$

$$\frac{cdt}{ds} \equiv u^0 = \epsilon/(1 - r_g/r),$$

$$\frac{dr}{ds} \equiv u^r = -\sqrt{\epsilon^2 - (1 - r_g/r)(1 + h^2 \epsilon^2/r^2)},$$
(4)

$$\frac{d\varphi}{ds} \equiv u^{\varphi} = -h\epsilon/r^2. \tag{5}$$

Here r(t) – the current radial coordinate of the particle.

To find the highest possible value² of the impact parameter of the particle h_{max} (in which it will be captured by a black hole), we proceed similarly the work [16].

The value of h_{max} is defined as the root of the equation $[u^r]_{(h,r)}^2 = 0$, where this root at the same time should be a point of minimum for function $[u^r]_{(r)}^2$. Thus the point of minimum r_m determined by solution of the equation:

$$(\epsilon^2 - 1)r_m^2 + (2 - 1.5\epsilon^2)r_m r_g - r_g^2 = 0.$$
(6)

From the two roots of this equation we need to choose a smaller (which corresponding to the plus sign and the minimum distance to the black hole). Then the value of h_{max} is determined by the expression:

$$h_{max}^{2} = \frac{(\epsilon^{2}r_{m} - r_{m} + r_{g})r_{m}^{2}}{\epsilon^{2}(r_{m} - r_{g})}.$$
 (7)

At $\epsilon = 1$ (particle is at rest at infinity) we have:

$$h_{max}^{(\epsilon=1)} = 2r_g. (8)$$

In the limit $\epsilon \to \infty$ (for photons), we have:

$$h_{max}^{(\epsilon \to \infty)} = \frac{3\sqrt{3}r_g}{2}. (9)$$

The minimum valid value for ϵ is determined by the inequality: $\epsilon^2 > 8/9$.

² This corresponds to the minimum-possible value of the impact parameter of the particle, in which it still will not be captured by a black hole.

III. RADIATION OF A CHARGE

For the covariant 4-vector potential A_i (for the electromagnetic field), we have two invariants: $inv_1 = A_iu^i$ and $inv_2 = A_iA^i$. In accordance with the gauge invariance of the 4-vector potential we choose the calibration \tilde{A}_i in the comoving (free-falling) reference system so that $\tilde{A}_{\gamma} := 0$. Thus, in the comoving reference frame we have: $\tilde{A}_0 = q/R$, where q – the particle charge, $R = |\vec{r}_{ob} - \vec{r}|$, \vec{r}_{ob} and \vec{r} – the radius-vectors of the observer and of the charge (respectively). Hence, according to the Lorentz transformations, we obtain for the covariant spatial components of the potential in the Schwarzschild reference frame near the particle:

$$A_0 = \frac{q}{R}u_0, \quad A_\gamma = \frac{q}{R}u_\gamma. \tag{10}$$

To get the covariant components of the electric field $F_{0\ gamma} \equiv \partial_0 A_{\gamma} - \partial_{\gamma} A_0$ it is necessary to differentiate the expressions (10) with respect to the time coordinate ct_{ob} (at the observation point) and with respect to the spatial coordinates of the radius vector \vec{r}_{ob} (at the observation point). Because u_0 and u_{φ} are constants (see section II) and $u_{\theta} = 0$, we have:

$$F_{0r} = \frac{q}{R} \partial_0 u_r. \tag{11}$$

In the expression (11) we have discarded a member with the asymptotic $\propto 1/R^2$ and allowed only a member with the required asymptotic behavior: $\propto 1/R$ in the field of the electromagnetic wave⁴ (emw):

$$F_{0\gamma}^{\rm emw} F_{\rm emw}^{0\gamma} \propto \frac{1}{R^2}, \quad F_{\alpha\gamma}^{\rm emw} F_{\rm emw}^{\alpha\gamma} \propto \frac{1}{R^2}.$$
 (12)

The asymptotic behavior $\propto 1/R$ in the electromagnetic field corresponds to the field of the wave propagating along the vector at infinity \vec{R} . In this case, the field asymptotic behavior $\propto 1/R^2$ does not correspond to electromagnetic waves, becouse it does not satisfy the conservation of the energy flux through a sphere with the radius $r >> r_g$. At the same time, at distances which is much larger than the size of the radiating system (ie maximum radial coordinates of the particle), wave approximation works and we can talk

³ In general, the gauge transformation $A_i \to A_i + \partial_i f(x^k)$ can not be made to vanish by all three spatial components A_{γ} , but in the comoving (for incident particle) reference system it is possible to do – see for example [15], §65.

⁴ Therefore, to find the radiated field components we need to differentiate only u_i .

about radiation of photons by the particle. We are interested not only the processes at large distances in the wave zone, but (mostly) the processes near the black hole and near the particle. When you change locations of the charge (or a system of the charges) in Schwarzschild coordinates the corresponding change of electromagnetic field propagates at the speed of light. We are interested in the change in electromagnetic field, which corresponds to the asymptotic behavior of the wave field ($\propto 1/R$) and then we will talk about such a field – as the radiation field of of the electromagnetic wave with wave vector k^i . At the same time, we remember that we are considering processes occurring not only in the wave zone.

To find the Fourier transform of the radiation field we proceed similarly to⁵ our work [11]:

$$F_{0\gamma}^{(w)} = \frac{1}{2} \int_{0}^{\infty} \left[\sin(wt_{ob}) + \cos(wt_{ob}) \right] F_{0\gamma} dt_{ob}.$$
 (13)

Here, the value $w \equiv ck_0$ has the physical meaning of covariance, time component of the wave 4-vector⁶, k_0 – integral of the motion for the photon (analogue u_0 from (2)).

Because the observer with the radial coordinate r_{ob} and 4-velocity U^i (relative to predetermined reference system) registers the frequency of the electromagnetic field $\hat{w} := ck_iU^i$, then in general the frequency of which registers the fixed observer is equal to $\hat{w} = w/\sqrt{1 - r_g/r_{ob}}$. From the point of view of the stationary observer (at radius r_{ob}) the formula (13) can be rewritten as:

$$F_{0\gamma}^{(\hat{w})} = \frac{1}{\sqrt{2}} \int_{0}^{\infty} \cos\left(\hat{w}t_{ob}\sqrt{1 - \frac{r_g}{r_{ob}}} - \frac{\pi}{4}\right) F_{0\gamma} dt_{ob}.$$
 (14)

At $r_{ob} >> r_g$ we have $\hat{w} \approx w$.

In formulas (13) and (14) the point of time t_{ob} is the time of arrival of the wave to the observer. At the same time t_{ob} should be carried differentiation (to obtain the field $F_{0\gamma}$ from

⁵ Here we take into account that up to time $t_{ob} = 0$ the particle at rest (for a stationary observer), therefore the emitted fields are absent. Since any function can be represented as a superposition of symmetric and antisymmetric parts, then we extrapolating the function $F_{t\gamma}$ to the negative half-time even and odd way – in the half-sum we get zero, and each of the parts (even and odd) we use for the Fourier transform.

⁶ The values of the contravariant components of the wave 4-vector k^i (corresponding to the electromagnetic wave which propagating in the plane of the equator) are obtained from expressions (3-5) by the replacement $u^i \to \epsilon k^i$ in the limit $\epsilon \to \infty$.

potential A_{γ}). Therefore, in expression (14) we can use integration by parts⁷:

$$F_{0\gamma}^{(\hat{w})} = -\frac{A_{\gamma}^{(t_{ob}=0)}}{2} + \frac{\hat{w}\sqrt{1 - r_g/r_{ob}}}{\sqrt{2}} \int_{0}^{\infty} \sin\left(\hat{w}t_{ob}\sqrt{1 - \frac{r_g}{r_{ob}}} - \frac{\pi}{4}\right) A_{\gamma}^{(t_{ob})} dt_{ob}. \tag{15}$$

In order to determine the time t_{ob} we consider two consecutives near events in the Schwarzschild reference system:

- 1) the field measurement by observer at the time of arrival of the particle at the point with the radial coordinate r_1 ;
- 2) the field measurement by observer at the time of arrival of the particle at the point with the radial coordinate r_2 . And $r_1 r_2 := dr > 0$.

The corresponding total changing of the time dt_{ob} consists of two components:

1) Period of time⁸ Δt_f , which corresponds to the difference in length of paths δl_1 and δl_2 for distribution (with speed of light) a retarded potential of the radiated field. Moreover, the retarded potential extends from the points with radial coordinates r_1 and r_2 (respectively) to the observer (with the radial coordinate r_{ob}). If you know the impact parameter for the photon h_f , then from expressions (3) and (4) at $\epsilon \to \infty$ (for distribution of retarded potential) we get by clock a stationary observer at infinity $\Delta t_f = \sqrt{g_{00}^{ob}}(u^0/u^r)dr/c$:

$$\Delta t_f = \frac{-\sqrt{1 - r_g/r_{ob}} \, dr}{c(1 - r_g/r)\sqrt{1 - (1 - r_g/r)h_f^2/r^2}}.$$
(16)

2) the time required to move the particle from the point r_1 to the point r_2 (by clock a stationary observer) – see (3) and (5)).

Thus, the sum of these two components gives:

$$dt_{ob} = \frac{-\sqrt{1 - r_g/r_{ob}} dr}{c(1 - r_g/r)\sqrt{1 - (1 - r_g/r)h_f^2/r^2}} + \frac{-\sqrt{1 - r_g/r_{ob}} dr}{c(1 - r_g/r)\sqrt{1 - (1 - r_g/r)(1/\epsilon^2 + h^2/r^2)}}.$$
 (17)

IV. THE RADIATION OF THE DIPOLE

The field of the retarded potentials of the dipole is determined by the standard way: as a superposition of the fields from each of the charges of the dipole. The dipole moment d_0

⁷ In formula (15) it was taken into account that on the horizon for the dipole we have $A_{\gamma}^{r=r_g} = 0$ – see. (23).

 $^{^{8}}$ Hereafter the subscript " $_{f}$ " corresponds to the retarded potential of the field.

is also defined by the standard way:

$$d_0 := q \cdot \delta l = const, \tag{18}$$

here δl – constant length of the rigid dipole which is defined in the framework of general relativity. To determine the δl we assume that in the reference frame which associated with the dipole one of its charges emits a gamma quantum, and the other charge through the proper time $\delta \tau$ this gamma quantum are absorbed. Then the square of the interval ds^2 between these two events gets (in the comoving and Schwarzschild reference systems, respectively):

$$ds^2 = c^2 \delta \tau - \delta l^2 = 0, \quad ds^2 = g_{ij} \delta x^i \delta x^j = 0.$$

$$\tag{19}$$

From here to determine the magnitude δl we use another invariant – see (2):

$$c\delta\tau = \delta x^i u_i = inv \tag{20}$$

We consider three possible variants for the dipole orientation in space: along δr , along $\delta \theta$ and along $\delta \varphi$. For the dipole orientation along the increment δx^{α} (in spatial coordinates) we introduce the notation: $\delta x^{\alpha} := \delta l \cdot f^{\alpha}$. From equations (19) and (20) we obtain for these three possible orientations of the dipole:

$$f^r = \frac{(1 - r_g/r)}{\epsilon - u^r}, \quad f^\theta = \frac{\sqrt{1 - r_g/r}}{\epsilon r}, \quad f^\varphi = \frac{\sqrt{1 - r_g/r}}{\epsilon \left(r + h\sqrt{1 - r_g/r}\right)}.$$
 (21)

Then, in the formula (10), which written for the dipole, it will be a corresponding increment δu_{γ} for 4-velocity under the parallel translation u_{γ} along δx^{α} in a curved space-time:

$$A_{\gamma} = \frac{q}{R} \, \delta u_{\gamma} \equiv \frac{q}{R} \left(\partial_{\alpha} u_{\gamma} - \Gamma_{\gamma \alpha}^{k} u_{k} \right) \delta x^{\alpha} = \frac{d_{0} f^{\alpha}}{R} \left(\partial_{\alpha} u_{\gamma} - \Gamma_{\gamma \alpha}^{k} u_{k} \right) \tag{22}$$

Here $\Gamma_{kl}^i := \frac{1}{2}g^{im}\left(\partial_l g_{mk} + \partial_k g_{ml} - \partial_m g_{kl}\right)$ – Christoffel symbols.

The Fourier transform of the electric dipole field at infinity we obtain by substituting (22) in the formula (15).

The retarded potentials (10) and (22) in the leading order are proportional to 1/c (inversely proportional the speed of light), because in the nonrelativistic limit $(\epsilon \to 1, r_g/r \to 0)$. The spatial components for 4-velocity inversely proportional to the speed of light $(u^{\gamma} \propto v/c)$, and zero (time) component of the particle 4-velocity in the main approximation by c does not depend. Therefore the emitted fields of the charge and the dipole in the main approximation are corresponded to the emission of the dipole type radiation (which inversely proportional to the square of the speed of light).

V. THE CALCULATION OF THE SPECTRAL DENSITY OF THE DIPOLE RADIATION

We pass to dimensionless units: $r_g = 1$ and c = 1. Let us consider the simplest (in terms of computations) dipole orientation⁹: $\delta x^{\alpha} = \delta^{\alpha}_{\theta} \cdot \delta l \cdot f^{\theta}$. In this case, the orientation of the dipole in spherical coordinates stored over time. Let the observer has the coordinates: $r_{ob} >> r_g$, $\theta_{ob} = \pi/2$, $\varphi_{ob} = 0$ (at the equator plane). Then from (22) we obtain:

$$A_{\gamma} = -\delta_{\gamma}^{\theta} \cdot \frac{d_0 f^{\theta} r u^r}{R} = \frac{\delta_{\gamma}^{\theta} d_0}{R} \sqrt{\left(1 - \frac{r_g}{r}\right) - \left(1 - \frac{r_g}{r}\right)^2 \left(\frac{1}{\epsilon^2} + \frac{h^2}{r^2}\right)}.$$
 (23)

Note that the form of the expression (23) ensures the convergence of the integral (15) throughout the range of the radial coordinate r and time t_{ob} (despite the divergence of expressions for dt_{ob} near the horizon of the black hole).

For brevity, we will talk about the photons (instead of the above-mentioned fields of retarded potential of the electromagnetic wave), thus all characteristics of the photon is determined from the black hole (in the wave zone). Accordingly, for a dipole we introduce the quantities subscripts a, and for the field of the retarded potential a, a.

Denoting: $\xi := 1/r$, from (3-5) we obtain for the total deflection angle of the photon:

$$\varphi_f = \int_{\xi_{ob}}^{\xi_d} \frac{h_f \, d\xi}{\sqrt{1 - h_f^2 \xi^2 (1 - \xi)}} + \varphi_d \tag{24}$$

During the movement the particle (dipole) emits photons in opposite directions, but we are interested in only those photons which are reach the observer, ie at position $\varphi_f = \varphi_{ob} := 0$ and $\xi_{ob} = 1/r_{ob}$. In this case, the initial coordinates for photons are: r_d , $\varphi_d(r_d)$ and time $t_d(r_d)$ (for each of the photons – its value r_d). To calculate the trajectory of these photons, we also need to know their impact parameters $h_f(r_d)$. Therefore, to calculate the change of the impact parameter dh_f (between different photons – during the motion of a particle) we obtain from (24) the differential relation:

$$d\varphi_f(h_f, \xi_d) = \frac{\partial \varphi_f}{\partial \xi_d} d\xi_d + \frac{\partial \varphi_f}{\partial h_f} dh_f + d\varphi_d(\xi_d) = 0, \tag{25}$$

 $^{^{9}}$ Here we have designated: δ_{θ}^{α} – Kronecker symbol.

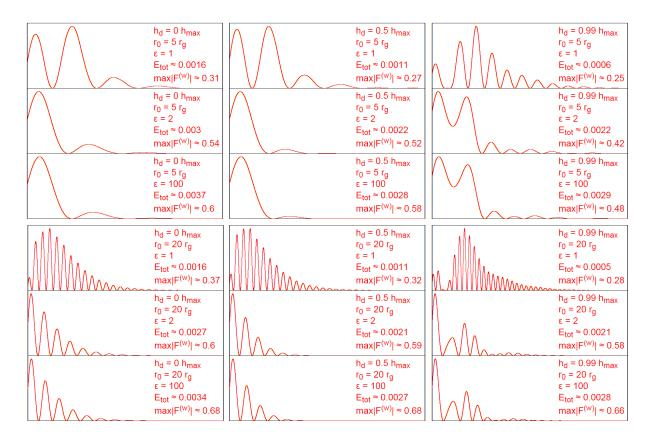


Figure 1: The spectral density of the dipole radiation $\left[F_{0\theta}^{(\hat{w})}\right]^2$. The parameters h_d , r_0 , ϵ , total radiated energy E_{tot} (in units $d_0^2/(r_gR^2)$) and the amplitudes $|F_{0\theta}^{(\hat{w})}|$ (in units d_0/R) for all these cases displayed on the panels. The left-hand sides of panels correspond $\hat{w} = 0$, right-hand sides $-\hat{w} = c/r_g$.

where

$$\frac{\partial \varphi_f}{\partial \xi_d} = \frac{h_f}{\sqrt{1 - h_f^2 \xi_d^2 (1 - \xi_d)}},\tag{26}$$

$$\frac{\partial \varphi_f}{\partial h_f} = \int_{\xi_{ob}}^{\xi_d} \frac{d\xi}{\left[1 - h_f^2 \xi^2 (1 - \xi)\right]^{3/2}},\tag{27}$$

and taking into account (4) and (5) we have:

$$d\varphi_d = \frac{-h_d \, d\xi_d}{\sqrt{1 - (\epsilon^{-2} + h_d^2 \xi_d^2)(1 - \xi_d)}}.$$
 (28)

At $\varphi_d = 0$ we have $h_f = 0$ (the initial moment $t_d = 0$). Thus, from the relation (25) we can calculate h_f .

If we know the value of h_f for the photon, we can find the time of the photon propagation Δt_f from the current position of the particle to the observer – see (16):

$$\Delta t_f = \int_{\xi_{ob}}^{\xi_d} \frac{\sqrt{1 - \xi_{ob}} \, d\xi}{\xi^2 (1 - \xi) \sqrt{1 - h_f^2 \xi^2 (1 - \xi)}}.$$
 (29)

At $\xi_{ob} \to 0$ we have: $\Delta t_f \to \infty$ – since the time of propagation for the photon to an infinitely for the distant observer tends to infinity. Therefore, the value ξ_{ob} must be greater than zero.

VI. CHARACTERISTIC FEATURES OF THE SPECTRUM

We will explain the characteristic features of the spectrum of the falling into a black hole dipole (for low frequencies $w \leq c/r_g$). For this purpose, we according to the most general considerations:

- 1. At the initial moment a distant observer can detect the electric dipole field, as dipole is sufficiently far away from the black hole.
- 2. At the final moment (in the limit $t_{ob} \to \infty$) the dipole disappears below the horizon of the black hole, all electromagnetic fields associated with the dipole must be radiated, so a distant observer can not register a dipole field.

The law of decrease of the field for a distant observer was calculated in the previous section. In general, this law can be approximated by any decaying function. In the simplest case, we can use the step function: $F_{0\gamma} = F_{step} \cdot \Theta(t_1 - t_{ob})$, according to the formula (13) we have:

$$F_{0\gamma}^{(w)} = F_{step} \cdot \frac{1 - \cos(wt_1) + \sin(wt_1)}{2w}.$$
 (30)

If we use for this exponent: $F_{0\gamma} = F_{exp} \cdot \exp(-\alpha t_{ob}) \cdot \Theta(t_{ob} - t_1)$, $\alpha > 0$, we have:

$$F_{0\gamma}^{(w)} = F_{exp} \cdot \exp(-\alpha t_1) \cdot \frac{\alpha \sin(wt_1) + w \cos(wt_1) + \alpha \cos(wt_1) - w \sin(wt_1)}{2(\alpha^2 + w^2)}.$$
 (31)

From the last two formulas it becomes clear why the oscillations in the spectra on Fig. 1 and their asymptotic behavior: $\propto 1/w$.

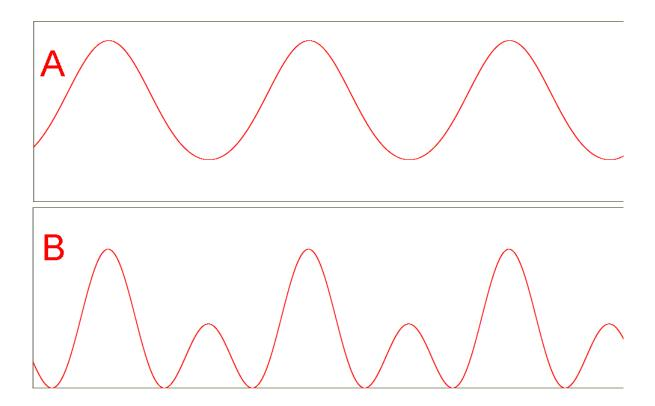


Figure 2: The characteristic shape of the spectrum asymptotics at $w \to \infty$ (this expression is (35), which squared and multiplied by w^2). Panels A and B correspond to the different possible relationships between the coefficients $F_{0\alpha}(0)$ and $\sqrt{2} \sum_{n=0}^{\infty} \frac{F_{0\alpha}^{(n)}(0) t_1^n}{n!}$ in (35).

VII. ASYMPTOTICS OF THE SPECTRUM OF THE RADIATED FIELD AT

 $\omega o \infty$

To calculate the required asymptotics (at $w \to \infty$ – in dimensionless units) we proceed similarly to our work [12]. The integral in (15) splits into two parts: the first part – from zero to the observer's time t_1 and the second – from t_1 to infinity (which corresponds to achievement by the particle the horizon). Moreover, the time t_1 is chosen so that the corresponding radial coordinate of the particle r_1 differs from r_g by a small amount $\delta_1 := r_1 - r_g << r_g$.

The potential A_{γ} in the second part of the integral, according to (23), is equal to $\sim (d_0/R)\sqrt{\delta_1/r_g}$. In addition, according to (17), the element of time dt_{ob} is equal to $\sim r_g dr/\delta_1$. Then in the main approximation by small value δ_1 the second part of the integral in (15) will be small compared to the first part ($\propto \sqrt{\delta_1}$).

Since the main contribution to the integrals (13), (14) and (15) gives the first part (from 0 to t_1), then the second part we can neglect and consider the first integral in (13) in more

detail. We decompose the integrand function $F_{0\alpha}(t_{ob})$, in a Taylor series with respect to dimensionless time t:

$$F_{0\alpha}(t) = \sum_{n=0}^{\infty} \frac{F_{0\alpha}^{(n)}(0) \cdot t^n}{n!}.$$
 (32)

Use the recurrence relation:

$$\int t^{n} \left[\sin(wt) + \cos(wt) \right] dt = \frac{t^{n}}{w} \left[\sin(wt) - \cos(wt) \right] - \frac{n}{w} \int t^{n-1} \left[\sin(wt) - \cos(wt) \right] dt =$$

$$= \frac{t^{n}}{w} \left[\sin(wt) - \cos(wt) \right] - \frac{nt^{n-1}}{w^{2}} \left[\sin(wt) + \cos(wt) \right] + \frac{n(n-1)}{w^{2}} \int t^{n-2} \left[\sin(wt) + \cos(wt) \right] dt = \dots$$

And we use its mathematical limit (the leading order) at $w \to \infty$:

$$\int_{0}^{t_{1}} t^{n} \left[\sin(wt) + \cos(wt) \right] dt \approx \frac{t_{1}^{n} \left[\sin(wt_{1}) - \cos(wt_{1}) + \delta_{0}^{n} \right]}{w}.$$
 (33)

Using this expression in the decomposition (32), for (13) we obtain the asymptotic behavior of the spectrum of the radiated field:

$$\lim_{w \to \infty} F_{0\alpha}^{(w)} \approx \frac{\sin(wt_1) - \cos(wt_1)}{2w} \left(\sum_{n=0}^{\infty} \frac{F_{0\alpha}^{(n)}(0) t_1^n}{n!} \right) + \frac{F_{0\alpha}(0)}{2w}.$$
(34)

This shows that the spectral energy density of the attractor \mathcal{E}_w of the radiated field (which proportional to the square of this expression) is inversely proportional to the square of the frequency: $\mathcal{E}_w \propto 1/w^2$.

The expression (34) can be rewritten as:

$$\lim_{w \to \infty} F_{0\alpha}^{(w)} \approx \frac{F_{0\alpha}(0)}{2w} - \frac{\sqrt{2}}{2w} \left(\sum_{n=0}^{\infty} \frac{F_{0\alpha}^{(n)}(0) t_1^n}{n!} \right) \cos\left(wt_1 + \frac{\pi}{4}\right). \tag{35}$$

At $w \to \infty$ the shape of this spectrum is almost independent on magnitude of the impact parameter h_d – see Fig. 2.

VIII. THE DEPENDENCE OF THE POYNTING VECTOR ON TIME

Poynting vector P is given by 10 :

$$P := \frac{F_{0\theta}^2}{4\pi r^2}, \quad F_{0\theta} = \frac{dA_{\theta}}{dt_{ob}}.$$
 (36)

 $^{^{10}}$ Strictly speaking the value of P is not the Poynting vector, but only one of its components (at infinity).

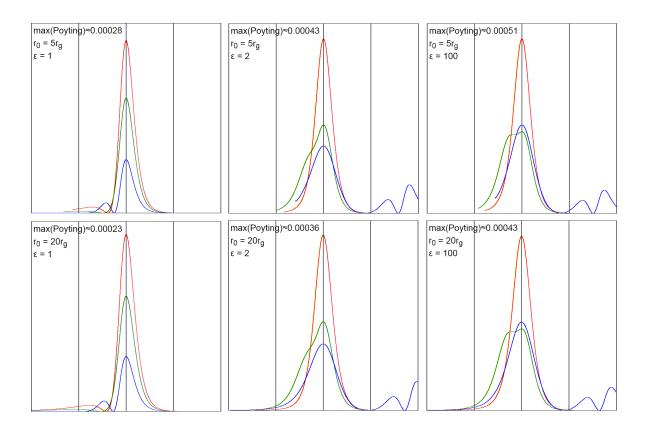


Figure 3: Dependencies of the Poynting vectors $P := F_{0\theta}^2/(4\pi r^2)$ on t_{ob} . The maxima of the curves are placed in the center of the panel, the width of the panels $-60r_g/c$, the distance between the vertical lines is equal to $15r_g/c$, therefore the width of the "bells" at half height $\sim 10r_g/c$. The amplitude maximum (at different h_d) indicated in units $d_0^2/(r^2R^2)$ (at $r_g=1$ and c=1). For each panel, the red curve (with highest amplitude) corresponds to $h_d=0$, the green curve $h_d=0.5h_{max}$, and the blue curve (with more than one "bell") $-h_d=0.99h_{max}$.

According to (17), we replace the differentiation with respect dt_{ob} to the differentiation with respect r and obtain:

$$|F_{0\theta}| = \frac{d_0 \sqrt{(1 - r_g/r) \left[r^3 - (r - r_g)h_f^2\right]} \left[r_g r^3 - 2r_g (r - r_g)(r^2/\epsilon^2 + h_d^2) + 2(r - r_g)^2 h_d^2\right]}{2Rr^5 \sqrt{1 - r_g/r_{ob}} \left[\sqrt{r^3 - (r - r_g)h_f^2} + \sqrt{r^3 - (r - r_g)(r^2/\epsilon^2 + h_d^2)}\right]}.$$
 (37)

As it was shown in [12], and as it is shown in Fig. 3, profile shape dependent on the Pointing vector on time t_{ob} is practically independent from the dipole orbital parameters (the initial radius of falling). And the profile width at half maximum Δt_{ob} directly related with the mass of the black hole: $\Delta t_{ob} \sim 10 r_g/c$. In general case, non-radial dipole falling into Schwarzschild black hole the profile form $P(t_{ob})$ becomes dependence on ϵ and r_0 at $h_d > 0$ (see Fig. 3).

At $h_d \sim 1$ in the function $P(t_{ob})$ appears several local maxima, although the maximum amplitude is reduced and at the same time slightly reduced the total radiated energy – see Fig. 1.

IX. DISCUSSION AND CONCLUSIONS

It is seen from the results of the numerical calculations (see. Fig. 1), the main features of the spectrum are also saved for $h_d > 0$ (asymptotic behavior and an increase in the frequency of the oscillations with increasing r_0). In this case, all the spectral dependence (on the value of h_d) is detectable only at small $w < \sim 1$, and at the asymptotic behavior $(w \to \infty)$ (as shown in Section VII). The behavior of the spectra does not vary.

The dependence of the amplitude and the total radiated energy on the value h_d is weak, therefore almost all of the results and conclusions obtained by us for the case $h_d = 0$, are also applicable to the general case $h_d > 0$. We list here all these results (see [12]):

- 1. In the case of supervisory detection of such spectra (or rather their asymptotics) we have a real possibility a new and independent way to determine the main characteristics of a black hole its mass. In addition, probably also we will be able to determine some properties of the magnetized accreating matter.
- 2. The main problem, would be too weak energy flow (for measuring on the available radio frequencies) for observation of such process (dipole falling into a black hole).
- 3. In addition, the falling of the strongly magnetized compact bodies onto black holes are apparently very rare events, which also represents a serious obstacle for observations.
- 4. It is also likely that the scan of the entire range of the radio waves on the subject the search of such spectra lead to the discovery of new black holes in our galaxy and studying of their properties.

Acknowledgements

Authors are grateful to all workshop participants (in the ASC FIAN and SAI MSU) for many useful discussions on this topic and valuable suggestions and comments.

This work was supported by RFBR, project code:15-02-00554-a.

Also work was partially supported within the program of the fundamental research of

Department of Physics of RAS "Interstellar and intergalactic medium: active and extended objects".

- Black Holes: The Membrane Paradigm (Kip S. Thorne, 1986), Douglas A. MacDonald, Richard H. Price ed.
- [2] V. P. Frolov and I. D. Novikov, Black Hole Physics. Basic Concepts and New Developments (Kluver AP, 1998).
- [3] B. Linet, J. Phys. A 9, 1081 (1976).
- [4] F.J. Zerilli, Phys. Rev. D 2, 2141 (1970).
- [5] M. Davis, R. Ruffini, W.H. Press and R.H. Price, Phys. Rev. Lett. 27, 1466 (1971).
- [6] D.K. Ross, Astron. Soc. Pacific 83, 633 (1971).
- [7] S.A. Teukolsky, Phys. Rev. Lett. **29**, 1114 (1972).
- [8] D.G. Yakovlev, JETP 41, 179 (1975).
- [9] I.G. Dymnikova, Astrophysics and Space Science 51, 229 (1977).
- [10] Karl Martel and Eric Poisson (2008), ArXiv: gr-qc/0107104.
- [11] Shatskiy A.A., Novikov I.D., Lipatova L.N., Journal of Experimental and Theoretical Physics 116, 904 (2013).
- [12] Shatskii A.A., Novikov I.D., Lipatova L.N., Astronomy Reports 58, 39 (2014).
- [13] Nail Khusnutdinov, PHYSICAL REVIEW D 89, 024012 (2014).
- [14] G.C. Graves, D.R. Brill, Phys. Rev. **120**, 1507 (1960).
- [15] L.D. Landau and E.M. Lifshitz, Course of Theoretical Physics, Volume 2: The Classical Theory of Fields (Nauka, Moscow, 1988; Butterworth-Heinemann, Oxford, 1990, 1988).
- [16] Ya.B. Zel'dovich and I.D. Novikov, Relativistic Astrophysics (Nauka, Moscow [in Russian], 1967).