Experiment Proposal

Study of tau-neutrino production at the CERN SPS

S. Aoki¹, A. Ariga², T. Ariga^{2,3,*}, E. Firu⁴, T. Fukuda⁵, Y. Gornushkin⁶, A. M. Guler⁷, M. Haiduc⁴, K. Kodama⁸, M. A. Korkmaz⁷, U. Kose⁹, M. Nakamura⁵, T. Nakano⁵, A. T. Neagu⁴, H. Rokujo⁵, O. Sato⁵, S. Vasina⁶, M. Vladymyrov², M. Yoshimoto¹⁰

¹Kobe University, Kobe, Japan

²AEC/LHEP, University of Bern, Bern, Switzerland

³Kyushu University, Fukuoka, Japan

⁴Institute of Space Science, Bucharest, Romania

⁵Nagoya University, Nagoya, Japan

⁶JINR-Joint Institute for Nuclear Research, Dubna, Russia

⁷METU-Middle East Technical University, Ankara, Turkey

⁸Aichi University of Education, Aichi, Japan

⁹European Organization for Nuclear Research, Switzerland

¹⁰Gifu University, Gifu, Japan

^{*}Contact person. E-mail: ariga@artsci.kyushu-u.ac.jp

Abstract

The DsTau project proposes to study tau-neutrino production in high-energy proton interactions. The outcome of this experiment are prerequisite for measuring the $u_{ au}$ charged-current cross section that has never been well measured. Precisely measuring the cross section would enable testing of lepton universality in ν_{τ} scattering and it also has practical implications for neutrino oscillation experiments and high-energy astrophysical ν_{τ} observations. D_s mesons, the source of tau neutrinos, following highenergy proton interactions will be studied by a novel approach to detect the double-kink topology of the decays $D_s \to \tau \nu_{\tau}$ and $\tau \to \nu_{\tau} X$. Directly measuring $D_s \to \tau$ decays will provide an inclusive measurement of the D_s production rate and decay branching ratio to τ . The momentum reconstruction of D_s will be performed by combining topological variables. This project aims to detect 1,000 $D_s \to \tau$ decays in 2.3×10^8 proton interactions in tungsten target to study the differential production cross section of D_s mesons. To achieve this, state-of-the-art emulsion detectors with a nanometricprecision readout will be used. The data generated by this project will enable the $u_{ au}$ cross section from DONUT to be re-evaluated, and this should significantly reduce the total systematic uncertainty. Furthermore, these results will provide essential data for future ν_{τ} experiments such as the ν_{τ} program in the SHiP project at CERN. In addition, the analysis of 2.3×10^8 proton interactions, combined with the expected high yield of 10⁵ charmed decays as by-products, will enable the extraction of additional physical quantities.

Contents

1	Physics motivations	4
	1.1 Tau-neutrino production	4
	1.2 By-products	7
2	Principle of the experiment	7
3	Detector structure	9
4	Readout and data analysis of the emulsion modules	11
5	Expected performance	12
6	Beam tests and the exposure scheme	16
7	Beam requirements and work schedule	20
8	Cost	21
9	The collaboration	21

1 Physics motivations

1.1 Tau-neutrino production

The DsTau project aims to study tau-neutrino production in high-energy proton interactions. The results of this experiment are prerequisite for measuring the ν_{τ} charged-current (CC) cross section. Precisely measuring this will determine if lepton universality is applicable to ν_{τ} scattering.

Lepton universality is a basic assumption in the Standard Model (SM) of particle physics. A high precision measurement of neutrino interactions would be a powerful tool for testing lepton universality, whose violation would provide evidence for new physics effects. The decay branching ratios of a W boson to a charged lepton and neutrino have been measured at LEP and found to be equal within 2% of the levels for electron, muon and tau [1]. However, lepton universality in ν_{τ} scattering has never been well tested. Recent results of collider experiments (BABAR [2] and LHCb [3, 4]) indicate possible non-universality in leptonic decays of B mesons. For example, $\bar{B} \to D^{(*)} \tau^- \bar{\nu}_{\tau}$ by BABAR [2] and $\bar{B}^0 \to D^{*+} l^- \bar{\nu}_l$ ($l = \mu, \tau$) by LHCb [4] give expressions 3.4 and 2.1 σ away from the predictions of the SM, respectively, and the decay-branching ratios to $\tau \nu_{\tau}$ with respect to $\mu \nu_{\mu}$ are 25%-35% higher than the SM expectations. There are theoretical suggestions of lepton non-universality, particularly for ν_{τ} [5]. Hence, experimental efforts in several directions are required to test for universality.

Neutrino scattering, wherein the neutrino CC interaction cross sections are measured, can be used to study universality in the interactions of leptons. Any evidence for new physics is expected to appear in the τ sector. The ν_{τ} CC cross section has not been properly studied until now. Figure 1 shows the measured energy-independent neutrino cross sections and their errors (an average of ν and $\overline{\nu}$). The SM prediction is identical for all three neutrinos and is indicated as a dashed vertical line. To date, there has only been one measurement for ν_{τ} from the DONUT experiment [8].

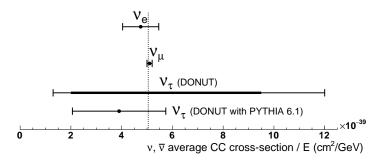


Figure 1: ν , $\overline{\nu}$ averaged energy independent cross-section of three neutrinos ([6] for ν_e , [7] for ν_{μ} , and [8] for ν_{τ}). The vertical dashed line shows the SM prediction.

The only practical way, as used in DONUT, of producing a ν_{τ} beam is by the decay of charmed mesons, namely D_s . High-energy protons are sent to a target, creating D_s

mesons. These then decay in a chain, $D_s \to \tau \nu_{\tau}$, $\tau \to \nu_{\tau} X$, producing ν_{τ} and $\overline{\nu}_{\tau}$ with every $D_s \to \tau$ decay. The main source of error in measuring DONUT's ν_{τ} cross section is a result of systematic uncertainties, whereas 33% of the relative uncertainty is due to the limited number of detected ν_{τ} events (nine in total). The systematic uncertainty is much larger than 50% and comes from the ν_{τ} flux prediction. Indeed, owing to the lack of accurate measurements of the D_s differential production cross section, the DONUT result was not a single value but a ν_{τ} cross section as a function of a parameter n, which is responsible for the differential production cross section of D_s , as $\sigma_{\nu_{\tau}}^{\rm const} = 2.51 n^{1.52} \times 10^{-40}$ cm² GeV⁻¹. Therefore, the central value of the ν_{τ} cross section was not defined (as shown in Figure 1). The cross section can be calculated only if DONUT used a parameter value derived from PYTHIA 6.1 [9] simulations (as shown in Figure 1). Note that this parameter value is significantly different in the recent version of PYTHIA. Since the non-universality effect can be in the range of 20%-40%, reducing the error of the ν_{τ} cross section from its current value (>50%) to 10% would be a valuable result.

In the situation described above, it is vital to measure the differential production cross section of D_s in high-energy proton interactions. It was rarely measured in previous experiments. The differential production cross-section of D_s was conventionally approximated by a phenomenological formula, $d^2\sigma/(dx_Fdp_T^2)\propto (1-|x_F|)^n\exp(-bp_T^2)$, where x_F is the Feynman x ($x_F = 2p_T^{CM}/\sqrt{s}$) and p_T is the transverse momentum. The first (second) term is a longitudinal (transverse) dependence controlled by a parameter n (b). These parameters are to be obtained experimentally. The HERA-B experiment [10], which used a proton-beam energy of 920 GeV, reported 18.5 \pm 7.6 μ b/nucleon using 11.4 \pm 4.0 D_s^+ events. The Fermilab experiments E653 [11] and E743 (LEBC-MPS) [12] measured the D meson production in 800 GeV/c proton interactions; the measured transverse dependence $b(D^0, D^+) = 0.84 + 0.10 - 0.08$ and $b(D) = 0.8 \pm 0.2$ were used in the DONUT analysis because the transverse dependence of charmed hadron production can be assumed to be the same for all charmed particles. The longitudinal dependence n is known to be sensitive to the quark content as well as beam energy. E769 [13], which used a 250 GeV proton beam, reported $n=6.1\pm0.7$ for the inclusive charm meson production (D^{\pm} , D^{0} , D_s^{\pm}) [13]. All the other experiments using high-energy proton beams did not distinguish D_s from all the other charmed particles $(D^{\pm}, D^0, \Lambda_c)$ and only provided average values of $\it n.$ Because the $\it D_s$ produced does not contain valence quarks from the initial proton, the leading particle effect is reduced. Thus, the differential production cross section should be different from other charmed particles, which could contain quarks of incoming protons. A dedicated measurement for D_s is needed. E781 (SELEX) [14] used a 600-GeV Σ^- beam (instead of a proton beam) and studied the difference between D_s^+ and D_s^- . The reported value for D_s^+ , which is not affected by the leading particle effect, is $n=7.4\pm1.0$ using about 130 D_s^+ events (within $x_F>0.15$) in Σ^- interactions (the value for D_s^- , which is affected by the leading particle effect, is $n=4.1\pm0.3$). D_s^+ in SELEX may be similar to the DONUT situation; however, the incident particle is different, the measurement is limited to $x_F > 0.15$, and the uncertainty of n is large owing to the limited data. These

Experiment	Beam type / energy (GeV)	σ(D _s) (μb/nucl)	σ(D±) (μb/nucl)	σ(D ⁰) (μb/nucl)	σ(Λ _c) (μb/nucl)	x_F and p_T dependence: n and b (GeV/c) ⁻²
HERA-B [10]	p / 920	18.5 ± 7.6	20.2 ± 3.7	48.7 ± 8.1	-	$n(D^0, D^+) = 7.5 \pm 3.2$
Fermilab E653 [11]	p / 800	-	38 ± 17	38 ± 13	-	$n(D^0, D^+) = 6.9^{+1.9}_{-1.8}$ $b(D^0, D^+) = 0.84^{+0.10}_{-0.08}$
Fermilab E743 (LEBC-MPS) [12]	p / 800	-	26 ± 8	22 ± 11	-	$n(D) = 8.6 \pm 2.0$ $b(D) = 0.8 \pm 0.2$
Fermilab E781 (SELEX) [14]	Σ- / 600				-	$n(D_s^-) = 4.1 \pm 0.3$ $n(D_s^+) = 7.4 \pm 1.0$
Fermilab E769 [13]	p / 250	1.6 ± 0.8	3 ± 1	6 ± 2	-	$n(D^{\pm}, D^{0}, D_{s}^{\pm}) = 6.1 \pm 0.7$ $b(D^{\pm}, D^{0}, D_{s}^{\pm}) = 1.08 \pm 0.09$
Fermilab E769 [13]	π± / 250	2.1 ± 0.4		9 ± 1	-	$n(D^{\pm}, D^{0}, D_{s}^{\pm}) = 4.03 \pm 0.18$ $b(D^{\pm}, D^{0}, D_{s}^{\pm}) = 1.08 \pm 0.05$

Table 1: Charm differential production cross section results obtained by the fixed-target experiments.

results are summarised in Table 1. Results from the LHC experiments at \sqrt{s} = 7, 8 or 13 TeV are not included here since the energies differ too much (400 GeV fixed target is at \sqrt{s} = 27 GeV). In summary, no experimental result effectively constraining the D_s differential cross section at the desired level or consequently the ν_{τ} production exists.

Here we propose a new approach to study ν_{τ} production by measuring the $D_s \to \tau$ decays following high-energy proton interactions. This direct measurement of $D_s \to \tau$ decays will provide an inclusive measurement of the D_s production and decay branching ratio to τ ($Br(D_s \to \tau) = (5.48 \pm 0.23)\%$ [15]). This project aims to detect 1,000 $D_s \to \tau$ decays in 2.3×10^8 proton interactions in tungsten target to study the differential production cross section of D_s mesons. State-of-the-art emulsion detectors with a nanometric-precision readout will be used to achieve this goal. This provides a unique opportunity to detect the peculiar double-kink topology of $D_s \to \tau \to X$ decays. The necessary detector technology, particularly the high-speed and high-precision readout of emulsions, has improved recently and become readily available. With this project, the uncertainty of the ν_{τ} flux prediction will be reduced to under 10%. Then, the systematic uncertainty of the ν_{τ} cross-section measurement will be sufficiently low to test lepton universality in neutrino scattering.

Once ν_{τ} production is established, the next stage will be to increase the data from ν_{τ} detected events. We believe that both emulsion and liquid-argon detectors could successfully perform the measurements. This could be done within the framework of the SHiP project [16] at CERN because its beamline (beam-dump type) is well suited to this task. The outcome of our project will provide essential input into future ν_{τ} experiments where high ν_{τ} statistics are expected.

The measurement of the ν_{τ} cross section is not only of interest for the fundamental study of lepton universality, it has also a practical impact on neutrino oscillation experiments. Mass hierarchy measurements by means of atmospheric neutrinos (for example, by Super-K and Hyper-K) rely on ν_e measurements that are contaminated by ν_{τ} due to $\tau \to e$ decays. The systematic uncertainty from the ν_{τ} cross section will be the limiting factor in their

analysis [17]. Accelerator-based experiments (DUNE [18], Hyper-K [19]) also suffer from ν_{τ} background to ν_{e} . Unlike other error sources, the uncertainty of the ν_{τ} cross section cannot be constrained by near detector measurements, and this is relevant for CP-violation and mass hierarchy analyses. Along with the low-energy neutrino study ($E_{\nu} \simeq 1$ GeV), DUNE plans to extend its physics program to high-energy neutrino beams and study the ν_{τ} appearance channel ($E_{\nu} > 10$ GeV). In this scenario, a better understanding of the ν_{τ} cross section will be necessary. Results from this project will also benefit high-energy astrophysical ν_{τ} observations (for example, IceCube [20]).

1.2 By-products

With this project, we will analyse 2.3×10^8 proton interactions with an automated procedure. This, combined with the expected high yield of 10^5 charmed decay products, will allow us to extract many more physical quantities. For example, we will measure the interaction lengths of charmed hadrons; this has never been accomplished and the results could be compared with the theoretical prediction. Another example is the detection of super-nuclei, which is an atomic nuclei involving charm quarks. Three candidate events of super-nuclei have been reported in the past using a similar method [21]. However, no conclusive observation has been established. With 2 orders of magnitude more statistics, we will be in the position to make an important discovery. We would also measure Λ_c production rates and topological branching ratios, improving current knowledge. In addition, the detector technology being developed for this project would be useful for future open charm measurements in heavy ion collisions.

2 Principle of the experiment

The dominant source of ν_{τ} is a sequential decay of D_s mesons, $D_s^+ \to \tau^+ \nu_{\tau} \to X \nu_{\tau} \overline{\nu}_{\tau}$ and $D_s^- \to \tau^- \overline{\nu}_{\tau} \to X \overline{\nu}_{\tau} \nu_{\tau}$. These are created in high-energy proton interactions. The topology of such an event is shown in Figure 2 (left). D_s decays to τ with a mean flight length of 3.3 mm and τ decays with a mean flight length of 2.0 mm. In addition, because charm quarks are created as a pair, another decay of charged/neutral charmed particles will be observed with a flight length of a few millimetres. This double-kink plus decay topology at this scale is a very peculiar signature for this process, and the background for such a topology is marginal. Measuring this signature has an advantage over comparing the D_s production cross section and the decay-branching ratio of $D_s \to \tau$ separately. Our measurement gives an inclusive measurement of both of them; therefore some of the systematic errors are cancelled out. We therefore consider this measurement a direct measurement of ν_{τ} .

This measurement has a technical challenge. First, all the decays take place at a scale of millimetres. Second, the kink angle of $D_s \to \tau$ is anticipated to be very small, as shown in Figure 2 (right). The mean kink angle of D_s is only 7 mrad. Detecting the small kink in a small volume is challenging. To detect this signal, we use an emulsion particle detector

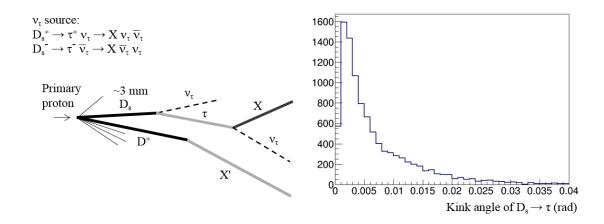


Figure 2: Topology of $D_s \to \tau \to X$ events (left) and simulated kink angle distribution of $D_s \to \tau$ (right).

that provides the best spacial resolution among all particle detectors. Emulsion detectors and the automated readout systems have been successfully employed by several neutrino experiments such as CHORUS [22], DONUT [23] [8] and OPERA [24].




Figure 3: Cross-sectional view of an emulsion film [25] (left), electron microscope picture of silver halide crystals (middle) and a minimum ionising track from a 10 GeV/c π beam (right).

Figure 3 (left) shows the cross-sectional view of a standard emulsion film [25] used in the OPERA experiment. The film comprises two emulsion layers (44 μ m thick) that were poured onto both sides of a 200 μ m thick plastic base; the film has a surface of approximately 12.5 cm \times 10 cm. The emulsion comprises a number of silver bromide crystals, which are semiconductors (with a band gap of 2.5 eV) dispersed in gelatine. The diameter of these crystals is 0.2 μ m, as shown in Figure 3 (middle). Once a charged particle passes through, the ionisation is recorded quasi-permanently, and then amplified and fixed by the chemical process. A minimum ionising track is shown in Figure 3 (right). An emulsion detector with 200-nm crystals has a position resolution of 50 nm [26]. An emulsion film structure with a 50- μ m-thick sensitive layer on each side of a transparent 200- μ m-thick plastic base has

an intrinsic angular resolution of 0.35 mrad 1 . This will allow us to set a kink detection threshold of 2 mrad at the 4 σ confidence level.

3 Detector structure

To detect 1,000 $D_s \to \tau \to X$ events, 2.3×10^8 proton interactions need to be analysed; this is achieved by considering the detection efficiency to be 20% (see section 5), the branching fraction of $D_s \to \tau$ (5.48 \pm 0.23)% [15] and the D_s production cross section in the tungsten target approximately 4 \times 10⁻⁴ per proton interaction ².

The structure of the detector unit is shown in Figure 4. A 500-µm-thick tungsten target is followed by 10 emulsion films interleaved with 200-µm-thick plastic sheets which act as a decay volume for short-lived particles as well as high-precision particle trackers. This unit structure is repeated 10 times to construct a module. A so-called Emulsion Cloud Chamber (ECC), which has repeated structure of emulsion films interleaved with 1-mm-thick lead plates, follows for momentum measurement of the daughter particles. Momenta of the reconstructed tracks will be determined by Multiple Coulomb Scattering (MCS) in the ECC [31]. Three additional emulsion films will be placed upstream to tag the incoming protons. A single module is 12.5 cm wide, 10 cm high and 8.6 cm thick (for a total of 129 emulsion films). With this module, 4.6×10^9 protons on target are needed to accumulate 2.3×10^8 proton interactions in the tungsten plates.

The emulsion detector and its readout system can operate at a track density up to about 10^6 particles/cm², which limits the proton density at the upstream surface of the module to less than $10^5/\text{cm}^2$. Therefore, it is envisaged that 368 modules will collect 2.3×10^8 interactions. The total module surface is 4.6 m², which corresponds to an emulsion film area of 593 m². The emulsion detector production facilities have been established at Nagoya University and the University of Bern. Both facilities can produce emulsion films with a rate of 10 m^2 per week. The 70 m water-equivalent underground laboratory in Bern is shown in Figure 5 (left); it would be used for the production and storage of the emulsion films, together with the facility in Nagoya. The production of 593 m² emulsion film would take about eight months. We are pursuing industrial mass production by companies, which would condiderably shorten the production time.

 $^{^1} The$ hits near the plastic base are free from the distortion effect of the emulsion layer. Using two hits on the top and the bottom of the base gives a high resolution angle measurement, $\sigma_{\theta}^{proj} = \sqrt{2} \cdot 50 nm/200 \mu m = 0.35$ mrad.

 $^{^2\}sigma(D_s)$ is not directly measured for the 400-GeV proton beam. We get the ratio $\sigma(D_s)/\sigma(D^0)=0.21$ for 230-350 GeV pion or proton beams [27, 28, 29] and assume that it does not depend on the beam energy. $\sigma(D^0)$ is measured to be 18.3 μ b/nucl for a 400-GeV proton beam [30]. Thus, the D_s production rate per proton interaction is estimated to be $(184^{0.99} \times 3.78 \ \mu$ b)/ $(184^{0.71} \times 40 \ mb) = 4 \times 10^{-4}$.

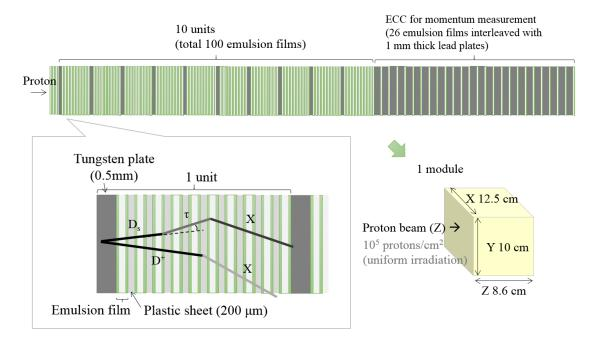


Figure 4: Schematic of the module structure. A tungsten plate, the proton interaction target, is followed by 10 emulsion films and 9 plastic sheets as a tracker and decay volume. The sensitive layers of emulsion detectors are indicated in green. This structure is repeated 10 times; then, a so-called Emulsion Cloud Chamber (ECC) structure follows for momentum measurement of the daughter particles.




Figure 5: The emulsion detector production facility at 70 m water-equivalent underground (left) and the fast emulsion readout system, Hyper Track Selector [33] (right).

4 Readout and data analysis of the emulsion modules

Owing to the requirements of detecting small kinks in $D_s \to \tau$ decays, the analysis will be performed in stages: (1) full area scanning by a fast system with relatively poor angular resolution, (2) detection of $\tau \to X$ decays (τ decay trigger, $\theta_{\tau \to X}^{\rm kink} \simeq 100$ mrad) and (3) precision measurement around the τ decay to find $D_s \to \tau$ decays ($\theta_{D_s \to \tau}^{\rm kink} \simeq 7$ mrad) by a high-precision scanning system.

Fast scanning will be performed by the Hyper Track Selector (HTS) system [32, 33] of the Nagoya University group. The system is shown in Figure 5 (right). It has a scanning speed of $0.5 \text{ m}^2/\text{h/layer}$. The total emulsion area of 1186 m^2 (593 m² films \times two sensitive layers) can be scanned in six months.

After the τ decay trigger, the events will be analysed in Bern [34] (and possibly other sites with a high precision system) with a piezo-based high-precision Z axis, allowing measurement of hits in emulsion with a nanometric resolution. As shown in Figure 6, the position measurement reproducibility for a single hit (grain) is below 10 nm, which is better than the 50-nm intrinsic resolution of the emulsion detector. The angular measurement reproducibility is found to be 0.15 mrad (RMS), including measurements' effects (such as skewing, hysteresis, encoding resolution of X and Y axes and optical aberration). This readout resolution would be sufficient to detect $D_s \to \tau$ kinks with high reliability.

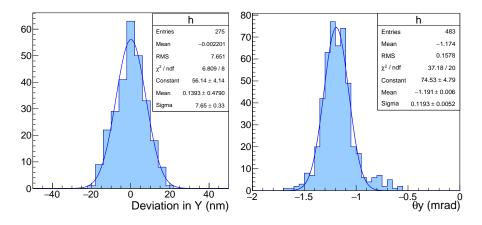


Figure 6: Readout resolutions by the high-precision system in Bern. The same hit (left) or track (right) was measured multiple times and reproducibilities were evaluated.

Issues related to the planarity of emulsion films (angular alignment between films) and the distortion of emulsion layer could be additional sources of error. However, there are high-energy proton tracks with high density (100 tracks in every microscope view of 300 μ m \times 400 μ m) and each of them would give 0.35 mrad angular correction. The planarity and distortion would effectively be cancelled by performing a relative angular measurement between the proton tracks.

5 Expected performance

The τ lepton decays to a single charged particle (1-prong) with a branching ratio of 85% and 3-prong with a branching ratio of 15% [15]. The following estimation was performed for the case of $\tau \to 1$ -prong.

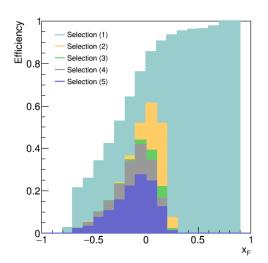
The detection efficiency is estimated to be 20% using a PYTHIA 8.1 [35] simulation, which required the following preliminary criteria to be fulfilled: (1) the parent has to pass through at least one emulsion film (two sensitive layers), (2) the first kink daughter has to pass through at least two sensitive layers and the kink angle is ≥ 2 mrad, (3) the flight length of the parent and the first kink daughter has to be < 5 mm, (4) the second kink angle is ≥ 15 mrad and (5) the partner of the charm pair is detected with 0.1 mm \leq flight length < 5 mm (they can be charged decays with a kink angle > 15 mrad or neutral decays).

Table 2 shows the breakdown of the efficiency estimation. Figure 7 shows the estimated detection efficiency as a function of the Feynman x ($x_F = 2p_Z^{CM}/\sqrt{s}$) (left) and the x_F distributions after the selection (right). Figure 8 shows the x_F - p_T distribution before the selection (left) and the detection efficiency in the x_F - p_T plane (right). Further improvements of the detection efficiency will be studied. Because the angular resolution is affected by the length that the particles pass through, better resolutions can be achieved when the particles pass through more than two sensitive layers. The efficiency could be improved by applying different thresholds for the first kink angle, depending on the flight length of the parent and daughter.

Selection	Total efficiency (%)
(1) Flight length of $D_s \ge 2$ emulsion layers	77
(2) Flight length of $\tau \geq 2$ emulsion layers and $\Delta \theta_{D_s \to \tau} \geq 2$ mrad	43
(3) Flight length of $D_s < 5$ mm and flight length of $ au < 5$ mm	31
(4) $\Delta \theta_{\tau \to X} \geq 15$ mrad	28
(5) Pair charm: $0.1 \text{ mm} \leq \text{flight length} < 5 \text{ mm}$	20
(charged decays with $\Delta heta \geq 15$ mrad or neutral decays)	

Table 2: Breakdown of the efficiency estimation.

The main background source comprises hadronic secondary interactions. These can be reduced by requesting the absence of nuclear fragments (either in the backward or forward hemisphere). We performed a preliminary estimate as follows: the mean free path in an emulsion for interactions without any detectable nuclear fragments is 11 m for a 5-GeV pion beam [36] (this value has yet to be measured for plastics). Using this value as an estimate for both emulsions and plastic sheets, the probability of having a double kink during a flight length < 5 mm is $(4.5 \times 10^{-4})^2$ per particle. The particle multiplicity is expected to be approximately 10; therefore, the probability of having a double kink that mimics a $D_s \to \tau$ event as well as a kink that mimics a partner charm event is $10 \times (4.5 \times 10^{-4})^2 \times 10 \times (4.5 \times 10^{-4}) = 9 \times 10^{-9}$. This is acceptable because it is smaller than the signal probability of 5×10^{-6} per proton interaction. A more careful simulation based



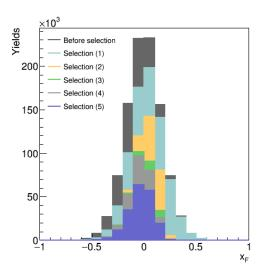


Figure 7: The estimated detection efficiency as a function of x_F (left) and the x_F distributions after the selection (right). Selection (1)-(5) are described in the text.

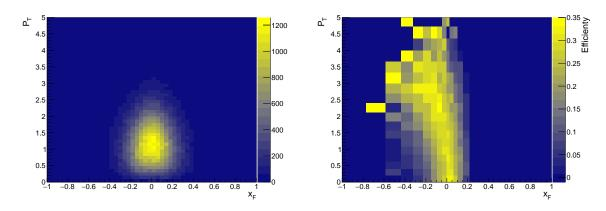


Figure 8: The x_{F} - p_{T} distribution before the selection (left) and the estimated detection efficiency in the x_{F} - p_{T} plane (right).

on FLUKA [37] is being performed to precisely estimate the overall background and study any possible improvements through multivariate techniques. The estimation of hadronic background can be validated through real data obtained by analysing a region outside of the decay volume where no signal event is expected.

To study the differential production cross section of D_s , the momentum of D_s (P_{D_s}) must be known. Because the D_s decays quickly and the invisible ν_{τ} escapes measurement, the direct measurement of P_{D_s} is not possible. However, the peculiar event topology gives us indications of P_{D_s} . For example, $D_s \to \tau \nu_{\tau}$ is a two-body decay having a well-defined decay momentum. Therefore, the kink angle of $D_s \to \tau$ is a good approximation of P_{D_s} . Because the $D_s \to \tau \to X$ decay topology has two kink angles $(\theta_{D_s \to \tau}, \theta_{\tau \to X})$ and two flight lengths $(FL_{D_s \to \tau}, FL_{\tau \to X})$, a combination of these variables effectively provides an estimate of P_{D_s} . A machine-learning algorithm was trained with a simulated sample $(\tau \to 1 \text{ prong})$ using the four variables to obtain P_{D_s} . The result is shown in Figure 9. The momentum resolution was estimated to be 18%.

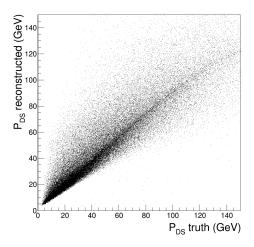


Figure 9: Reconstructed D_s momenta versus true momenta. The momenta are reconstructed by a machine-learning algorithm using the topological variables $\theta_{D_s \to \tau}$, $\theta_{\tau \to X}$, $FL_{D_s \to \tau}$, $FL_{\tau \to X}$. A gaussian fit of $\Delta P/P$ provides a σ of 18%.

The result of this project will improve the ν_{τ} flux prediction. As described in Section 1, it is conventional to estimate the differential production cross section of D_s by a phenomenological formula, $\mathrm{d}^2\sigma/(\mathrm{d}x_F\mathrm{d}p_T^2)\propto (1-|x_F|)^n\exp(-\mathrm{b}p_T^2)$, using parameters n and b. The DONUT result was a cross section as a function of the parameter n; the energy-independent part of the total CC cross section $\sigma_{\nu\tau}^{const}=2.51~n^{1.52}~(1\pm0.33~(\mathrm{stat.})\pm0.33~(\mathrm{syst.}))\times10^{-40}~\mathrm{cm}^2\mathrm{GeV}^{-1}$. This parameter-dependent cross-section result is shown in Figure 10. To reduce the systematic uncertainty of the ν_{τ} CC cross section lower than 10%, the parameter n of the D_s production has to be determined at a precision of ~0.4 .

Figure 11 shows a Monte Carlo distribution of reconstructed x_F for 1,000 events, corrected by the detection efficiency. The fit of the yields to $(1 - |x_F|)^n$ gives a value for the parameter n. Repeating this experiment a hundred times, the distribution of the parameter

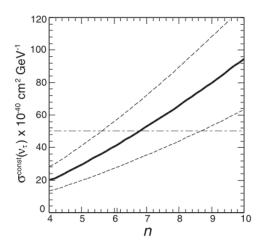


Figure 10: The energy-independent ν_{τ} cross section as a function of the parameter n, measured in DONUT [8], is represented by the thick solid curve. The 1- σ statistical error is shown by the dashed curves and the average of the standard model neutrino and antineutrino cross sections is shown by the dot-dashed horizontal line.

n is shown in Figure 12 (left). Figure 12 (right) shows the expected precision for the measurement of parameter n as a function of the number of detected events. Precision of 0.4 could be achieved by detecting 1,000 events.

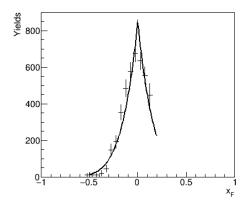
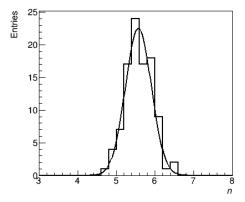


Figure 11: Monte Carlo distribution of reconstructed x_F for 1,000 events, corrected by the detection efficiency.

With the revised value of n, the ν_{τ} CC cross section measured by DONUT is reevaluated. To achieve the DONUT result, we extrapolate data from 400 to 800 GeV. Figure 13 shows x_F distributions for D_s^{\pm} production in 800 and 400 GeV proton-nucleon interactions predicted by PYTHIA 8.1 simulation. The fit of the yield to $(1-|x_F|)^n$ gives n=6.9 for 800 GeV and n=5.8 for 400 GeV. The uncertainty on scaling up from 400 to 800 GeV is less than the statistical uncertainty of the DONUT result. With future ν_{τ} detection experiments using a 400-GeV proton beam, the total uncertainty of the ν_{τ} CC



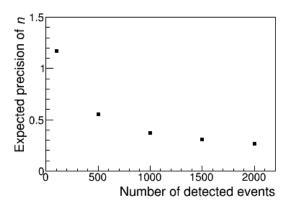
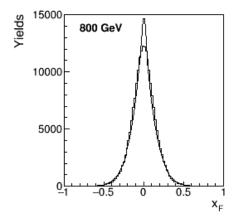


Figure 12: Distribution of the parameter n derived from the x_F distributions of 1,000 events repeated for a hundred experiments (left). Expected precision for the measurement of parameter n as a function of the number of detected events (right).

cross-section measurement will be reduced.



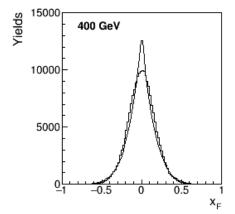


Figure 13: x_F distributions for D_s^{\pm} production in 800 (left) and 400 GeV (right) protonnucleon interactions. The fit of the yield to $(1-|x_F|)^n$ gives n=6.9 for 800 GeV and n=5.8 for 400 GeV.

6 Beam tests and the exposure scheme

Beam test experiments were performed in November 2016 at the H4 beamline and in May 2017 at the H2 beamline. The objective was to understand the exposure scheme, show the angular resolution and demonstrate decay topology detection.

The emulsion films were produced at the production facility in Bern. The tungsten plates were obtained from the GoodFellow company. The thickness of the plates was measured to

be 507 \pm 2 μm with a dispersion of 16 μm among 67 plates. The assembly of the modules took place in the darkroom at CERN.

The beam profile was monitored by the silicon pixel sensor telescope built in Bern comprising two planes of ATLAS IBL modules with FE-I4A front-end readout chips [38, 39]. The sensor dimension is 2.04 cm \times 1.87 cm. It contains 80 \times 336 pixels, each having a size of 250 μ m \times 50 μ m. To realize a uniform irradiation on the detector module surface, the modules were mounted on a motorised X-Y stage (target mover, constructed in Bern) moving synchronously with the SPS spills. The experimental set-up at the beamline is shown in Figure 14.

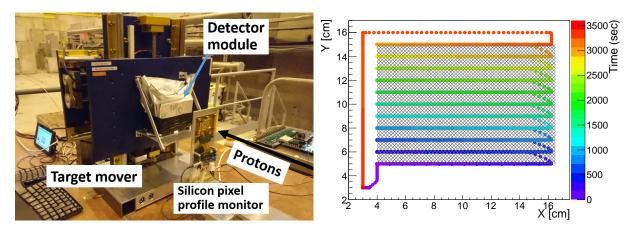


Figure 14: Test beam set-up of the 2016 measurement campaign at CERN (left) and the scanning sequence of the target mover (right). The beam centre (coloured dots) with respect to the detector module surface (the hatched region) is shown. The colour axis shows time.

The detector module was primarily scanned in the X direction with respect to the proton beam when the beam is on. Several spills are needed to scan one line, then the Y axis is moved by Y_{step} and the next line is scanned as shown. To achieve a uniformity of proton density in the Y direction, Y_{step} must satisfy a condition related to the proton-beam size (σ_y) , $Y_{step} < 1.7\sigma_y$. Typically, the beam size of protons, σ_y , at 400 GeV is only a few millimetres. Therefore, the beam size was enlarged to reduce the number of lines needing to be scanned. The proton-beam profile is shown in Figure 15, which allows $Y_{step} = 1.0$ cm to be set.

The distance to be moved for every spill (X_{step}) depends on the desired proton density $(\rho \text{ [protons/cm}^2])$ and the intensity of protons $(I_{protons}[\text{protons/spill}])$

$$X_{step} = \frac{I_{proton}}{\rho \cdot Y_{step}}.$$

For $\rho=10^5/{\rm cm}^2$ and $I_{protons}=3\times10^5$ protons/spill, the $X_{step}=3$ cm. The target mover was driven at a constant speed during the flat top (FT, 4.8 s) in the 2016 run. However, we observed heterogeneity of beam density in the emulsion detector in the X

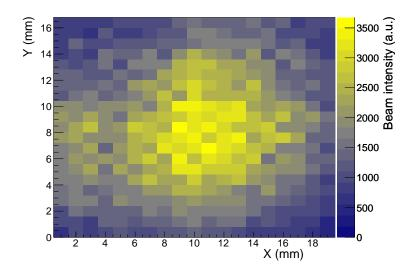


Figure 15: Enlarged proton profile measured by the silicon pixel sensor. The parameters fitted by 2D Gaussian are $\sigma_X = 7.6$ mm and $\sigma_Y = 6.0$ mm.

direction (as shown in Figure 16 on the left). This was due to the time profile of the beam, which was not constant during the FT. The presence of such behaviour would be difficult to reproduce in simulations and thus becomes a source of error, particularly in the background estimation. Therefore, an effort to refine the control sequence was made. In the 2017 run, an additional scintillator counter (10 cm \times 10 cm) was placed behind the target mover to monitor the intensity of the beam. The time profile measured by the scintillator is shown in Figure 17. The speed of the target mover was then configured every 0.2 s according to the actual intensity measured by the scintillator. The achieved position distribution in the emulsion detector is also shown in Figure 16 on the right, which has a flat distribution at an acceptable level. This measurement was done at the $I_{protons} = 3 \times 10^5$ protons/spill, corresponding to $X_{step} = 3$ cm.

The number of spills per module (12.5 cm $^2 \times 10$ cm 2) with the current achievement of 4 spills per line and 11 lines is 44 spills. The module exchanging time (stop beam, zone access and open beam) was measured as 20 min. Therefore, the time needed to expose one module would be about 1 h. The total effective beam time for future runs (368 modules) would then be 16 days.

Ten modules were exposed to the 400-GeV proton beam, corresponding to 1/40th of the entire project. We scanned the test beam samples with the HTS, which was able to read the track segments at the high track density of a few $10^5/{\rm cm}^2$. A volume of 6 cm \times 6 cm \times 10 films was analysed initially. About 30,000 proton interactions were reconstructed and 150 events with possible decay topology were detected (the number of expected charm events are about 30 events). The contamination of hadronic interaction background will be reduced by requiring the absence of nuclear fragments. Such detection has been performed by a dedicated scanning procedure [40, 41] in the OPERA experiment and that procedure

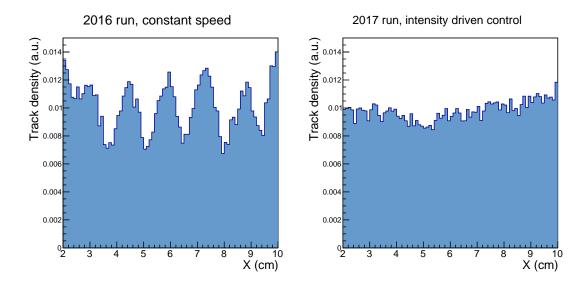


Figure 16: The X position distribution of proton tracks in the detector; the detector module was moved with a constant speed. A wavy pattern was observed owing to the timing structure of the beam during FT (left) and an intensity-driven control was applied. The heterogeneity was at the acceptable level (right).

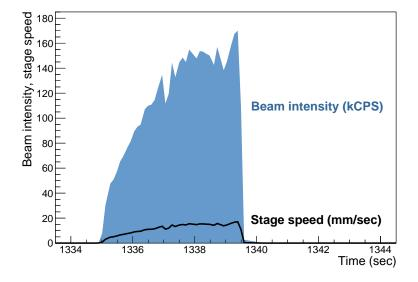


Figure 17: The time profile of the proton beam in a spill measured by the scintillator counter at H2 during the 2017 run. The speed of the target mover was altered accordingly.

is being adopted for this project. Figure 18 shows event displays of reconstructed tracks, proton interactions and an event with a possible decay topology found in the data. Further optimisation of the analysis scheme is underway. The angular reproducibility analysis shown before was also performed with the sample from this test beam. We also tested new films with thicker bases to improve the angular resolution. The completion of analysis is currently ongoing.




Figure 18: Event display of reconstructed tracks (top left), proton interactions (top right) and an event with a possible decay topology (bottom). The primary and secondary vertices are indicated as the red and yellow points respectively. The flight length of the parent track is 3.73 mm, the kink angle is 66 mrad and the impact parameter of the kink daughter track with respect to the primary vertex is 256 μ m. These are consistent with a charmed decay.

7 Beam requirements and work schedule

The total effective beam time of 16 days would be split into three runs; one in 2018 and the other runs in subsequent years, depending on the schedule of CERN accelerators. This will enable us to optimise the experimental set-up in the second and third runs using the

experience gained from the first. We would collect 1/10th of the required protons on target in the first run with five days of beam time (including the set-up time). We will analyse this first sample in the first three years, which would allow us to publish our research. The analysis of the second and third runs require less time since the analysis scheme will already be established. Figure 19 shows the proposed work schedule for this project.

	2018	2019	2020	2021	2022
Plan of proton beam exposure	Run 1 5 days			Run 2	Run 3 ■ 2 weeks
Task 1: Emulsion film production	\iff		←	+	
Task 2: Detector set-up, beam exposure, development of emulsion films	*			⇔	⇔
Task 3: Establishment of analysis scheme and improvement	————		*		
Task 4: Readout and data analysis	—				

Figure 19: Proposed work schedule for the project.

8 Cost

We already have the facilities for emulsion handling and scanning. The major cost will be the emulsion detector (\sim 250 kCHF). The fast emulsion scanning system is being upgraded (the cost of this is covered from existing funding sources for other research activity). Upgrading the existing scanning systems in Bern (and possibly other sites) with the high-precision readout would cost \sim 65 kCHF. The large amount of data will be processed with a GPU-based computing server (17 kCHF) and stored on a large disk server (100 TBytes; 25 kCHF). We are seeking for funding for both Japan and Europe. We have already secured funding for the 2018 run. We do not have any special request to CERN concerning infrastructure.

9 The collaboration

The collaboration includes groups from five countries, Japan, Romania, Russia, Switzerland and Turkey. The collaborators are experienced scientists from the former DONUT, OPERA, and cosmic-ray and hadron experiments. Some are also members of the SHiP collaboration. Our expertise in the field of neutrino and hadron physics and emulsion detector technology provides a solid basis for the success of this project.

References

- [1] J. Alcaraz et al. [ALEPH, DELPHI, L3 and OPAL Collaborations, and LEP Electroweak Working Group], A Combination of preliminary electroweak measurements and constraints on the standard model, CERN-PH-EP-2006-042, LEPEWWG-2006-01, ALEPH-2006-001-PHYSICS-2006-001, DELPHI-2006-014-PHYS-948, L3-NOTE-2833, OPAL-PR-419, arXiv:hep-ex/0612034.
- [2] J.P. Lees *et al.* [BABAR Collaboration], Evidence for an Excess of $\bar{B} \to D^{(*)} \tau^- \bar{\nu}_{\tau}$ Decays, Phys. Rev. Lett. 109 (2012) 101802, doi:10.1103/PhysRevLett.109.101802.
- [3] R. Aaij *et al.* [LHCb Collaboration], Test of Lepton Universality Using $B^+ \to K^+ l^+ l^-$ Decays, Phys. Rev. Lett. 113 (2014) 151601, doi:10.1103/PhysRevLett.113.151601.
- [4] R. Aaij *et al.* [LHCb Collaboration], Measurement of the Ratio of Branching Fractions $B(\bar{B}^0 \to D^{*+}\tau^-\bar{\nu}_{\tau})/B(\bar{B}^0 \to D^{*+}\mu^-\bar{\nu}_{\mu})$, Phys. Rev. Lett. 115 (2015) no.11, 111803, doi:10.1103/PhysRevLett.115.111803.
- [5] H. Liu, A. Rashed, A. Datta, Probing lepton nonuniversality in tau neutrino scattering, Phys. Rev. D 92 (2015) 073016, doi:10.1103/PhysRevD.92.073016.
- [6] J. Blietschau *et al.*, [Gargamelle Collaboration], Total cross sections for ν_e and $\bar{\nu}_e$ interactions and search for neutrino oscillations and decay, Nucl. Phys. B 133 (1978) 205, doi:10.1016/0550-3213(78)90299-7.
- [7] K.A. Olive *et al.* [Particle Data Group], Review of Particle Physics, Chin. Phys. C 38 (2014) 090001, doi:10.1088/1674-1137/38/9/090001.
- [8] K. Kodama *et al.* [DONuT Collaboration], Final tau-neutrino results from the DONuT experiment, Phys. Rev. D 78 (2008) 052002, doi:10.1103/PhysRevD.78.052002.
- [9] T. Sjostrand, P. Eden, C. Friberg, L. Lonnblad, G. Miu, S. Mrenna, E. Norrbin, Highenergy physics event generation with PYTHIA 6.1, Comput. Phys. Commun. 135 (2001) 238-259, doi:10.1016/S0010-4655(00)00236-8.
- [10] I. Abt *et al.* [HERA-B Collaboration], Measurement of D^0 , D^+ , Ds^+ and D^{*+} production in fixed target 920GeV proton-nucleus collisions, Eur. Phys. J. C 52 (2007) 531-542, doi:10.1140/epjc/s10052-007-0427-z.
- [11] K. Kodama *et al.* [Fermilab E653 Collaboration], Charm meson production in 800-GeV/c proton emulsion interactions, Phys. Lett. B 263 (1991) 573-578, doi:10.1016/0370-2693(91)90506-L.
- [12] R. Ammar *et al.* [LEBC-MPS Collaboration], D-Meson Production in 800-GeV/c pp interactions, Phys. Rev. Lett. 61 (1988) 2185-2188, doi:10.1103/PhysRevLett.61.2185.

- [13] G.A. Alves *et al.* [E769 Collaboration], Feynman-x and Transverse Momentum Dependence of D Meson Production in 250 GeV p, K, and p Interactions with Nuclei, Phys. Rev. Lett. 77 (1996) 2392-2395, doi:10.1103/PhysRevLett.77.2392.
- [14] M. Kaya et al. [SELEX Collaboration], Production asymmetry of D(s) from 600-GeV/c Sigma- and pi- beam, Phys. Lett. B 558 (2003) 34-40, doi:10.1016/S0370-2693(03)00246-6.
- [15] C. Patrignani *et al.* [Particle Data Group], Chin. Phys. C, 40, 100001 (2016) and 2017 update.
- [16] M. Anelli *et al.* [SHiP Collaboration], A facility to Search for Hidden Particles (SHiP) at the CERN SPS, CERN-SPSC-2015-016, SPSC-P-350 (2015).
- [17] R. Wendell and K. Okumura, Recent progress and future prospects with atmospheric neutrinos, New J. Phys. 17 (2015) 025006, doi:10.1088/1367-2630/17/2/025006.
- [18] R. Acciarri *et al.* [DUNE Collaboration], Long-Baseline Neutrino Facility (LBNF) and Deep Underground Neutrino Experiment (DUNE): Volume 1: The LBNF and DUNE Projects, FERMILAB-DESIGN-2016-01 (2016).
- [19] K. Abe *et al.* [Hyper-Kamiokande Proto-Collaboration], Physics potential of a long-baseline neutrino oscillation experiment using a J-PARC neutrino beam and Hyper-Kamiokande, PTEP 2015 (2015) 053C02, doi:10.1093/ptep/ptv061.
- [20] M.G. Aartsen *et al.* [IceCube Collaboration], Search for Astrophysical Tau Neutrinos in Three Years of IceCube Data, Phys.Rev. D93 no.2 (2016) 022001, doi:10.1103/PhysRevD.93.022001.
- [21] V.V. Lyukov, Study of hypernuclear production and search for supernuclei in protonnuclear interactions in photoemulsion at 70 and 250 GeV, Nuovo Cim. A 102 (1989) 583-595, doi:10.1007/BF02734876.
- [22] E. Eskut et al., New results from a search for $\nu_{\mu} \rightarrow \nu_{\tau}$ and $\nu_{e} \rightarrow \nu_{\tau}$ oscillation, Phys. Lett. B497 (2001) 8-22, doi:10.1016/S0370-2693(00)01317-4.
- [23] K. Kodama et al., Observation of tau neutrino interactions, Phys. Lett. B 504 (2001) 218-224, doi:10.1016/S0370-2693(01)00307-0
- [24] N. Agafonova et al., Discovery of τ Neutrino Appearance in the CNGS Neutrino Beam with the OPERA Experiment, Phys. Rev. Lett. 115 (2015) 121802, doi:10.1103/PhysRevLett.115.121802
- [25] T. Nakamura, A. Ariga, T. Ban, T. Fukuda, T. Fujioka, T. Furukawa, K. Hamada, H. Hayashi, S. Hiramatsu, K. Hoshino J. Kawada, N. Koike, M. Komatsu, H. Matsuoka, S. Miyamoto, K. Miyanishi, M. Miyanishi, K. Morishima, H. Nada, N. Naganawa, T. Nakano, K. Narita, M. Natsume, K. Niwa, N. Nonaka, B.D. Park,

- O. Sato, S. Takahashi, T. Toshito, T. Uetake, M. Nakamura, K. Kuwabara, S. Nishiyama, Y. Nonoyama, K. Kodama, *The OPERA film: New nuclear emulsion for large-scale, high-precision experiments*, Nucl. Instrum. Meth. A 556 (2006) 80, doi:10.1016/j.nima.2005.08.109.
- [26] S. Aghion et al., Prospects for measuring the gravitational free-fall of antihydrogen with emulsion detectors, JINST 8 (2013) P08013, doi:10.1088/1748-0221/8/08/P08013
- [27] S. Barlag et al., Production properties of D0, D+, D*+ and D(s)+ in 230-GeV/c piand K- Cu interactions, Z. Phys. C 49 (1991) 555-562, doi:10.1007/BF01483570.
- [28] G.A. Alves et al., Forward cross-sections for production of D+, D0, D(s), D*+ and Lambda(c) in 250-GeV pi+-, K+-, and p nucleon interactions, Phys. Rev. Lett. 77 (1996) 2388-2391, doi:10.1103/PhysRevLett.77.2388.
- [29] M. Adamovich et al., Measurements of charmed meson production in interactions between 350-GeV/c pi- particles and nuclei, Nucl. Phys. B 495 (1997) 3-34, doi:10.1016/S0550-3213(97)00223-X
- [30] M. Aguilar-Benitez et al., Charm hadron properties in 400 GeV/c p p interactions, Z. Phys. C 40 (1988) 321, doi:10.1007/BF01548848.
- [31] N. Agafonova et al. [OPERA Collaboration], Momentum measurement by the Multiple Coulomb Scattering method in the OPERA lead emulsion target, New J. Phys. 14 (2012) 013026, doi:10.1088/1367-2630/14/1/013026.
- [32] T. Nakano, M. Yoshimoto, R. Komatani, The Newest Technique for Nuclear Emulsion Readout, Journal of The Society of Photographic Science and Technology of Japan 79, 1 (2016) 54-59, doi:http://doi.org/10.11454/photogrst.79.54.
- [33] M. Yoshimoto, T. Nakano, R. Komatani, H. Kawahara, Nuclear emulsion readout system HTS aiming at scanning an area of one thousand square meters, arXiv:1704.06814.
- [34] A. Ariga and T. Ariga, Fast 4π track reconstruction in nuclear emulsion detectors based on GPU technology, JINST 9 (2014) P04002, doi:10.1088/1748-0221/9/04/P04002.
- [35] T. Sjostrand et al., A Brief Introduction to PYTHIA 8.1, Comput. Phys. Commun. 178 (2008) 852-867, doi:10.1016/j.cpc.2008.01.036.
- [36] A. Bulte et al., The CHARON detector: An emulsion / counter hybrid set-up to measure the mean free path of near-elastic pion scattering in nuclear emulsion (white kink) at 2-GeV/c, 3-GeV/c and 5-GeV/c, Nucl. Instrum. Meth. A 485 (2002) 426-438, doi:10.1016/S0168-9002(01)02070-8.
- [37] A. Ferrari, P.R. Sala, A. Fasso, J. Ranft, FLUKA: a multi-particle transport code, CERN 2005-10 (2005), INFN/TC₀₅/11, SLAC-R-773.

- [38] Cinzia Da Via et al., 3D silicon sensors: Design, large area production and quality assurance for the ATLAS IBL pixel detector upgrade, Nucl. Instrum. Meth. A 694 (2012) 321-330, doi:10.1016/j.nima.2012.07.058.
- [39] J Albert et al., Prototype ATLAS IBL Modules using the FE-I4A Front-End Readout Chip, JINST 7 (2012) P11010, doi:10.1088/1748-0221/7/11/P11010.
- [40] A. Ben Dhahbi, Nuclear Fragmentation Study in Hadron Interactions within the OPERA Experiment, Ph.D. thesis, University of Bern (2013) (Available at: http://operaweb.lngs.infn.it/Opera/phpmyedit/ theses-pub.php).
- [41] T. Fukuda et al., Automatic scanning of nuclear emulsions with wide-angle acceptance for nuclear fragment detection, JINST 8 (2013) P01023, doi:10.1088/1748-0221/8/01/P01023.