Probing a degenerate-scalar scenario in a pseudoscalar dark-matter model

Sachiho Abe^a, Gi-Chol Cho^b and Kentarou Mawatari^c

^a Graduate school of Humanities and Sciences, Ochanomizu University, Tokyo 112-8610, Japan
 ^b Department of Physics, Ochanomizu University, Tokyo 112-8610, Japan
 ^c Faculty of Education, Iwate University, Morioka, Iwate 020-8550, Japan

Abstract

We study a pseudoscalar dark-matter model arising from a complex singlet extension of the standard model (SM), and show that the dark-matter–nucleon scattering is suppressed when two CP-even scalars are degenerate. In such a degenerate-scalar scenario we explore the model parameter space which satisfies constraints from the direct detection experiments and the relic density of dark matter. In addition, we discuss a possibility to verify such a scenario by using the recoil mass technique at the International Linear Collider. We find that a pair of states separated by 0.2 GeV can be distinguished from the single SM-like Higgs state at 5σ with integrated luminosity of 2 ab⁻¹.

1 Introduction

The existence of dark matter (DM) has been suggested by several cosmological observations, e.g. precise measurements of the cosmic microwave background [1]. Although weakly interacting massive particles (WIMPs) are known as a good candidate of DM, no signature of the WIMP DM has been found yet in particle physics experiments. Among various WIMP-DM searches, direct detection experiments such as XENON1T [2] have significantly improved the upper bounds on the cross section between DM and nucleon, so that some new physics models which predict the DM candidate are severely constrained.

An interpretation of the null result in the direct DM detection experiments is that the DM is heavy ($\gtrsim O(\text{TeV})$) or light ($\lesssim O(\text{GeV})$) enough. Another possibility to explain the result is that effective interactions between DM and nucleon are suppressed by some reasons. For example, it has been known that the tree-level amplitudes of DM-quark scattering in the non-relativistic limit are proportional to the momentum transfer in pseudoscalar portal models [3,4] so that the amplitudes are suppressed at low-energy limit. The estimation of the higher-order contributions in such models and testability of those effects at future direct detection experiments are given in ref. [5].

Another example of suppression of the DM-quark scatterings at low-energy limit has also been shown in ref. [6], where the DM is a pseudo Nambu-Goldstone boson as a consequence of a global U(1) symmetry breaking of the scalar potential. Such a model is known as the minimal pseudo Nambu-Goldstone DM model arising from a complex singlet extension of the standard model (CxSM) [7] with a softly broken U(1) symmetry by the DM mass term. In this model, the DM-quark scatterings are mediated by two scalar particles. The amplitudes of the DM-quark scattering processes mediated by each scalar particle have the same magnitude at zero momentum transfer but the opposite relative sign, and hence the scattering between the DM and nucleon is highly suppressed at low energy. The model has been studied in various contexts in, e.g., refs. [8–15]. It is known, however, that the minimal model suffers from so-called the domain-wall problem because the Z_2 symmetry of the scalar potential is spontaneously broken when the singlet field develops the vacuum expectation value (VEV) [16].

In this paper, we adopt the most general renormalizable scalar potential of CxSM with soft breaking terms up to mass dimension two to avoid the domain-wall problem. Since the scalar potential has more general structure than that in the minimal model, the suppression of the DM–nucleon scatterings in the low-energy limit is no longer guaranteed. We show that the scattering amplitudes mediated by the two scalar particles can still be cancelled when the masses of the two scalars are degenerate. In such a degenerate-scalar scenario we explore the parameter space which satisfies the direct detection constraints and the relic density. In addition, we discuss a possibility to verify such a scenario by using the recoil mass technique at the International Linear Collider (ILC) [17]. We note that the most general model of pseudoscalar DM has recently been

studied in ref. [18] with a focus on the gravitational-wave signal.

This paper is organized as follows. In Sec. 2, we introduce our DM model. In Sec. 3, we show the cancellation condition on the scattering between DM and quarks, and constraints on the parameter space from the direct detection experiments and the relic density of the DM. We discuss a possibility to verify a degenerate-scalar scenario at the ILC in Sec. 4. Sec. 5 is devoted to summary.

2 Pseudoscalar dark-matter model

We start from the following scalar potential of the CxSM [7]:

$$V = \frac{m^2}{2}|H|^2 + \frac{\lambda}{4}|H|^4 + \frac{\delta_2}{2}|H|^2|S|^2 + \frac{b_2}{2}|S|^2 + \frac{d_2}{4}|S|^4 + \left(a_1S + \frac{b_1}{4}S^2 + \text{c.c.}\right),\tag{1}$$

where a global U(1) symmetry for the singlet S is softly broken due to the linear (a_1) and quadratic (b_1) terms¹. All the coefficients in eq. (1) are assumed to be real. We note that the minimal pseudo Nambu–Goldstone DM model [6] forbids the linear term of S, i.e. $a_1 = 0$, where the scalar potential has a Z_2 symmetry $(S \to -S)$. This Z_2 symmetry is spontaneously broken by the VEV of the singlet S, and it causes the domain-wall problem [16]. The linear term $(a_1 \neq 0)$ in the scalar potential, therefore, needs to break the Z_2 symmetry explicitly so that the domain-wall problem does not arise. Although it is worth considering the UV completion of the scalar potential (1), including the linear term of S, we do not discuss it further.

The SM Higgs field H and the singlet field S are expressed in terms of the component fields as

$$H = \frac{1}{\sqrt{2}} \begin{pmatrix} 0 \\ v+h \end{pmatrix}, \quad S = \frac{1}{\sqrt{2}} (v_S + s + i\chi),$$
 (2)

where we adopt the unitary gauge so that the Goldstone fields in H are suppressed. The VEVs of H and S are denoted by v and v_S , respectively. The minimization conditions of the scalar potential $(\frac{\partial V}{\partial H} = 0, \frac{\partial V}{\partial S} = 0)$ leads to the following relations among parameters in eq. (1):

$$-m^2 = \frac{\lambda}{2}v^2 + \frac{\delta_2}{2}v_S^2, \tag{3}$$

$$-b_2 = \frac{\delta_2}{2}v^2 + \frac{d_2}{2}v_S^2 + b_1 + 2\sqrt{2}\frac{a_1}{v_S}.$$
 (4)

The mass matrix M^2 of the CP-even scalars (h, s) is given by

$$M^2 = \begin{pmatrix} \frac{\lambda}{2}v^2 & \frac{\delta_2}{2}vv_S\\ \frac{\delta_2}{2}vv_S & \Lambda^2 \end{pmatrix},\tag{5}$$

¹There are other renormalizable operators which break the global U(1) symmetry. But we have only adopted terms that close under renormalization [7]. The study of ref. [18] includes all operators which we have dropped in the scalar potential eq. (1).

where Λ^2 is defined as

$$\Lambda^2 \equiv \frac{d_2}{2} v_S^2 - \sqrt{2} \frac{a_1}{v_S}.$$
 (6)

The mass eigenstates (h_1, h_2) are defined by using the orthogonal matrix O

$$\begin{pmatrix} h_1 \\ h_2 \end{pmatrix} = O \begin{pmatrix} h \\ s \end{pmatrix}, \quad O = \begin{pmatrix} \cos \alpha & \sin \alpha \\ -\sin \alpha & \cos \alpha \end{pmatrix}. \tag{7}$$

Then, the mass eigenvalues (m_{h_1}, m_{h_2}) and the mixing angle α are given by

$$m_{h_1,h_2}^2 = \frac{1}{2} \left\{ \frac{\lambda}{2} v^2 + \Lambda^2 \mp \sqrt{\left(\frac{\lambda}{2} v^2 - \Lambda^2\right)^2 + (\delta_2 v v_S)^2} \right\},$$
 (8)

$$\cos 2\alpha = \frac{\frac{\lambda}{2}v^2 - \Lambda^2}{m_{h_1}^2 - m_{h_2}^2}. (9)$$

Since the global U(1) symmetry is softly broken, the CP-odd scalar χ has a mass m_{χ} as

$$m_{\chi}^2 = -b_1 - \sqrt{2} \frac{a_1}{v_S}.\tag{10}$$

The CP symmetry of the scalar potential (1) forbids the pseudoscalar χ to decay into the CP-even scalars so that χ could be identified as a DM particle.

We give the interaction Lagrangians which are necessary to our study below. The scalar-trilinear interactions for χ and h_1 or h_2 are given by

$$\mathcal{L}_S = -\frac{1}{2v_S} \left\{ \left(m_{h_1}^2 + \frac{\sqrt{2}a_1}{v_S} \right) \sin \alpha \, h_1 \chi^2 + \left(m_{h_2}^2 + \frac{\sqrt{2}a_1}{v_S} \right) \cos \alpha \, h_2 \chi^2 \right\}. \tag{11}$$

The Yukawa interactions of a fermion f and the CP-even scalar h_1 or h_2 are given by

$$\mathcal{L}_Y = -\frac{m_f}{v} \bar{f} f \left(h_1 \cos \alpha - h_2 \sin \alpha \right), \tag{12}$$

where m_f denotes the mass of the fermion f.

Here, we summarize the theoretical constraints on the model parameters. In the scalar potential, the quartic couplings λ and d_2 are required to satisfy the following conditions from the perturbative unitarity [19]

$$\lambda < \frac{16\pi}{3}, \quad d_2 < \frac{16\pi}{3}.$$
 (13)

Also the stability condition of the scalar potential is given by [7]

$$\lambda \left(d_2 - \frac{2\sqrt{2}a_1}{v_S^3} \right) > \delta_2^2. \tag{14}$$

We finally summarize the model parameters which will be used in the following analyses. There are seven parameters in the scalar potential and two VEVs. Since there are two minimization conditions on the scalar potential in eqs. (3) and (4), the number of the model parameters

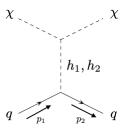


Figure 1: Feynman diagram of the scattering process $\chi q \to \chi q$ mediated by CP-even scalars h_1 and h_2 .

is seven. We take $v \simeq 246$ GeV and identify h_1 as a scalar particle which has been discovered at the LHC with $m_{h_1} \simeq 125$ GeV. We choose the remaining five parameters

$$m_{h_2}, m_{\chi}, \alpha, a_1, v_S$$

$$\tag{15}$$

as inputs so that other parameters

$$m^2$$
, λ , δ_2 , b_2 , d_2 , b_1 (16)

are given as functions of (15). It is convenient to express output parameters (16) by inputs (15) for later discussions;

$$m^2 = -\frac{\lambda}{2}v^2 - \frac{\delta_2}{2}v_S^2,\tag{17}$$

$$\lambda = \frac{2}{v^2} \left(m_{h_1}^2 \cos^2 \alpha + m_{h_2}^2 \sin^2 \alpha \right), \tag{18}$$

$$\delta_2 = \frac{\frac{\lambda}{2}v^2 - \Lambda^2}{vv_S} \tan 2\alpha,\tag{19}$$

$$b_2 = -\frac{\delta_2}{2}v^2 - \frac{d_2}{2}v_S^2 - b_1 - 2\sqrt{2}\frac{a_1}{v_S},\tag{20}$$

$$d_2 = 2\left(\frac{m_{h_1}^2}{v_S}\right)^2 \sin^2 \alpha + 2\left(\frac{m_{h_2}^2}{v_S}\right)^2 \cos^2 \alpha + 2\sqrt{2}\frac{a_1}{v_S^3},\tag{21}$$

$$b_1 = -m_\chi^2 - \sqrt{2} \frac{a_1}{v_S}. (22)$$

3 Suppression of dark-matter-nucleon scattering

In this section, we discuss a suppression mechanism of the scattering process of the DM χ off a quark q, $\chi q \to \chi q$, whose Feynman diagram is shown in Fig. 1. We also discuss constraints on the model parameter space from the direct detection experiments and the relic density of the DM.

The amplitudes mediated by h_1 and h_2 are given by

$$i\mathcal{M}_{h_1} = -i\frac{m_q}{vv_S} \frac{m_{h_1}^2 + \frac{\sqrt{2}a_1}{v_S}}{t - m_{h_1}^2} \sin\alpha\cos\alpha\,\bar{u}(p_2)u(p_1),\tag{23}$$

$$i\mathcal{M}_{h_2} = +i\frac{m_q}{vv_S} \frac{m_{h_2}^2 + \frac{\sqrt{2}a_1}{v_S}}{t - m_{h_2}^2} \sin\alpha\cos\alpha\,\bar{u}(p_2)u(p_1),\tag{24}$$

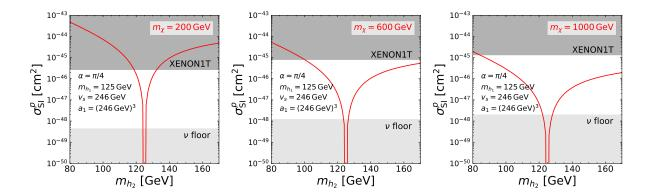


Figure 2: Spin-independent DM-nucleon scattering cross section as a function of m_{h_2} for the DM mass fixed at 200, 600 and 1000 GeV from the left to right panels, respectively.

where $t \equiv (p_1 - p_2)^2$, and p_1 (p_2) is the momentum of quark q in the initial (final) state. Since the momentum transfer t in the process is very small with respect to the mass of the scalars $m_{h_{1,2}}$, the sum of the two amplitudes can be written as

$$i(\mathcal{M}_{h_1} + \mathcal{M}_{h_2}) \simeq i \frac{m_q}{v v_S} \sin \alpha \cos \alpha \, \bar{u}(p_2) u(p_1)$$

$$\times \frac{1}{m_{h_1}^2 m_{h_2}^2} \left\{ \left(m_{h_2}^2 - m_{h_1}^2 + \frac{\sqrt{2}a_1}{v_S} \frac{m_{h_2}^4 - m_{h_1}^4}{m_{h_1}^2 m_{h_2}^2} \right) t + \frac{\sqrt{2}a_1}{v_S} \left(m_{h_2}^2 - m_{h_1}^2 \right) \right\}. (25)$$

The first term in the curly braces in r.h.s is negligible when $t \simeq 0$ as shown in ref. [6]. The second term, on the other hand, vanishes when the two scalars are degenerate $(m_{h_1} = m_{h_2})$. The cancellation of the two amplitudes in the degenerate limit is virtue of the orthogonal condition of the matrix O in eq. (7), $O_{ik}O_{jk} = \delta_{ij}$. Constraints on this model from the direct detection experiments, therefore, are weaken when the mass of the CP-even scalar h_2 is close to the mass of h_1 , $m_{h_1} \simeq 125$ GeV. This motivates us to study phenomenological consequences of such a degenerate-scalar scenario in the pseudoscalar DM model. We note that in the $m_{h_1} \approx m_{h_2}$ case the two amplitudes in eqs. (23) and (24) are cancel even not for low energy. This fact is relevant to understand the DM relic density in this model, which will be discussed later.

Before turning into numerical studies, we note that the scattering between DM and quarks at 1-loop level in the minimal model of [6] has been studied in refs. [9, 10, 15]. Although the cancellation of the amplitudes at the low-energy limit does not hold any more at 1-loop level, the contributions are small enough to be neglected. Especially, for the $m_{h_1} \approx m_{h_2}$ case, those contributions are strongly suppressed [9], which can be applied for our degenerate scenario even at 1-loop level.

In the following numerical studies, we implemented the pseudoscalar DM model (i.e. the CxSM) as the UFO format [20] by using FEYNRULES v2.3 [21], and used it in MADDM v3.0 [22–24] to compute the DM–nucleon scattering cross section and the relic density of DM.

In Fig. 2, we show the spin-independent cross section for the scattering between the DM and a nucleon σ_{SI}^p as a function of m_{h_2} . Three figures correspond to the DM mass $m_{\chi} = 200$ GeV

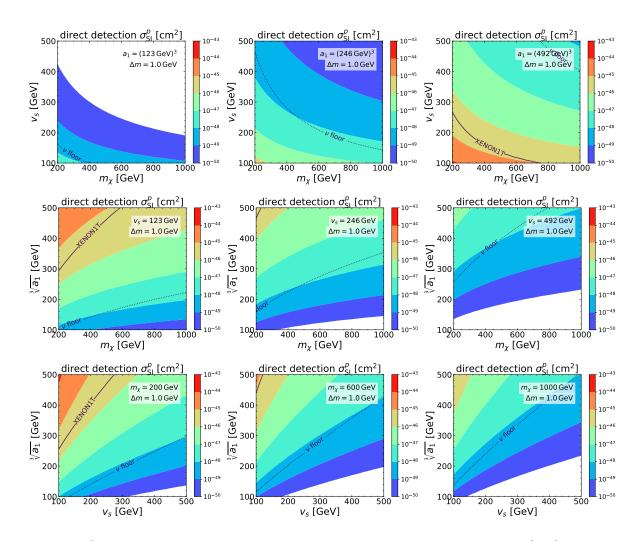


Figure 3: Spin-independent DM-nucleon scattering cross section on the m_{χ} - v_s (top), m_{χ} - $\sqrt[3]{a_1}$ (middle), and v_s - $\sqrt[3]{a_1}$ (bottom) planes. $\Delta m = m_{h_2} - m_{h_1}$ is fixed at 1 GeV for all the panels, while the other parameter, a_1 (top), v_s (middle), and m_{χ} (bottom), is taken as the low to high scale from the left to right panels.

(left), 600 GeV (center) and 1000 GeV (right), respectively. Other parameters are fixed at $\alpha = \pi/4$, $v_S = \sqrt[3]{a_1} = 246$ GeV as an example. The upper and lower shaded regions represent the excluded region by the XENON1T experiment [2] and the background from the elastic neutrino-nucleus scattering (so-called neutrino floor) [25]. As $a_1 \neq 0$ in our model, the larger the mass difference between h_1 and h_2 is, the larger the DM-nucleon scattering cross section is. As expected, the cross section is highly suppressed around $m_{h_2} \sim m_{h_1}$.

We now examine dependences of the DM-nucleon cross section on the other parameters. In the following analyses we set the mixing angle $\alpha = \pi/4$, where the cross section is maximal. Then, the remaining four parameters in (15); the mass difference $\Delta m = m_{h_2} - m_{h_1}$ (instead of m_{h_2}), the DM mass m_{χ} , the tad-pole coupling a_1 and the VEV of the singlet field v_S , are constrained from the experimental data.

In Fig. 3, we show contour plots of the spin-independent cross section σ_{SI}^p on m_{χ} – v_S (top),

 $m_{\chi} - \sqrt[3]{a_1}$ (middle) and $v_s - \sqrt[3]{a_1}$ (bottom) planes. The upper limit on σ_{SI}^p from XENON1T [2] is shown by the black-solid curve while the dotted-curve denotes the neutrino floor [25]. The mass difference Δm is fixed at 1 GeV for all the panels.

Three graphs in the first row of Fig. 3 correspond to $a_1 = (123 \text{ GeV})^3$, $(246 \text{ GeV})^3$, and $(492 \text{ GeV})^3$, respectively. In these graphs, the cross section σ_{SI}^p decreases for larger v_S . The reason can be understood as follows. For larger v_S , the χ - χ - h_i interactions are relatively dominated by the χ - χ -s interaction, because it is proportional to v_S while the χ - χ -h interaction is proportional to v. Since the singlet s does not interact with quarks, the scattering processes between the DM and quarks are suppressed for larger v_S . This is why the scattering amplitude of the DM and quarks in eq. (25) is inversely proportional to v_S . On the other hand, the cross section increases as a_1 increases from the left to right panels. This is because the scattering amplitude of eq. (25) is proportional to a_1 . As seen, for the large a_1 case, the small m_χ and v_s region is already excluded by the current direct detection experiment. Otherwise, the whole parameter space on this plane satisfies the constraint.

The second and third rows of Fig. 3 show the cross section σ_{SI}^p for $v_S = (123, 246, 492)$ GeV and $m_{\chi} = (200, 600, 1000)$ GeV, respectively. The common feature of these graphs is that the cross section increases as a_1 increases, as already mentioned above. The larger m_{χ} and v_s are, the smaller the cross section becomes. We note that the theoretical constraints in eqs. (13) and (14) are also satisfied on the entire parameter space presented in Fig. 3.

In Fig. 4 we show the Δm -dependence of the cross section $\sigma_{\rm SI}^p$ on the m_χ – v_S plane. We adopt cases in the first row of Fig. 3 as examples to discuss the Δm -dependence so that we list them on the first row of Fig. 4. Three different values of Δm is chosen as $\Delta m = 1$ GeV (top), 0.5 GeV (middle) and 0.2 GeV (bottom), and a_1 is (123 GeV)³ (left), (246 GeV)³ (center) and (492 GeV)³ (right). While the degree of the degeneracy between the two scalars is increasing, the cross section drops sharply, as already seen in Fig. 2. For $\Delta m = 0.2$ GeV, the whole parameter space considered in Fig. 4 is no longer constrained, except a tiny corner of the small m_χ and v_S for $a_1 = (492 \text{ GeV})^3$.

Up to now, we have studied the parameter space of the pseudoscalar DM model with nearly degenerate scalars and found that sizable parameter regions are allowed from the direct detection experiments. In Fig. 5 we here show constraints on parameters (m_{χ}, v_s, a_1) from the relic density of the DM $\Omega_{\chi}h^2$. In the figure, contour plots of $\Omega_{\chi}h^2$ on m_{χ} – v_S , m_{χ} – $\sqrt[3]{a_1}$ and v_s – $\sqrt[3]{a_1}$ planes are shown in the first, second and third rows, respectively. The parameter choices are same as in Fig. 3. We note that, although we set $\Delta m = 1$ GeV as a benchmark, the results are not altered for $\Delta m = 0.5$ GeV or 0.2 GeV, different from the DM–nucleon scattering cross section as shown in Fig. 4. The black curve denotes $\Omega_{\chi}h^2 = 0.120$ from the Planck measurement [1], and the region of $\Omega_{\chi}h^2 > 0.120$ is disfavored since the DM is overproduced in this model.

²Recall that χ - χ -s and χ - χ -h interactions are given by $|S|^4$ and $|H|^2|S|^2$ terms in (1), respectively.

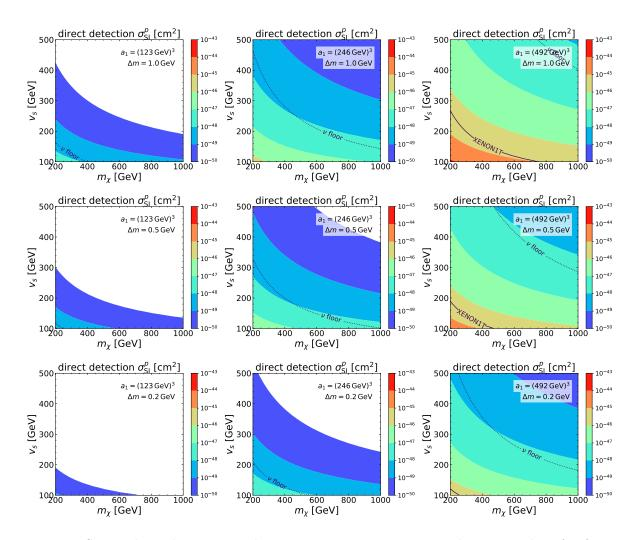


Figure 4: Spin-independent DM–nucleon scattering cross section on the m_{χ} – v_s plane for $\Delta m = 1.0, 0.5, 0.2$ GeV from the top to bottom panels, where a_1 is set as $(123 \text{ GeV})^3$, $(246 \text{ GeV})^3$, $(492 \text{ GeV})^3$ from the left to right panels.

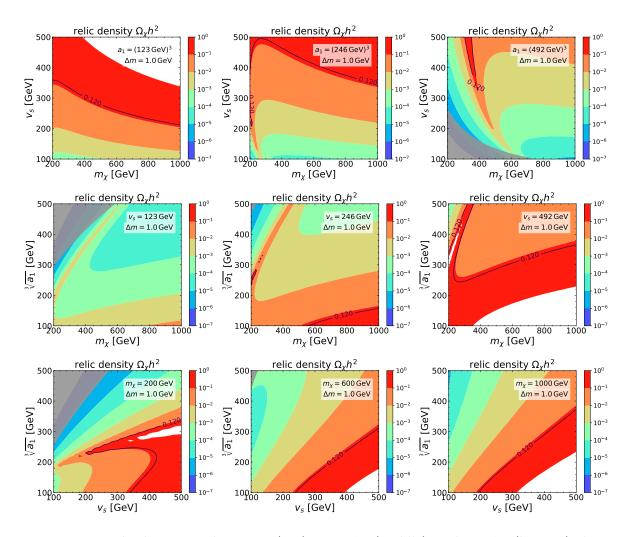
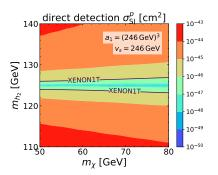


Figure 5: DM relic density on the m_{χ} – v_s (top), m_{χ} – $\sqrt[3]{a_1}$ (middle), and v_s – $\sqrt[3]{a_1}$ (bottom) planes. $\Delta m = m_{h_2} - m_{h_1}$ is fixed at 1 GeV for all the panels, while the other parameter, a_1 (top), v_s (middle), and m_{χ} (bottom), is taken as the low to high scale from the left to right panels. Gray shaded regions denote the region excluded by the XENON1T direct detection experiment.

From the first row in Fig. 5, we see that the relic density $\Omega_{\chi}h^2$ could be large as v_S increases, while small as a_1 increases. This can be explained as follows. The dominant annihilation processes are $\chi\chi \to h_i h_j$ (i, j = 1, 2) since the processes for other final states $(qq, \ell\ell, VV)$ are strongly suppressed by the same mechanism with the case of the DM-quark scattering $\chi q \to \chi q$, where q, ℓ and V stand for quarks, leptons and vector bosons, respectively. The scalar trilinear interactions for h_1 - χ - χ and h_2 - χ - χ in eq. (11) are proportional to a ratio a_1/v_S . Therefore, larger v_S suppresses the annihilation rate of the DM, while for larger a_1 the scalar trilinear interactions become stronger and the annihilation of the DM pair is enhanced. The similar behaviors can be observed in the second and third rows, i.e. on the different parameter planes.

One can see a strip in some particular parameter regions, where the relic density suddenly becomes large, e.g. for $m_{\chi}=300-400$ GeV on the top-right panel in Fig. 5. This can be explained by the suppression of the annihilation cross section due to a non-trivial cancellation



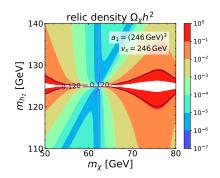


Figure 6: Spin-independent DM–nucleon scattering cross section (left) and DM relic density (right) on the m_{χ} – m_{h_2} plane for the low m_{χ} region.

among the $\chi\chi\to h_ih_j$ amplitudes; the four-point, s-channel h_i -mediated, and t-channel χ -mediated amplitudes.

In Fig. 5, we overlay the exclusion regions from the XENON1T direct detection experiment, shown in Fig. 3. The exclusion regions from the direct detections tend to correspond to the regions where the relic density is very small, and vice versa. The wide parameter regions of $(m_{\chi}, v_s, \sqrt[3]{a_1})$ are still unconstrained from both the direct DM detection experiments and the measurement of the DM relic density. If a DM signal at direct detection experiments is observed in near future, the parameter space in this model can be narrowed down.

Before closing this section, we briefly mention a case for the low DM mass, especially for around $m_{\chi} \sim m_{h_1}/2$. In Fig. 6, we show contour plots of the spin-independent cross section $\sigma_{\rm SI}^p$ (left) and the relic density of the DM $\Omega_{\chi}h^2$ (right) on $m_{\chi}-m_{h_2}$ plane for $v_S = \sqrt[3]{a_1} = 246$ GeV. As for the DM-nucleon scattering cross section, the suppression around $m_{h_2} \sim m_{h_1}$ can also be seen in this low m_{χ} region, while the m_{χ} dependence is very mild. On the other hand, the relic density strongly depends on m_{χ} as well as m_{h_2} . As seen, in this low m_{χ} case, the degenerate scalar scenario, $m_{h_2} \sim m_{h_1}$, is excluded by the limit from the relic density. This is because, different from the case shown in Fig. 5, the DM annihilation to the fermions and the gauge bosons are dominant, which are strongly suppressed in this scenario. Apart from the case of $m_{h_2} \sim m_{h_1}$, especially for $m_{\chi} \sim m_{h_1}/2$ or $m_{\chi} \sim m_{h_2}/2$, the relic density becomes very low since the DM annihilation is enhanced by the scalar resonance, which can be commonly observed in Higgs-portal DM models [26].

4 Test for a degenerate-scalar scenario at the ILC

We have so far discussed that the stringent constraints on DM models from direct detection experiments could be avoided in the pseudoscalar DM model with nearly degenerate scalars without contradicting the observed relic density of the DM as well as theoretical constraints on the scalar potential. In this section we discuss possibilities to verify such a degenerate-scalar scenario in collider experiments.

A typical DM signature at colliders is missing energy from DM production. In the pseudoscalar DM model, the DM χ (the CP-odd scalar) only couples to the CP-even scalars h_1 and h_2 (the SM-like 125 GeV Higgs boson and the other scalar). Therefore, unless $m_{\chi} > m_{h_{1,2}}/2$, the $h_{1,2}$ productions followed by their decays into a pair of χ can lead to such missing-energy signature. Especially, the degenerate-scalar case can be observed as invisible Higgs decay. We note that in such a case it is very difficult to distinguish the model from a simpler Higgs portal DM model, where DM only couples to the single SM-like Higgs boson. In the following, however, we will show that it is possible to examine the degenerate-scalar scenario using the process other than the invisible decay.

In order to test a degenerate-scalar scenario, instead of the missing-energy signature, here we focus on degenerate scalar productions at the ILC [27], and investigate how well we can distinguish the degenerate states from the single state of $m_h = 125$ GeV in the SM. We note that, at the Large Hadron Collider (LHC), by using the high resolution of the diphoton channel of the Higgs boson decays, the mass difference between the two degenerate states $\Delta m \gtrsim 3$ GeV is disfavored at the 2σ level from the LHC Run-I data [28]. Although no such specific analyses can be found in refs. [29, 30] with the LHC Run-II data, we expect a better resolution. The phenomenological studies on mass-degenerate Higgs bosons are also found in, e.g., refs. [31–34].

The main target of the ILC at $\sqrt{s} = 250 \text{ GeV}$ (ILC250) is Higgs boson production associated with a Z boson [35]. The mass of the Higgs boson is precisely determined by the recoil mass technique in the process [17]

$$e^+e^- \to h_{1,2}Z \to h_{1,2}\ell^+\ell^-,$$
 (26)

where the Higgs mass is reconstructed from $\ell = e$ or μ as

$$m_{\text{recoil}}^2 = (\sqrt{s} - E_{\ell\ell})^2 - |\vec{p}_{\ell\ell}|^2.$$
 (27)

The recoil mass is independent of how the degenerate scalars decay, and hence this analysis is independent of the mass hierarchy between the DM and the degenerate scalars. We note that, different from processes where the DM involves such as DM–nucleon scattering and DM annihilation, there is no cancellation between the two amplitudes mediated by h_1 and h_2 in the SM-like processes. ³ In the following, we parameterize the mass difference of the two scalars as

$$m_{h_1,h_2} = \left(125 \pm \frac{\Delta m}{2}\right) \text{ GeV}. \tag{28}$$

Figure 7 shows recoil mass distributions with a muon-pair final state in the pseudoscalar DM model with nearly degenerate scalars for various Δm denoted by different colors. For simulation, using the same CxSM UFO model as in the DM computations, we employed MAD-GRAPH5_AMC@NLO V2.7.3 [36] with PYTHIA 8.2 [37] for event generation and DELPHES

³Even when the $h_{1,2} \to \chi \chi$ decays are allowed in the process (26), unless the mass difference is smaller than the widths of $h_{1,2}$, no cancellation happens.

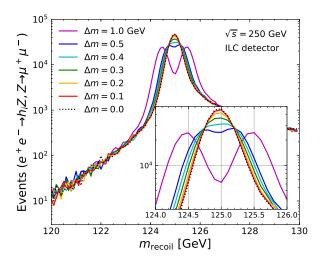


Figure 7: Recoil mass distributions for various Δm for $e^+e^- \to h_{1,2}Z$, $Z \to \mu^+\mu^-$ at $\sqrt{s} = 250$ GeV, where the generic ILC detector is assumed.

V3.4.2 [38] to take into account detector effects. We used the ILCDelphes card: a Delphes model describing a parametrized generic ILC detector [39,40] based on two types of detectors proposed for the ILC [41], SiD (Silicon Detector) [42] and ILD (International Large Detector) [43]. The total cross section for the signal, i.e. the sum of the two resonances, is independent of Δm , while the relative strengths for the two resonances depend on the mixing angle α . Here, as before, we assume $\alpha = \pi/4$, i.e. the two resonances have the same signal strengths.

In Fig. 7, for $\Delta m = 1.0$ GeV, we can clearly observe two peaks. For $\Delta m < 0.5$ GeV, on the other hand, we no longer observe two peaks, instead see a broader peak than for the single resonance case denoted by a dotted curve ($\Delta m = 0$). We note that, as expected, the results strongly depend on the resolution of muon momenta determined by detectors.⁴

In order to assess the minimal luminosity to exclude or discover such a degenerate-scalar scenario, we perform tests of significance with the χ^2 function defined as

$$\chi^2 = \sum_{i=1}^{N} \frac{(n^i - n_{\rm SM}^i)^2}{n_{\rm SM}^i},\tag{29}$$

where n^i is the number of events in the *i*-th bin expected in our pseudoscalar DM model, and $n_{\rm SM}^i$ is the corresponding prediction in the SM. As the background in the recoil mass distribution is estimated well in ref. [17], we simply take the SM Higgs signal as our zero hypothesis. We fix the total number of events at a certain integrated luminosity by the total cross section 10 fb $(=\sigma(e^+e^-\to hZ)\times B(Z\to\mu^+\mu^-))$ for $m_h=125$ GeV at $\sqrt{s}=250$ GeV with the planned beam polarization $P(e^-,e^+)=(-0.8,0.3)$ [35]. We require at least ten events in each bin to count as the degree of freedom for the χ^2 calculation in eq. (29).

⁴In the early stage of this work, we performed two detector simulations, SiD and ILD, implemented as a DELPHES detector card in the previous ILC study [44]. The resolution of the recoil mass spectrum, i.e. the muon resolution, for SiD (ILD) is slightly worse (better) than that for the generic ILC detector.

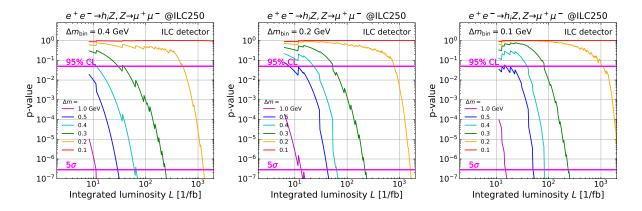


Figure 8: p-value for the distinction of the degenerate mass spectra as a function of the integrated luminosity for various Δm with the generic ILC detector. From the left to right panels, the size of bins in the 120–130 GeV range is taken as 0.4, 0.2, and 0.1 GeV, respectively.

Figure 8 (left) shows p-value calculated from the χ^2 for the distinction of the degenerate mass spectra of various Δm as a function of the integrated luminosity L up to 2 ab⁻¹ planned at the ILC250, where we take N=25 bins in the 120–130 GeV range, i.e. $\Delta m_{\rm bin}=0.4$ GeV. We find that, e.g. the scenario with $\Delta m < 0.3$ GeV is excluded (discovered) with $L \sim 30$ fb⁻¹(240 fb⁻¹), while that with $\Delta m < 0.2$ GeV is $L \sim 520$ fb⁻¹(1300 fb⁻¹).

We also investigate the effect of the bin size on the distinction; from the left to right panels, we take the number of bins in the 120–130 GeV range as N=25, 50 and 100, i.e. $\Delta m_{\rm bin}=0.4$, 0.2, 0.1 GeV, respectively. Even for $\Delta m_{\rm bin}>\Delta m$, we expect a sensitivity to exclude or discover the degenerate-scalar scenario within the planned integrated luminosity 2 ab⁻¹ if $\Delta m>0.2$ GeV. A better sensitivity can be expected with more optimized analyses, and more dedicated studies such as including the background and the systematic errors should be reported elsewhere.

5 Summary

In this paper, we have studied a pseudoscalar DM model arising from the CxSM. The scalar potential we adopted in our study is most general and renormalizable, in which the global symmetry is softly broken by the operators up to the mass dimension two so that it is not suffered from the domain-wall problem as different from the minimal pseudo Nambu–Goldstone DM model. We showed that the DM–nucleon scattering amplitudes mediated by two scalar particles h_1 and h_2 are cancelled when the masses of two scalars are degenerate, and investigated the allowed model parameter space of the degenerate scenario under the direct detection experiments and the measurements of the relic density of the DM.

In addition, we discussed a possibility to verify such a degenerate-scalar scenario by using the recoil mass technique at the ILC. The recoil mass is independent of how the degenerate scalars decay, and hence the analysis is independent of the mass hierarchy between the DM and the degenerate scalars in the model. We found that a pair of states separated by 0.2 GeV can be distinguished from the single SM-like Higgs state at 5σ with integrated luminosity of 2 ab⁻¹.

Finally, we briefly mention constraints on the degenerate scalar scenario from so-called indirect detection experiments, which restrict the annihilation processes of the DM. We expect that the degenerate scalars suppress the annihilation rates of the DM pair to fermions or gauge bosons owing to the cancellation mechanism so that these processes are not severely constrained from the indirect detection experiments. This consequence is different from a typical Higgs portal DM model (e.g., [45]), which does not have such a cancellation mechanism. In the degenerate scenario, as is mentioned in Sec. 3, the DM annihilation to scalar pairs, $\chi\chi \to h_i h_j$, is not suppressed. Therefore, the indirect detection experiments might give some constraints on the model parameter space, which will be reported elsewhere.

Acknowledgments

We would like to thank Federico Ambrogi, Chiara Arina, Jan Heisig and Olivier Mattelaer for their valuable help with MADDM and Takanori Kono for many helpful discussions. We also thank Keisuke Fujii for useful information on the ILC. The work of G.C.C is supported in part by Grants-in-Aid for Scientific Research from the Japan Society for the Promotion of Science (No.16K05314). The work of K.M. is supported in part by JSPS KAKENHI Grant No. 18K03648, 20H05239 and 21H01077.

References

- [1] Planck collaboration, N. Aghanim et al., *Planck 2018 results. VI. Cosmological parameters*, *Astron. Astrophys.* **641** (2020) A6, [1807.06209].
- [2] XENON collaboration, E. Aprile et al., Dark Matter Search Results from a One Ton-Year Exposure of XENON1T, Phys. Rev. Lett. 121 (2018) 111302, [1805.12562].
- [3] S. Ipek, D. McKeen and A. E. Nelson, A Renormalizable Model for the Galactic Center Gamma Ray Excess from Dark Matter Annihilation, Phys. Rev. D 90 (2014) 055021, [1404.3716].
- [4] M. Escudero, A. Berlin, D. Hooper and M.-X. Lin, Toward (Finally!) Ruling Out Z and Higgs Mediated Dark Matter Models, JCAP 12 (2016) 029, [1609.09079].
- [5] T. Abe, M. Fujiwara and J. Hisano, Loop corrections to dark matter direct detection in a pseudoscalar mediator dark matter model, JHEP 02 (2019) 028, [1810.01039].
- [6] C. Gross, O. Lebedev and T. Toma, Cancellation Mechanism for Dark-Matter-Nucleon Interaction, Phys. Rev. Lett. 119 (2017) 191801, [1708.02253].

- [7] V. Barger, P. Langacker, M. McCaskey, M. Ramsey-Musolf and G. Shaughnessy, Complex Singlet Extension of the Standard Model, Phys. Rev. D 79 (2009) 015018, [0811.0393].
- [8] D. Azevedo, M. Duch, B. Grzadkowski, D. Huang, M. Iglicki and R. Santos, Testing scalar versus vector dark matter, Phys. Rev. D 99 (2019) 015017, [1808.01598].
- [9] D. Azevedo, M. Duch, B. Grzadkowski, D. Huang, M. Iglicki and R. Santos, One-loop contribution to dark-matter-nucleon scattering in the pseudo-scalar dark matter model, JHEP 01 (2019) 138, [1810.06105].
- [10] K. Ishiwata and T. Toma, Probing pseudo Nambu-Goldstone boson dark matter at loop level, JHEP 12 (2018) 089, [1810.08139].
- [11] K. Huitu, N. Koivunen, O. Lebedev, S. Mondal and T. Toma, Probing pseudo-Goldstone dark matter at the LHC, Phys. Rev. D 100 (2019) 015009, [1812.05952].
- [12] T. Alanne, M. Heikinheimo, V. Keus, N. Koivunen and K. Tuominen, *Direct and indirect probes of Goldstone dark matter*, *Phys. Rev. D* **99** (2019) 075028, [1812.05996].
- [13] J. M. Cline and T. Toma, Pseudo-Goldstone dark matter confronts cosmic ray and collider anomalies, Phys. Rev. D 100 (2019) 035023, [1906.02175].
- [14] C. Arina, A. Beniwal, C. Degrande, J. Heisig and A. Scaffidi, Global fit of pseudo-Nambu-Goldstone Dark Matter, JHEP 04 (2020) 015, [1912.04008].
- [15] S. Glaus, M. Mühlleitner, J. Müller, S. Patel, T. Römer and R. Santos, Electroweak Corrections in a Pseudo-Nambu Goldstone Dark Matter Model Revisited, JHEP 12 (2020) 034, [2008.12985].
- [16] Y. Zeldovich, I. Kobzarev and L. Okun, Cosmological Consequences of the Spontaneous Breakdown of Discrete Symmetry, Zh. Eksp. Teor. Fiz. 67 (1974) 3-11.
- [17] J. Yan, S. Watanuki, K. Fujii, A. Ishikawa, D. Jeans, J. Strube et al., Measurement of the Higgs boson mass and $e^+e^- \to ZH$ cross section using $Z \to \mu^+\mu^-$ and $Z \to e^+e^-$ at the ILC, Phys. Rev. D 94 (2016) 113002, [1604.07524].
- [18] T. Alanne, N. Benincasa, M. Heikinheimo, K. Kannike, V. Keus, N. Koivunen et al., Pseudo-Goldstone dark matter: gravitational waves and direct-detection blind spots, JHEP 10 (2020) 080, [2008.09605].
- [19] C.-Y. Chen, S. Dawson and I. Lewis, Exploring resonant di-Higgs boson production in the Higgs singlet model, Phys. Rev. D 91 (2015) 035015, [1410.5488].

- [20] C. Degrande, C. Duhr, B. Fuks, D. Grellscheid, O. Mattelaer and T. Reiter, UFO The Universal FeynRules Output, Comput. Phys. Commun. 183 (2012) 1201–1214, [1108.2040].
- [21] A. Alloul, N. D. Christensen, C. Degrande, C. Duhr and B. Fuks, FeynRules 2.0 A complete toolbox for tree-level phenomenology, Comput. Phys. Commun. 185 (2014) 2250–2300, [1310.1921].
- [22] M. Backovic, K. Kong and M. McCaskey, MadDM v.1.0: Computation of Dark Matter Relic Abundance Using MadGraph5, Physics of the Dark Universe 5-6 (2014) 18–28, [1308.4955].
- [23] M. Backović, A. Martini, O. Mattelaer, K. Kong and G. Mohlabeng, Direct Detection of Dark Matter with MadDM v.2.0, Phys. Dark Univ. 9-10 (5, 2015) 37-50, [1505.04190].
- [24] F. Ambrogi, C. Arina, M. Backovic, J. Heisig, F. Maltoni, L. Mantani et al., MadDM v.3.0: a Comprehensive Tool for Dark Matter Studies, Phys. Dark Univ. 24 (2019) 100249, [1804.00044].
- [25] J. Billard, L. Strigari and E. Figueroa-Feliciano, Implication of neutrino backgrounds on the reach of next generation dark matter direct detection experiments, Phys. Rev. D 89 (2014) 023524, [1307.5458].
- [26] G. Arcadi, A. Djouadi and M. Raidal, Dark Matter through the Higgs portal, Phys. Rept. 842 (2020) 1–180, [1903.03616].
- [27] The International Linear Collider Technical Design Report Volume 1: Executive Summary, 1306.6327.
- [28] CMS collaboration, V. Khachatryan et al., Observation of the Diphoton Decay of the Higgs Boson and Measurement of Its Properties, Eur. Phys. J. C 74 (2014) 3076, [1407.0558].
- [29] ATLAS collaboration, M. Aaboud et al., Measurement of the Higgs boson mass in the $H \to ZZ^* \to 4\ell$ and $H \to \gamma\gamma$ channels with $\sqrt{s} = 13$ TeV pp collisions using the ATLAS detector, Phys. Lett. B **784** (2018) 345–366, [1806.00242].
- [30] CMS collaboration, A. M. Sirunyan et al., A measurement of the Higgs boson mass in the diphoton decay channel, Phys. Lett. B 805 (2020) 135425, [2002.06398].
- [31] J. F. Gunion, Y. Jiang and S. Kraml, Diagnosing Degenerate Higgs Bosons at 125 GeV, Phys. Rev. Lett. 110 (2013) 051801, [1208.1817].

- [32] P. Ferreira, R. Santos, H. E. Haber and J. P. Silva, Mass-degenerate Higgs bosons at 125 GeV in the two-Higgs-doublet model, Phys. Rev. D 87 (2013) 055009, [1211.3131].
- [33] T. Robens and T. Stefaniak, Status of the Higgs Singlet Extension of the Standard Model after LHC Run 1, Eur. Phys. J. C 75 (2015) 104, [1501.02234].
- [34] L. Bian, N. Chen, W. Su, Y. Wu and Y. Zhang, Future prospects of mass-degenerate Higgs bosons in the CP -conserving two-Higgs-doublet model, Phys. Rev. D 97 (2018) 115007, [1712.01299].
- [35] K. Fujii et al., Physics Case for the 250 GeV Stage of the International Linear Collider, 1710.07621.
- [36] J. Alwall, R. Frederix, S. Frixione, V. Hirschi, F. Maltoni, O. Mattelaer et al., The automated computation of tree-level and next-to-leading order differential cross sections, and their matching to parton shower simulations, JHEP 07 (2014) 079, [1405.0301].
- [37] T. Sjöstrand, S. Ask, J. R. Christiansen, R. Corke, N. Desai, P. Ilten et al., An introduction to PYTHIA 8.2, Comput. Phys. Commun. 191 (2015) 159–177, [1410.3012].
- [38] DELPHES 3 collaboration, J. de Favereau, C. Delaere, P. Demin, A. Giammanco, V. Lemaître, A. Mertens et al., DELPHES 3, A modular framework for fast simulation of a generic collider experiment, JHEP 02 (2014) 057, [1307.6346].
- [39] K. Fujii et al., ILC Study Questions for Snowmass 2021, 2007.03650.
- [40] ILCDelphes: Delphes model describing a parametrised generic ILC detector; http://ilcsnowmass.org, .
- [41] H. Abramowicz et al., The International Linear Collider Technical Design Report Volume 4: Detectors, 1306.6329.
- [42] H. Aihara et al., SiD Letter of Intent, 0911.0006.
- [43] LINEAR COLLIDER ILD CONCEPT GROUP collaboration, T. Abe et al., *The International Large Detector: Letter of Intent*, 1006.3396.
- [44] C. Potter, DSiD: a Delphes Detector for ILC Physics Studies, in International Workshop on Future Linear Colliders, 2, 2016, 1602.07748.
- [45] M. Duerr, P. Fileviez Pérez and J. Smirnov, Scalar Dark Matter: Direct vs. Indirect Detection, JHEP 06 (2016) 152, [1509.04282].