Amplitude analysis and branching-fraction measurement of $D_s^+ \to \pi^+ \pi^0 \eta'$

BESIII Collaboration

BESII

ABSTRACT: Using data collected with the BESIII detector in e^+e^- collisions at center-ofmass energies between 4.178 and 4.226 GeV and corresponding to 6.32 fb⁻¹ of integrated luminosity, we report the amplitude analysis and branching-fraction measurement of the $D_s^+ \to \pi^+ \pi^0 \eta'$ decay. We find that the dominant intermediate process is $D_s^+ \to \rho^+ \eta'$ and the significances of other resonant and nonresonant processes are all less than 3σ . The upper limits on the branching fractions of S-wave and P-wave nonresonant components are set to 0.10% and 0.74% at the 90% confidence level, respectively. In addition, the branching fraction of the $D_s^+ \to \pi^+ \pi^0 \eta'$ decay is measured to be $(6.15 \pm 0.25(\text{stat.}) \pm 0.18(\text{syst.}))\%$, which receives significant contribution only from $D_s^+ \to \rho^+ \eta'$ according to the amplitude analysis.

KEYWORDS: BESIII, charm physics, amplitude analysis

Contents

1	Int	roduction	1
2	Det	tector and data sets	3
3	Eve	ent selection	4
4	Am	aplitude analysis	5
	4.1	Further event selection	5
	4.2	Fit method	7
		4.2.1 Blatt-Weisskopf barrier factors	8
		4.2.2 Propagator	9
		4.2.3 Spin factors	9
	4.3	Fit results	10
	4.4	Systematic uncertainties for amplitude analysis	12
5	Bra	anching fraction measurement	13
6	Sur	nmary	18

1 Introduction

Hadronic decays of the D_s^{\pm} meson probe the interplay of short-distance weak-decay matrix elements and long distance QCD interactions. Measurements of the branching fractions (BFs) of these decays provide direct knowledge of the amplitudes and phases in the decay process [1–3]. In addition, an improved understanding of D_s^{\pm} decays is particularly valuable for studies of the B_s^0 meson, which mainly decays to final states involving D_s^{\pm} mesons [4].

There are two kinds of topological diagrams for $D_s^+ \to \rho^+ \eta'$, including tree (*T*)- and annihilation (*A*)-diagrams, as shown in Fig. 1 [5]. Based on reference [6], the topological amplitude (*A*) expressions of $D_s^+ \to \rho^+ \eta$, $D_s^+ \to \rho^+ \eta'$ and $D_s^+ \to \pi^+ \omega$ satisfy the sum rule:

$$\frac{1}{\sin\phi}\mathcal{A}(D_s^+ \to \pi^+\omega) = \frac{\cos\phi}{\sin\phi}\mathcal{A}(D_s^+ \to \rho^+\eta) + \mathcal{A}(D_s^+ \to \rho^+\eta').$$
(1.1)

Here, ϕ is the mixing angle between η and η' :

$$\begin{pmatrix} \eta \\ \eta' \end{pmatrix} = \begin{pmatrix} \cos \phi & -\sin \phi \\ \sin \phi & \cos \phi \end{pmatrix} \begin{pmatrix} \eta_q \\ \eta_s \end{pmatrix}, \tag{1.2}$$

where η_q and η_s are defined by $\eta_q = \frac{1}{\sqrt{2}}(u\overline{u} + d\overline{d})$ and $\eta_s = s\overline{s}$. Considering the BFs of $D_s^+ \to \pi^+ \omega$ and $D_s^+ \to \rho^+ \eta$ and noting a simple triangular inequality in Eq. (1.1), one

obtains the bounds $(2.19 \pm 0.27)\% < \mathcal{B}(D_s^+ \to \rho^+ \eta') < (4.51 \pm 0.38)\%$ [6]. The predictions of the BF of $D_s^+ \to \rho^+ \eta'$ from several theoretical approaches [7, 8] and the corresponding BFs from experimental measurements are shown in Table 1. The theoretical predictions for $\mathcal{B}(D_s^+ \to \rho^+ \eta')$ are lower than the experimental measurement by around 2σ as shown in Table 1. A possible way to reconcile the predictions with the measured values would be to take account of the QCD flavor-singlet hairpin contribution shown in Fig. 2 [5]. A more precise measurement of the BF of $D_s^+ \to \rho^+ \eta'$ will be very valuable in establishing whether indeed the existing predictions are incorrect.

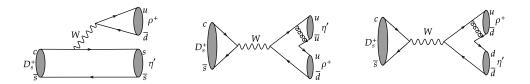


Figure 1. The T_P -diagram (left), A_V -diagram (middle) and A_P -diagram (right) for $D_s^+ \to \rho^+ \eta'$. The subscript P(V) implies a pseudoscalar (vector) meson.

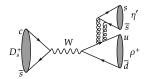


Figure 2. Hairpin-topological diagram for $D_s^+ \to \rho^+ \eta'$.

Table 1. $\mathcal{B}(D_s^+ \to \rho^+ \eta')$ from theoretical approaches and previous experimental measurements.

Decay		$\mathcal{B}(\%)$		
Theory	$D_s^+ o ho^+ \eta'$	3.0 ± 0.5 [7]	1.7 [8] 1.6 [8]	
	$D_s^+ \to \pi^+ \pi^0 \eta'$	$5.6\pm0.5\pm0.6$	CLEO [9]	
Experiment	$D_s^+ \to \rho^+ \eta'$	$5.8\pm1.4\pm0.4$		
Experiment	$D_s^+ \to \pi^+ \pi^0 \eta'$	< 5.1	BESIII [10]	
	(nonresonant)	(90% confidence level)		

Previously, BESIII reported the BF measurement of $D_s^+ \to \rho^+ \eta'$ performed through the process $e^+e^- \to D_s^+D_s^-$, with a 482 pb⁻¹ data sample collected at center-of-mass (C.M.) energy $\sqrt{s} = 4.009$ GeV and CLEO measured the BF of $D_s^+ \to \pi^+\pi^0\eta'$ using 586 pb⁻¹ of e^+e^- collisions recorded at C.M. energy $\sqrt{s} = 4.17$ GeV. In this paper, we perform the first amplitude analysis of $D_s^+ \to \pi^+\pi^0\eta'$ and improve the BF measurement of this decay via the process $e^+e^- \to D_s^{*\pm}D_s^{\mp}$ by using data samples corresponding to an integrated luminosity of 6.32 fb⁻¹ collected by the BESIII detector at C.M. energies $\sqrt{s} = 4.178 - 4.226$ GeV. Charge-conjugate states are implied throughout this paper.

2 Detector and data sets

The BESIII detector [11] records symmetric e^+e^- collisions provided by the BEPCII storage ring [12], which operates in the C.M. energy range from 2.00 to 4.95 GeV. BESIII has collected large data samples in this energy region [13]. The cylindrical core of the BESIII detector covers 93% of the full solid angle and consists of a helium-based multilayer drift chamber (MDC), a plastic scintillator time-of-flight system (TOF), and a CsI(Tl) electromagnetic calorimeter (EMC), which are all enclosed in a superconducting solenoidal magnet providing a 1.0 T magnetic field. The solenoid is supported by an octagonal flux-return yoke with resistive plate counter muon identification modules interleaved with steel. The charged-particle momentum resolution at 1 GeV/c is 0.5%, and the specific energy loss (dE/dx) resolution is 6% for electrons from Bhabha scattering. The EMC measures photon energies with a resolution of 2.5% (5%) at 1 GeV in the barrel (end-cap) region. The time resolution in the TOF barrel region is 68 ps, while that in the end-cap region is 110 ps. The end-cap TOF system was upgraded in 2015 using multi-gap resistive plate chamber technology, providing a time resolution of 60 ps [14–16].

The data samples used in this analysis are listed in Table 2 [17]. Since the cross section of $D_s^{\pm}D_s^{\mp}$ production in e^+e^- annihilation is about a factor of twenty larger than that of $D_s^{\pm}D_s^{-}$ [18] at C.M. energies $\sqrt{s} = 4.178 - 4.226$ GeV, and the $D_s^{\pm\pm}$ meson decays to γD_s^{\pm} with a dominant BF of $(93.5 \pm 0.7)\%$ [4], the signal events discussed in this paper are selected from the process $e^+e^- \rightarrow D_s^{\pm\pm}D_s^{\mp} \rightarrow \gamma D_s^{\pm}D_s^{\pm}$.

Table 2. The integrated luminosities (\mathcal{L}_{int}) and the requirements on M_{rec} for various C.M. energies. The definition of M_{rec} is given in Eq. (3.1). The first and second uncertainties are statistical and systematic, respectively.

$\sqrt{s} \; (\text{GeV})$	$\mathcal{L}_{int} (pb^{-1})$	$M_{ m rec}~({ m GeV}/c^2)$
4.178	$3189.0 \pm 0.2 \pm 31.9$	[2.050, 2.180]
4.189	$526.7 \pm 0.1 \pm 2.2$	[2.048, 2.190]
4.199	$526.0 \pm 0.1 \pm 2.1$	[2.046, 2.200]
4.209	$517.1 \pm 0.1 \pm 1.8$	[2.044, 2.210]
4.219	$514.6 \pm 0.1 \pm 1.8$	[2.042, 2.220]
4.226	$1056.4 {\pm} 0.1 {\pm} 7.0$	[2.040, 2.220]

Simulated data samples produced with a GEANT4-based [19] Monte Carlo (MC) package, which includes the geometric description of the BESIII detector and the detector response, are used to determine detection efficiencies and to estimate backgrounds. The simulation models the beam energy spread and initial-state radiation (ISR) in the $e^+e^$ annihilations with the generator KKMC [20, 21]. The inclusive MC sample includes the production of open-charm processes, the ISR production of vector charmonium(-like) states, and the continuum processes incorporated in KKMC. The known decay modes are modelled with EVTGEN [22, 23] using BFs taken from the Particle Data Group (PDG) [4], and the remaining unknown charmonium decays are modeled with LUNDCHARM [24–28]. Final-state radiation (FSR) from charged final state particles is incorporated using PHOTOS [29].

3 Event selection

The data samples were collected just above the $D_s^{*\pm}D_s^{\mp}$ threshold. The tag method [30] allows clean signal samples to be selected, providing an opportunity to perform amplitude analyses and to measure the absolute BFs of the hadronic D_s^+ meson decays. In the tag method, a single-tag (ST) candidate requires only one of the D_s^{\pm} mesons to be reconstructed via a hadronic decay; a double-tag (DT) candidate has both $D_s^+D_s^-$ mesons reconstructed via hadronic decays. The DT candidates are required to have the D_s^+ meson decaying to the signal mode $D_s^+ \to \pi^+\pi^0\eta'$ and the D_s^- meson decaying to twelve tag modes listed in Table 3.

Table 3. Requirements on the tagging D_s^- mass (M_{tag}) for various tag modes, where the η and η' subscripts denote the decay modes used to reconstruct these particles.

Tag mode	Mass window (GeV/c^2)
$D^s \to K^0_S K^-$	[1.948, 1.991]
$D^s \to K^+ K^- \pi^-$	[1.950, 1.986]
$D^s \to K^0_S K^- \pi^0$	[1.946, 1.987]
$D^s \to K^0_S K^- \pi^- \pi^+$	[1.958, 1.980]
$D^s\to K^0_S K^+\pi^-\pi^-$	[1.953, 1.983]
$D_s^- \to \pi^- \eta_{\gamma\gamma}$	[1.930, 2.000]
$D_s^- \to \pi^- \eta'_{\pi^+\pi^-\eta_{\gamma\gamma}}$	[1.940, 1.996]
$D^s \to K^-\pi^+\pi^-$	[1.953, 1.986]
$D^s \to K^- K^+ \pi^- \pi^0$	[1.947, 1.982]
$D_s^- \to \pi^-\pi^-\pi^+$	[1.952, 1.982]
$D_s^- \to \pi^- \eta_{\pi^+\pi^-\pi^0}$	[1.941, 1.990]
$D_s^- o \pi^- \eta'_{\gamma ho^0}$	[1.939, 1.992]

Charged tracks detected in the MDC are required to be within a polar angle (θ) range of $|\cos\theta| < 0.93$, where θ is defined with respect to the z-axis which is the symmetry axis of the MDC. For charged tracks not originating from K_S^0 decays, the distance of closest approach to the interaction point is required to be less than 10 cm along the beam direction and less than 1 cm in the plane perpendicular to the beam. Particle identification (PID) for charged tracks combines measurements of the dE/dx in the MDC and the flight time in the TOF to form a probability $\mathcal{L}(h)$ ($h = p, K, \pi$) for each hadron h hypothesis. Charged kaons and pions are identified by comparing the probability for the two hypotheses, $\mathcal{L}(K) > \mathcal{L}(\pi)$ and $\mathcal{L}(\pi) > \mathcal{L}(K)$, respectively.

The K_S^0 candidates are selected by looping over all pairs of tracks with opposite charges, whose distances to the interaction point along the beam direction are within 20 cm. These two tracks are assumed to be pions without PID applied. A primary vertex and a secondary vertex are reconstructed and the decay length between the two vertexes is required to be greater than twice its uncertainty. This requirement is not applied for the $D_s^- \to K_S^0 K^$ decay due to the low combinatorial background. Candidate K_S^0 particles are required to have the vertex fit and an invariant mass of the $\pi^+\pi^-$ pair $(M_{\pi^+\pi^-})$ in the range [0.487, 0.511] GeV/ c^2 . To prevent an event being doubly counted in the $D_s^- \to K_S^0 K^-$ and $D_s^- \to K^-\pi^+\pi^-$ selections, the value of $M_{\pi^+\pi^-}$ is required to be outside of the mass range [0.487, 0.511] GeV/ c^2 for $D_s^- \to K^-\pi^+\pi^-$ decay.

Photon candidates are identified using showers in the EMC. The deposited energy of each shower must be more than 25 MeV in the barrel region ($|\cos\theta| < 0.80$) and more than 50 MeV in the end cap region ($0.86 < |\cos\theta| < 0.92$). The opening angle between the position of each shower in the EMC and the closest extrapolated charged track must be greater than 10 degrees to exclude showers that originate from charged tracks. The difference between the EMC time and the event start time is required to be within [0, 700] ns to suppress electronic noise and showers unrelated to the event.

The π^0 (η) candidates are reconstructed through $\pi^0 \to \gamma\gamma$ ($\eta \to \gamma\gamma$) decays, with at least one photon falling in the barrel region. The invariant mass of the photon pair for π^0 and η candidates must be in the ranges [0.115, 0.150] GeV/ c^2 and [0.500, 0.570] GeV/ c^2 , respectively, which are about three times larger than the detector resolution. A kinematic fit that constrains the $\gamma\gamma$ invariant mass to the π^0 or η known mass [4] is performed to improve the mass resolution. The η candidates are also reconstructed through $\eta \to \pi^+\pi^-\pi^0$ and the invariant mass of $\pi^+\pi^-\pi^0$ are required to satisfy the range of [0.530, 0.560] GeV/ c^2 . The ρ^0 candidates are selected via the decay $\rho^0 \to \pi^+\pi^-$ with an invariant mass window [0.620, 0.920] GeV/ c^2 . The η' candidates are formed from the $\pi^+\pi^-\eta$ and $\gamma\rho^0$ combinations with an invariant mass within a range of [0.946, 0.970] GeV/ c^2 .

Twelve tag modes are reconstructed and the corresponding mass windows on the tagging D_s^- mass (M_{tag}) are listed in Table 3. The D_s^{\pm} candidates with M_{rec} lying within the mass windows listed in Table 2 are retained for further study. The quantity M_{rec} is the recoil mass of D_s^{\pm} and is defined as

$$M_{\rm rec} = \sqrt{\left(E_{\rm cm} - \sqrt{|\vec{p}_{D_s}|^2 + m_{D_s}^2}\right)^2 - |\vec{p}_{D_s}|^2} , \qquad (3.1)$$

where $E_{\rm cm}$ is the initial energy of the e^+e^- C.M. system, \vec{p}_{D_s} is the three-momentum of the D_s^{\pm} candidate in the e^+e^- C.M. frame, and m_{D_s} is the D_s^{\pm} known mass [4].

4 Amplitude analysis

4.1 Further event selection

The ST D_s^- mesons are reconstructed using the first eight hadronic decays as shown in Table 3 and the following selection criteria are further applied in order to obtain data samples with high purities for the amplitude analysis. The selection criteria discussed in

this section are not used in the BF measurement since the BF measurement is dominated by statistical uncertainty.

After a tag D_s^- is identified, the signal candidate is selected by requiring one η' candidate, one track identified as a charged pion and one π^0 candidate, where π^0 and η' candidates are selected by the same requirements described in section 3, but include the decay $\eta' \to \pi^+ \pi^- \eta$; $\eta \to \gamma \gamma$ only. Then, an nine-constraint (9C) kinematic fit is performed to the process $e^+e^- \to D_s^{*\pm}D_s^{\mp} \to \gamma D_s^+D_s^-$ assuming the D_s^- decays to one of the tag modes and the D_s^+ decays to the signal mode. Two hypotheses are considered: that the signal D_s^+ comes from a D_s^{*+} meson or the tag D_s^- comes from a D_s^{*-} meson. The invariant masses of $(\gamma \gamma)_{\pi^0}$, $(\gamma \gamma)_{\eta}$, $(\pi^+ \pi^0 \eta)_{\eta'}$, tag D_s^- , and $D_s^{*\pm}$ candidates are constrained to the corresponding known masses [4] and the constraints of four-momentum conservation in the e^+e^- C.M. system are also applied. The $D_s^{*\pm}D_s^{\mp}$ combination with the minimum χ^2_{9C} is chosen. In order to ensure that all candidates fall within the phase-space boundary, the constraint of the signal D_s^+ mass is added to the 9C kinematic fit and the updated four-momenta are used for the amplitude analysis.

To suppress background from fake η candidates, we check the invariant-mass distributions of the $\gamma\gamma$ combination ($M_{\text{recombined}}$) which can be with one photon from the signal η (η_{sig}) and the other photon from the signal π^0 , D_s^* or the η/π^0 on the tag side. Events with $|M_{\text{recombined}} - M_{\pi^0}| < 0.015 \text{ GeV}/c^2$ and $|M_{\text{recombined}} - M_{\pi^0}| < |M_{\eta_{\text{sig}}} - M_{\eta}|$ are rejected, where $M_{\eta_{\text{sig}}}$ is the invariant mass of the photon pair for η_{sig} candidates, while M_{π^0} and M_{η} are the π^0 and η known masses [4], respectively.

Figure 3 shows the fits to the invariant-mass distributions of the accepted signal D_s^+ candidates, $M_{\rm sig}$, for the data samples at $\sqrt{s} = 4.178 \cdot 4.226$ GeV. The signal is described by a MC-simulated shape convolved with a Gaussian resolution function, and the background is described by a linear function. Finally, a mass window, [1.92, 2.00] GeV/ c^2 , is applied on the signal D_s^+ candidates. A total of 411 events are retained for the amplitude analysis with a purity, $w_{\rm sig}$, of $(96.1 \pm 0.9)\%$.

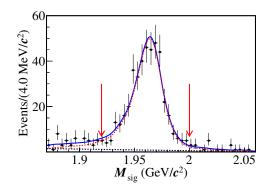


Figure 3. Fit to the M_{sig} distribution of the data samples at $\sqrt{s} = 4.178-4.226$ GeV. This plot is obtained using first eight tag modes in Table 3. The black points with error bars are data. The blue line is the total fit. The red and black dashed lines are the fitted signal and background, respectively. The pair of red arrows indicate the selected signal region.

4.2 Fit method

The composition of intermediate resonances in the decay $D_s^+ \to \pi^+ \pi^0 \eta'$ is determined by an unbinned maximum-likelihood fit to data. The likelihood function is constructed with a probability density function (PDF), which depends on the momenta of the three daughter particles. The amplitude of the n^{th} intermediate state (\mathcal{A}_n) is given by

$$\mathcal{A}_n = P_n S_n F_n^r F_n^{D_s}, \tag{4.1}$$

where S_n and $F_n^{r(D_s)}$ are the spin factor and the Blatt-Weisskopf barriers of the intermediate state (the D_s^{\pm} meson), respectively, and P_n is the propagator of the intermediate resonance.

The nonresonant amplitudes \mathcal{N}_L where L denotes the orbital angular momentum between the $\pi^+\pi^0$ system with L = 0 (S wave), 1 (P wave), 2 (D wave) are similar to \mathcal{A}_n in Eq. (4.1) but do not contain resonant propagator terms P_n :

$$\mathcal{N}_L = S_n F_n^r F_n^{D_s},\tag{4.2}$$

. 9

The total amplitude \mathcal{M} is then the coherent sum of the amplitudes of intermediate processes, $\mathcal{M} = \sum \rho_n e^{i\phi_n} \mathcal{A}_n + \sum \rho_L e^{i\phi_L} \mathcal{N}_L$, where the parameters ρ_n and ϕ_n are the magnitudes and phases of the n^{th} resonance, while ρ_L and ϕ_L correspond to the magnitudes and phases of the nonresonant contribution with angular momentum L.

The signal PDF $f_S(p_j)$ is written as

$$f_S(p_j) = \frac{\epsilon(p_j) |\mathcal{M}(p_j)|^2 R_3(p_j)}{\int \epsilon(p_j) |\mathcal{M}(p_j)|^2 R_3(p_j) dp_j},$$
(4.3)

where $\epsilon(p_j)$ is the detection efficiency parameterized in terms of the final four-momenta p_j . The index j refers to the different particles in the final states, and $R_3(p_j)$ is the standard element of three-body phase space. The normalization integral is determined by a MC integration,

$$\int \epsilon(p_j) \left| \mathcal{M}(p_j) \right|^2 R_3(p_j) \, dp_j \approx \frac{1}{N_{\rm MC}} \sum_k^{N_{\rm MC}} \frac{\left| \mathcal{M}(p_j^k) \right|^2}{\left| \mathcal{M}^g(p_j^k) \right|^2} \,, \tag{4.4}$$

where k is the index of the k^{th} event and N_{MC} is the number of the selected MC events. Here $\mathcal{M}^{g}(p_{j})$ is the PDF used to generate the MC samples in MC integration. To account for any bias caused by differences in tracking and PID efficiencies, and π^{0} and η reconstruction efficiencies between data and MC simulation, each MC event is weighted with a ratio, $\gamma_{\epsilon}(p)$, between the efficiency of data and MC simulation. Then the MC integral becomes

$$\int \epsilon(p_j) \left| \mathcal{M}(p_j) \right|^2 R_3(p_j) \, dp_j \approx \frac{1}{N_{\rm MC}} \sum_k^{N_{\rm MC}} \frac{\left| \mathcal{M}(p_j^k) \right|^2 \gamma_\epsilon(p_j^k)}{\left| \mathcal{M}^g(p_j^k) \right|^2} \,. \tag{4.5}$$

A signal-background combined PDF is introduced to account for the background in this analysis. The background PDF is given by

$$f_B(p_j) = \frac{B(p_j)R_3(p_j)}{\int B(p_j)R_3(p_j)\,dp_j}\,.$$
(4.6)

The background events in the signal region from the inclusive MC sample are used to model the corresponding background in data. This background description is validated by comparing the $M_{\pi^+\eta'}$, $M_{\pi^+\pi^0}$ and $M_{\pi^0\eta'}$ distributions of events outside the M_{sig} signal region between the data and the inclusive MC samples. The distributions of background events from the inclusive MC sample within and outside the M_{sig} signal region are also examined. They are found to be compatible within statistical uncertainties. The background shape $B(p_j)$ is a probability density function sampled from a multidimensional histogram by using RooHistPdf implemented in RooFit [31]. This background PDF is then added to the signal PDF incoherently and the combined PDF is written as

$$w_{\text{sig}}f_{S}(p_{j}) + (1 - w_{\text{sig}})f_{B}(p_{j}) = w_{\text{sig}}\frac{\epsilon(p_{j}) |\mathcal{M}(p_{j})|^{2} R_{3}(p_{j})}{\int \epsilon(p_{j}) |\mathcal{M}(p_{j})|^{2} R_{3}(p_{j}) dp_{j}} + (1 - w_{\text{sig}})\frac{B(p_{j})R_{3}(p_{j})}{\int B(p_{j})R_{3}(p_{j}) dp_{j}}.$$
(4.7)

A efficiency-corrected background shape, $B_{\epsilon}(p_j) \equiv B(p_j)/\epsilon(p_j)$ is introduced in order to factorize the $\epsilon(p_j)$ term out from the combined PDF. In this way, the $\epsilon(p_j)$ term, which is independent of the fitted variables, is regarded as a constant and can be dropped during the log-likelihood fit. As a consequence, the combined PDF becomes

$$w_{\text{sig}} f_{S}(p_{j}) + (1 - w_{\text{sig}}) f_{B}(p_{j}) \\= \epsilon(p_{j}) R_{3}(p_{j}) \left[\frac{w_{\text{sig}} |\mathcal{M}(p_{j})|^{2}}{\int \epsilon(p_{j}) |\mathcal{M}(p_{j})|^{2} R_{3}(p_{j}) dp_{j}} + \frac{(1 - w_{\text{sig}}) B_{\epsilon}(p_{j})}{\int \epsilon(p_{j}) R_{3}(p_{j}) dp_{j}} \right].$$
(4.8)

Next, the integration in the denominator of the background term can also be handled by the MC integration method in the same way as for the signal only sample:

$$\int \epsilon(p_j) B_{\epsilon}(p_j) R_3(p_j) \, dp_j \approx \frac{1}{N_{\rm MC}} \sum_{k}^{N_{\rm MC}} \frac{B_{\epsilon}(p_j^k)}{\left|\mathcal{M}^g(p_j^k)\right|^2} \,. \tag{4.9}$$

The final log-likelihood function is written as

$$\ln \mathcal{L} = \sum_{k}^{N_D} \ln \left[w_{\text{sig}} f_S(p_j^k) + (1 - w_{\text{sig}}) f_B(p_j^k) \right] , \qquad (4.10)$$

where N_D is the number of candidate events in data.

4.2.1 Blatt-Weisskopf barrier factors

For the process $a \to bc$, the Blatt-Weisskopf barrier $F_L(p_j)$ [32] is parameterized as a function of the angular momenta L and the momenta q of the daughter b or c in the rest system of a,

$$F_{L=0}(q) = 1,$$

$$F_{L=1}(q) = \sqrt{\frac{z_0^2 + 1}{z^2 + 1}},$$

$$F_{L=2}(q) = \sqrt{\frac{z_0^4 + 3z_0^2 + 9}{z^4 + 3z^2 + 9}},$$
(4.11)

where z = qR and $z_0 = q_0R$. Here q_0 represents the values of q, when the invariant mass is equal to the nominal mass of the resonance. The effective radius of the barrier R is fixed to 3.0 GeV⁻¹ for the intermediate resonances and 5.0 GeV⁻¹ for the D_s^+ meson.

4.2.2 Propagator

The intermediate resonances $a_0(1450)$, $a_2(1320)$, $\pi_1(1400)$ and $\pi_1(1600)$ are parameterized as relativistic Breit-Wigner functions,

$$P = \frac{1}{m_0^2 - s_a - im_0 \Gamma(m)},$$

$$\Gamma(m) = \Gamma_0 \left(\frac{q}{q_0}\right)^{2L+1} \left(\frac{m_0}{m}\right) \left(\frac{F_L(q)}{F_L(q_0)}\right)^2,$$
(4.12)

where s_a denotes the invariant-mass squared of the parent particle; m_0 and Γ_0 are the nominal mass and width of each intermediate resonance, respectively.

We parameterize the ρ^0 resonance by the Gounaris-Sakurai lineshape [33], which is given by

$$P_{\rm GS}(m) = \frac{1 + d\frac{\Gamma_0}{m_0}}{m_0^2 - m^2 + f(m) - im_0\Gamma(m)},$$
(4.13)

where

$$d = \frac{3m_{\pi}^2}{\pi q_0^2} \ln\left(\frac{m_0 + 2q_0}{2m_{\pi}}\right) + \frac{m_0}{2\pi q_0} - \frac{m_{\pi}^2 m_0}{\pi q_0^3}.$$
 (4.14)

The function f(m) is given by

$$f(m) = \Gamma_0 \frac{m_0^2}{q_0^3} \left[q^2 (h(m) - h(m_0)) + (m_0^2 - m^2) q_0^2 \left. \frac{dh}{d(m^2)} \right|_{m_0^2} \right], \qquad (4.15)$$

where

$$h(m) = \frac{2q}{\pi m} \ln\left(\frac{m+2q}{2m_{\pi}}\right) \tag{4.16}$$

and

$$\left. \frac{dh}{d(m^2)} \right|_{m_0^2} = h(m_0) \left[(8q_0^2)^{-1} - (2m_0^2)^{-1} \right] + (2\pi m_0^2)^{-1}.$$
(4.17)

4.2.3 Spin factors

The spin-projection operators are defined as [34]

$$P_{\mu\mu'}^{(1)}(a) = -g_{\mu\mu'} + \frac{p_{a,\mu}p_{a,\mu'}}{p_a^2},$$

$$P_{\mu\nu\mu'\nu'}^{(2)}(a) = \frac{1}{2} (P_{\mu\mu'}^{(1)}(a)P_{\nu\nu'}^{(1)}(a) + P_{\mu\nu'}^{(1)}(a)P_{\nu\mu'}^{(1)}(a))$$

$$-\frac{1}{3} P_{\mu\nu}^{(1)}(a)P_{\mu'\nu'}^{(1)}(a).$$
(4.18)

The quantities p_a , p_b , and p_c are the momenta of particles a, b, and c, respectively, and $r_a = p_b - p_c$. The covariant tensors are given by

$$\tilde{t}^{(1)}_{\mu}(a) = -P^{(1)}_{\mu\mu'}(a)r^{\mu'}_{a},
\tilde{t}^{(2)}_{\mu\nu}(a) = P^{(2)}_{\mu\nu\mu'\nu'}(a)r^{\mu'}_{a}r^{\nu'}_{a}.$$
(4.19)

The spin factors for S, P, and D wave decays are

$$S = 1, (S \text{ wave}), S = \tilde{T}^{(1)\mu} (D_s^{\pm}) \tilde{t}^{(1)}_{\mu} (a), (P \text{ wave}), S = \tilde{T}^{(2)\mu\nu} (D_s^{\pm}) \tilde{t}^{(2)}_{\mu\nu} (a), (D \text{ wave}), (4.20)$$

where the $\tilde{T}^{(l)}$ factors have the same definitions as $\tilde{t}^{(l)}$. The tensor describing the D_s^+ decay is denoted by \tilde{T} and that of the *a* decay is denoted by \tilde{t} .

4.3 Fit results

The Dalitz plots of $M_{\pi^+\pi^0}^2$ versus $M_{\eta'\pi^+}^2$ for the data samples and the signal MC samples generated based on the results of the amplitude analysis are shown in Fig. 4 (a) and Fig. 4 (b), respectively. One can see a clear ρ^+ resonance. Therefore we choose the $D_s^+ \to \rho^+ \eta'$ amplitude as a reference, and fix the magnitude and the phase of its amplitude to 1.0 and 0.0, respectively, while those of other amplitudes are floated. The masses and widths of all resonances are fixed to the corresponding PDG averages [4], and $w_{\rm sig}$ are fixed to the purities discussed in Sec. 4.1. Then we test other possible intermediate resonances, such as $\rho(1450)$, $a_0(1450)$, $\pi_1(1600)$, $a_2(1320)$, etc., by adding them one by one. We also examined the possible combinations of these intermediate resonances to check their significances, correlations and interferences. We use the difference of log-likelihoods of fits with and without these amplitudes to calculate the significance and find that in all cases these significances are less than three standard deviations. The significance of each intermediate resonance tested is listed in Table 4. Hence the final model consists only of the mode $D_s^+ \to \rho^+\eta'$. The mass projections of the fit results are shown in Fig. 5.

In addition, we also try including the S-wave and P-wave nonresonant components, which are denoted as $D_s^+ \to (\pi^+\pi^0)_S \eta'$ and $D_s^+ \to (\pi^+\pi^0)_P \eta'$, respectively. The significances of the nonresonant processes are both less than three standard deviations. For the BFs of nonresonant decays, we scan the magnitudes of the nonresonant decays to obtain the likelihood variation versus the expected BF as shown in Fig. 6. To take the uncertainty of total BF shown in Table 9 and systematic uncertainty of amplitude analysis listed in Table 5 into account, the likelihood is convolved with a Gaussian function with a width equal to the total systematic uncertainty. The total systematic uncertainties of S-wave and P-wave components are 2.9% and 4.4%, respectively. Finally, we obtain the upper limits $\mathcal{B}(D_s^+ \to (\pi^+\pi^0)_S \eta') < 0.10\%$ and $\mathcal{B}(D_s^+ \to (\pi^+\pi^0)_P \eta') < 0.74\%$ at the 90% confidence level.

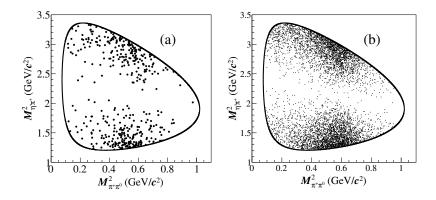


Figure 4. The Dalitz plots of $m_{\eta'\pi^+}^2$ versus $m_{\pi^+\pi^0}^2$ for (a) the data sample and (b) the signal MC samples generated based on the results of the amplitude analysis at $\sqrt{s} = 4.178 - 4.226$ GeV. The physical border is indicated by the black line.

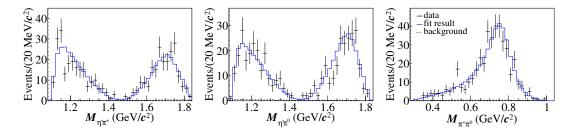


Figure 5. Projections on $M_{\eta'\pi^+}$ (left), $M_{\eta'\pi^0}$ (middle) and $M_{\pi^+\pi^0}$ (right) of the nominal fit. The data are represented by points with error bars, the fit results by the blue solid line, and the background events of signal-subtracted inclusive MC sample by the black dashed line.

Amplitude	significance (σ)
$D_s^+ \to \rho(1450)^+ \eta', \rho(1450)^+ \to \pi^+ \pi^0$	0.9
$D_s^+ \to a_0(1450)^+ \pi^0, a_0(1450)^+ \to \pi^+ \eta'$	2.4
$D_s^+ \to a_0(1450)^0 \pi^+, a_0(1450)^0 \to \pi^0 \eta'$	2.8
$D_s^+ \to \pi_1(1400)^+ \pi^0, \pi_1(1400)^+ \to \pi^+ \eta'$	0.5
$D_s^+ \to \pi_1(1400)^0 \pi^+, \pi_1(1400)^0 \to \pi^0 \eta'$	1.4
$D_s^+ \to \pi_1(1600)^+ \pi^0, \pi_1(1600)^+ \to \pi^+ \eta'$	2.7
$D_s^+ \to \pi_1(1600)^0 \pi^+, \pi_1(1600)^0 \to \pi^0 \eta'$	2.2
$D_s^+ \to a_2(1320)^+ \pi^0, a_2(1320)^+ \to \pi^+ \eta'$	0.3
$D_s^+ \to a_2(1320)^0 \pi^+, a_2(1320)^0 \to \pi^0 \eta'$	2.6

Table 4. Tested amplitudes, but not included in the nominal fit.

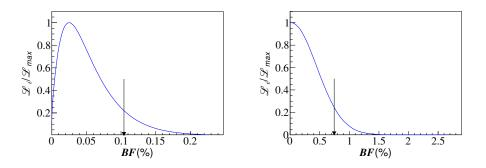


Figure 6. Likelihood versus the BF of $D_s^+ \to (\pi^+\pi^0)_S \eta'$ (left) and $D_s^+ \to (\pi^+\pi^0)_P \eta'$ (right). The result obtained with incorporating the systematic uncertainty is shown in blue curve. The \mathscr{L}_{max} denotes the maximum likelihood obtained from the fit. The black arrows show the results corresponding to the 90% confidence level.

4.4 Systematic uncertainties for amplitude analysis

The following four sources of potential bias are considered when assigning systematic uncertainties.

- i Resonance parameters. The uncertainties related to the fixed parameters in the amplitudes are estimated by varying the masse and width of the ρ^+ resonance by $\pm 1\sigma$ [4].
- ii The ρ^+ lineshape. The uncertainties related to the lineshape of the ρ^+ are estimated by using a Breit-Wigner function instead of the Gounaris-Sakurai description.
- iii R values. The radii of the nonresonant states and D_s^{\pm} mesons are varied within the range [2.0, 4.0] GeV⁻¹ for intermediate resonances and [4.0, 6.0] GeV⁻¹ for D_s^{\pm} mesons.
- iv Background estimation. The uncertainties associated with the background estimation are studied by varying the signal fraction, i.e. w_{sig} in Eq. (4.10), by its statistical uncertainty. The largest differences from the nominal results are assigned as the uncertainties. The other source of potential bias arise from the knowledge of the background distributions. An alternative MC-simulated shape is used where the relative fractions of backgrounds from $q\bar{q}$ and non- $D_s^{*\pm}D_s^{\mp}$ open charm are varied by the statistical uncertainties of their cross sections.
- v Detector effects. These effects are related to the efficiency difference between MC simulation and data caused by PID and tracking, reflected in the $\gamma_{\epsilon}(p)$ in Eq.(4.5). The uncertainties associated with $\gamma_{\epsilon}(p)$ are obtained by performing alternative amplitude analyses varying PID and tracking efficiencies according to their uncertainties. The systematic uncertainty from this source is found to be negligible.

The assigned systematic uncertainties on the fit fractions (FF) for the S-wave and P-wave nonresonant components are summarized in Table 5. The FF for the L-wave non-

resonant amplitude is defined as

$$FF_L = \frac{\sum^{N_{gen}} |\rho_L \mathcal{N}_L|^2}{\sum^{N_{gen}} |\mathcal{M}|^2}, \qquad (4.21)$$

where N_{gen} is the number of phase-space MC events at generator level. It involves the phase-space MC truth information without detector acceptance or resolution effects.

Source	Systematic Uncertainty $(\%)$		
Source	$D_s^+ \to (\pi^+ \pi^0)_S \eta'$	$D_s^+ \to (\pi^+ \pi^0)_P \eta'$	
Resonance parameters	< 0.1	< 0.1	
ρ^+ lineshape	< 0.1	< 0.1	
R values	0.1	3.3	
Background	0.2	0.1	
Total	0.2	3.3	

Table 5. Systematic uncertainties on FFs for S-wave and P-wave nonresonant components.

5 Branching fraction measurement

The ST D_s^- mesons are reconstructed through all twelve hadronic decays as shown in Table 3 and the selection criteria are the same as those described in Sec. 3 for the branching fraction measurement. In addition, all pions are required to have momenta greater than 100 MeV/c to remove soft pions from D^{*+} decays. The best tag candidate with $M_{\rm rec}$ closest to the $D_s^{*\pm}$ known mass [4] is chosen if there are multiple ST candidates. The data sets are organized into three sample groups, 4.178 GeV, 4.189-4.219 GeV, and 4.226 GeV, that were acquired during the same year under consistent running condition. The yields for various tag modes are obtained by fitting the corresponding M_{tag} distributions. As an example, the fits to the M_{tag} distributions of the accepted ST candidates from the data sample at $\sqrt{s} = 4.178$ GeV are shown in Fig. 7. In the fits, the signal is modeled by a MC-simulated shape convolved with a Gaussian function to account for differences in resolution between data and MC simulation. The background is described by a second-order Chebyshev polynomial. Inclusive MC studies show that there is no peaking background in any tag mode, except for $D^- \to K^0_S \pi^-$ and $D^-_s \to \eta \pi^+ \pi^- \pi^-$ faking the $D^-_s \to K^0_S K^-$ and $D_s^- \to \pi^- \eta'$ tags, respectively. Therefore, the MC-simulated shapes of these two peaking background sources are added to the background polynomial functions.

Once a tag mode is reconstructed, we select the signal decay $D_s^+ \to \pi^+ \pi^0 \eta'$. In the case of multiple candidates, the DT candidate with the average mass, $(M_{\text{sig}} + M_{\text{tag}})/2$, closest to the D_s^{\pm} nominal mass listed in the PDG [4] is retained.

To measure the BF, we employ the following equations:

$$N_{\rm tag}^{\rm ST} = 2N_{D_s^+ D_s^-} \mathcal{B}_{\rm tag} \epsilon_{\rm tag}^{\rm ST} \,, \tag{5.1}$$

$$N_{\rm tag,sig}^{\rm DT} = 2N_{D_s^+ D_s^-} \mathcal{B}_{\rm tag} \mathcal{B}_{\rm sig} \epsilon_{\rm tag,sig}^{\rm DT} , \qquad (5.2)$$

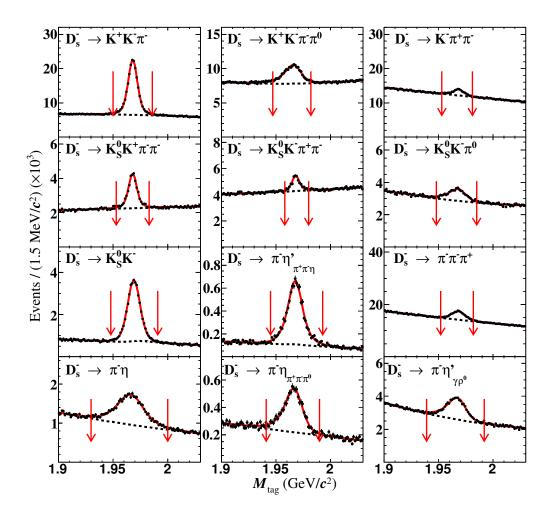


Figure 7. Fits to the M_{tag} distributions of the ST candidates from the data sample at \sqrt{s} = 4.178 GeV. The points with error bars are data, the red solid lines are the total fits, and the black dashed lines are background. The pairs of red arrows denote the signal regions.

where $N_{\text{tag}}^{\text{ST}}$ is the ST yield for the tag mode; $N_{\text{tag,sig}}^{\text{DT}}$ is the DT yield; $N_{D_s^+ D_s^-}$ is the total number of $D_s^{*\pm} D_s^{\mp}$ pairs produced from the e^+e^- collisions; \mathcal{B}_{tag} and \mathcal{B}_{sig} are the BFs of the tag and signal modes, respectively; $\epsilon_{\text{tag}}^{\text{ST}}$ is the ST efficiency to reconstruct the tag mode; and $\epsilon_{\text{tag,sig}}^{\text{DT}}$ is the DT efficiency to reconstruct both the tag and the signal decay modes. In the case of more than one tag mode and sample group,

$$N_{\text{total}}^{\text{DT}} = \Sigma_{\alpha,i} N_{\alpha,\text{sig},i}^{\text{DT}} = \mathcal{B}_{\text{sig}} \Sigma_{\alpha,i} 2 N_{D_s^+ D_s^-}^i \mathcal{B}_\alpha \epsilon_{\alpha,\text{sig},i}^{\text{DT}} , \qquad (5.3)$$

where α represents the tag mode in the *i*th sample group. By isolating \mathcal{B}_{sig} and replacing $N_{D_s^+D_s^-}$ shown in Eq. (5.1), we find

$$\mathcal{B}_{\text{sig}} = \frac{N_{\text{fitted}}^{\text{DT}} - N_{\text{peaking}}^{\text{DT}}}{\mathcal{B}_{\eta \to \gamma\gamma} \mathcal{B}_{\pi^0 \to \gamma\gamma} \mathcal{B}_{\eta' \to \pi^+ \pi^- \eta \sum_{\alpha, i} N_{\alpha, i}^{\text{ST}} \epsilon_{\alpha, \text{sig}, i}^{\text{DT}} / \epsilon_{\alpha, i}^{\text{ST}}},$$
(5.4)

where $N_{\alpha,i}^{\text{ST}}$ is obtained from the data sample, while $N_{\text{peaking}}^{\text{DT}}$, $\epsilon_{\alpha,\text{sig},i}^{\text{DT}}$ and $\epsilon_{\alpha,i}^{\text{ST}}$ are obtained from the inclusive MC sample. The $D_s^+ \to \pi^+ \pi^0 \eta'$ simulated sample is generated according to the results of the amplitude analysis. The BFs $\mathcal{B}_{\eta\to\gamma\gamma}$, $\mathcal{B}_{\pi^0\to\gamma\gamma}$ and $\mathcal{B}_{\eta'\to\pi^+\pi^-\eta}$ have been introduced to consider these sub-channels.

The $N_{\text{fitted}}^{\text{DT}}$ is obtained from the fit to the M_{sig} distribution of the selected $D_s^+ \to \pi^+ \pi^0 \eta'$ candidates. The fit result is shown in Fig. 8, where the signal shape is described by a MCsimulated shape convolved with a Gaussian function to account for differences in resolution between data and MC. The background shape is described by a MC-simulated shape which excludes peaking background from $D_s^+ \to \pi^+ \eta \omega_{\pi^+\pi^-\pi^0}$. The number of peaking background events, $N_{\text{peaking}}^{\text{DT}}$ is estimated from the inclusive MC sample. Thus, $N_{\text{fitted}}^{\text{DT}}$ and $N_{\text{peaking}}^{\text{DT}}$ are determined to be 837 ± 35 and 5 ± 1 , respectively. Tables 6 - 8 summarize the ST efficiencies, DT efficiencies, and ST yields in data samples at the C.M. energies $\sqrt{s} = 4.178 - 4.226$ GeV. Taking into account the differences in π^{\pm} tracking/PID efficiencies, π^0 and η reconstruction efficiencies between data and MC simulation, we determine the BF $\mathcal{B}(D_s^+ \to \pi^+\pi^0\eta') =$ $(6.15\pm0.25(\text{stat.})\pm0.18(\text{syst.}))\%$ according to Eq. (5.4).

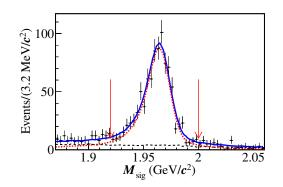


Figure 8. Fit to the M_{sig} distribution of the DT candidates from the data samples at $\sqrt{s} = 4.178$ -4.226 GeV. This plot is obtained using twelve tag modes in Table 3. The data are represented by points with error bars, the total fit by the blue solid line, and the fitted signal and the fitted background by the red dotted and the black dashed lines, respectively. The pair of red arrows indicate the signal region.

The following sources of the systematic uncertainties are taken into account for the BF measurement.

- The number of ST D_s^+ mesons. The systematic uncertainty due to the total yield of the ST D_s^- mesons is assigned to be 0.9% by taking into account the background fluctuation in the fit, and examining the changes of the fit yields by using alternative signal and background shapes.
- Background shape. The systematic uncertainty due to the MC-simulated background shape is studied by varying the relative fractions of the background from $q\bar{q}$ or non- $D_s^{*+}D_s^-$ open charm by the statistical uncertainties of their related cross sections. It is found that the uncertainty arising from this source is 0.1% which is small enough to be neglected.

Tag mode	$N_{ m ST}$	$\epsilon_{ST}(\%)$	$\epsilon_{DT}(\%)$
$D_s^- ightarrow K_S^0 K^-$	31941 ± 312	47.36 ± 0.07	6.30 ± 0.18
$D_s^- \to K^+ K^- \pi^-$	137240 ± 614	39.47 ± 0.03	5.08 ± 0.07
$D_s^- \to K_S^0 K^- \pi^0$	11385 ± 529	16.12 ± 0.11	2.19 ± 0.10
$D_s^- \to K_S^0 K^- \pi^- \pi^+$	8093 ± 326	20.40 ± 0.12	2.06 ± 0.13
$D^s \to K^0_S K^+ \pi^- \pi^-$	15719 ± 289	21.83 ± 0.06	2.50 ± 0.11
$D_s^- \to \pi^- \eta_{\gamma\gamma}$	17940 ± 402	43.58 ± 0.15	5.91 ± 0.21
$D_s^- \to \pi^- \eta'_{\pi^+\pi^-\eta_{\gamma\gamma}}$	7759 ± 141	19.12 ± 0.06	2.22 ± 0.13
$D_s^- \to K^- \pi^+ \pi^-$	17423 ± 666	47.46 ± 0.22	6.15 ± 0.21
$D^s \to K^- K^+ \pi^- \pi^0$	39306 ± 799	10.50 ± 0.03	1.30 ± 0.03
$D_s^- \to \pi^-\pi^-\pi^+$	37977 ± 859	51.43 ± 0.15	6.77 ± 0.17
$D_s^- \to \pi^- \eta_{\pi^+\pi^-\pi^0}$	5102 ± 172	20.85 ± 0.10	2.57 ± 0.19
$D_s^- \to \pi^- \eta'_{\gamma \rho^0}$	20580 ± 538	26.28 ± 0.10	3.79 ± 0.13

Table 6. The efficiencies and ST yields at $\sqrt{s} = 4.178$ GeV. The uncertainties are statistical.

Table 7. The efficiencies and ST yields at $\sqrt{s} = 4.189 - 4.219$ GeV. The uncertainties are statistical.

Tag mode	$N_{\rm ST}$	$\epsilon_{ST}(\%)$	$\epsilon_{DT}(\%)$
$D_s^- \to K_S^0 K^-$	18559 ± 261	47.26 ± 0.09	6.41 ± 0.23
$D^s \to K^+ K^- \pi^-$	81286 ± 505	39.32 ± 0.04	5.12 ± 0.09
$D_s^- \to K_S^0 K^- \pi^0$	6832 ± 457	15.71 ± 0.16	2.28 ± 0.14
$D_s^- \to K_S^0 K^- \pi^- \pi^+$	5269 ± 282	20.19 ± 0.17	2.13 ± 0.17
$D_s^- \to K_S^0 K^+ \pi^- \pi^-$	8948 ± 231	21.63 ± 0.09	2.48 ± 0.14
$D_s^- \to \pi^- \eta_{\gamma\gamma}$	10025 ± 339	43.00 ± 0.22	6.14 ± 0.28
$D_s^- \to \pi^- \eta'_{\pi^+\pi^-\eta_{\gamma\gamma}}$	4428 ± 111	19.00 ± 0.08	2.42 ± 0.18
$D_s^- \to K^- \pi^+ \pi^-$	10175 ± 448	47.19 ± 0.32	6.22 ± 0.28
$D^s \to K^- K^+ \pi^- \pi^0$	23311 ± 659	10.58 ± 0.05	1.24 ± 0.04
$D_s^- \to \pi^- \pi^- \pi^+$	21909 ± 776	50.35 ± 0.22	7.03 ± 0.23
$D_s^- \to \pi^- \eta_{\pi^+\pi^-\pi^0}$	3185 ± 146	20.79 ± 0.14	2.69 ± 0.25
$D^s \to \pi^- \eta'_{\gamma \rho^0}$	11937 ± 480	26.09 ± 0.14	3.33 ± 0.16

- π^+ tracking/PID efficiency. The tracking efficiency for π^+ mesons is studied with a $e^+e^- \rightarrow K^+K^-\pi^+\pi^-$ control sample. The data-MC tracking efficiency ratios for π^+ from D_s^+ is 1.000 ± 0.003 and that for π^+ (π^-) from η' are 0.988 ± 0.008 (0.983 ± 0.008). The PID efficiency for π^+ mesons is studied with $e^+e^- \rightarrow K^+K^-\pi^+\pi^-(\pi^0)$ and $e^+e^- \rightarrow \pi^+\pi^-\pi^+\pi^-(\pi^0)$ control samples. The data-MC PID efficiency ratios for π^+ from D_s^+ and π^\pm from η' are 0.996 ± 0.003 and 0.992 ± 0.002 , respectively. Thus, the systematic uncertainties associated with the total charged-particle tracking (PID) efficiency is determined to be 1.9% (0.7%).
- π^0 , η reconstruction. The systematic uncertainty associated with the π^0 reconstruction efficiency is investigated by using a control sample of the process $e^+e^- \rightarrow K^+K^-\pi^+\pi^-\pi^0$. The same selection criteria described in Sec. 3 are used to reconstruct

Tag mode	$N_{\rm ST}$	$\epsilon_{ST}(\%)$	$\epsilon_{DT}(\%)$
$D_s^- ightarrow K_S^0 K^-$	6582 ± 160	46.37 ± 0.16	6.41 ± 0.37
$D_s^- \to K^+ K^- \pi^-$	28439 ± 327	38.38 ± 0.07	5.07 ± 0.15
$D_s^- \to K_S^0 K^- \pi^0$	2227 ± 220	15.93 ± 0.29	1.89 ± 0.20
$D_s^- \to K_S^0 K^- \pi^- \pi^+$	1662 ± 217	19.50 ± 0.31	2.12 ± 0.27
$D^s \to K^0_S K^+ \pi^- \pi^-$	3263 ± 172	21.29 ± 0.15	2.46 ± 0.23
$D_s^- \to \pi^- \eta_{\gamma\gamma}$	3725 ± 252	41.83 ± 0.41	6.29 ± 0.47
$D_s^- \to \pi^- \eta'_{\pi^+\pi^-\eta_{\gamma\gamma}}$	1648 ± 74	18.56 ± 0.13	2.22 ± 0.28
$D_s^- \to K^- \pi^+ \pi^-$	4984 ± 458	45.66 ± 0.59	7.14 ± 0.50
$D^s \to K^- K^+ \pi^- \pi^0$	7785 ± 453	10.39 ± 0.09	1.39 ± 0.08
$D_s^- \to \pi^-\pi^-\pi^+$	7511 ± 393	49.32 ± 0.41	7.06 ± 0.37
$D_s^- \to \pi^- \eta_{\pi^+\pi^-\pi^0}$	1044 ± 78	20.31 ± 0.25	2.63 ± 0.40
$D_s^- \to \pi^- \eta'_{\gamma \rho^0}$	3813 ± 335	25.94 ± 0.27	3.83 ± 0.28

Table 8. The efficiencies and ST yields at $\sqrt{s} = 4.226$ GeV. The uncertainties are statistical.

the two kaons and the two pions. The recoiling mass distribution of $K^+K^-\pi^+\pi^-$ is fitted to obtain the total number of π^0 s and the π^0 selection is applied to determine the number of reconstructed π^0 mesons. The average ratio between data and MC efficiencies of π^0 reconstruction, weighted by the corresponding momentum spectra, is estimated to be 1.006 ± 0.009 . Similarly, the average ratio between data and MC efficiencies of η reconstruction is estimated to be 1.011 ± 0.010 . After correcting the efficiencies, the systematic uncertainties associated with reconstruction efficiencies are 0.9% for π^0 and 1.0% for η mesons.

- MC sample size. The uncertainty arising from the finite MC sample size is obtained by $\sqrt{\sum_{\alpha} (f_{\alpha} \frac{\delta_{\epsilon_{\alpha}}}{\epsilon_{\alpha}})^2}$, where f_{α} is the tag-yield fraction, and ϵ_{α} and $\delta_{\epsilon_{\alpha}}$ are the signal efficiency and the corresponding uncertainty of tag mode α , respectively.
- Amplitude model. The uncertainty from the amplitude model is estimated by varying the amplitude-model parameters. For the mass and width of ρ^+ resonance, we sample them with a Gaussian distribution in which the mean and width are set to the corresponding known value and uncertainty from PDG [4]. Meanwhile, we uniformly vary the effective radii of Blatt-Weisskopf Barrier within the range [2.0, 4.0] GeV/ c^{-1} for intermediate resonances and [4.0, 6.0] GeV/ c^{-1} for D_s mesons. The distribution of 600 efficiencies resulting from this variation is fitted by a Gaussian function and the fitted width divided by the mean value is taken as an uncertainty.
- Peaking background. The uncertainties caused by peaking background is studied by varying the BF of $D_s^+ \to \pi^+ \eta \omega_{\pi^+\pi^-\pi^0}$ from 0.85% to 1.39% based on the precision of the measured branching ratio [4]. The shift in DT yield is 0.2%, which is taken as the corresponding uncertainty.

All of the systematic uncertainties are summarized in Table 9. Adding them in quadrature gives a total systematic uncertainty in the BF measurement of 2.9%.

V	
Source	Uncertainty(%)
The number of ST D_s^+	0.9
Tracking	1.9
PID	0.7
π^0 reconstruction	0.9
η reconstruction	1.0
MC statistics	0.2
Amplitude model	0.4
Peaking background	0.2
BF of $\eta' \to \pi^+ \pi^- \eta$	1.2
BF of $\eta \to \gamma \gamma$	0.5
Total	2.9

Table 9. Systematic uncertainties in the BF measurement.

6 Summary

This paper presents the amplitude analysis of the decay $D_s^+ \to \pi^+ \pi^0 \eta'$ with 6.32 fb⁻¹ of e^+e^- collision data samples at $\sqrt{s} = 4.178 - 4.226$ GeV. The mode $D_s^+ \to \rho \eta'$ is found to be the main intermediate process contributing to this final state. In addition, we also report the upper limits of the BFs of S-wave and P-wave nonresonant components of $D_s^+ \to \pi^+ \pi^0 \eta'$ to be $\mathcal{B}(D_s^+ \to (\pi^+ \pi^0)_S \eta') < 0.10\%$ and $\mathcal{B}(D_s^+ \to (\pi^+ \pi^0)_P \eta') < 0.74\%$ at the 90% confidence level, respectively.

We also measure $\mathcal{B}(D_s^+ \to \pi^+ \pi^0 \eta') = (6.15 \pm 0.25 \pm 0.18)\%$ which is consistent within 1σ of the CLEO result $\mathcal{B}(D_s^+ \to \pi^+ \pi^0 \eta') = (5.6 \pm 0.5 \pm 0.6)\%$ but has a significantly improved precision. Furthermore, the branching fraction of the $D_s^+ \to \rho^+ \eta'$ decay is $(6.15 \pm 0.25(\text{stat.}) \pm 0.18(\text{syst.}))\%$ based on the amplitude analysis results. This result is more than 3σ above current theoretical predictions and suggests that other contributions, such as, QCD flavor-singlet hairpin amplitude [5], should be taken into account.

Acknowledgments

The BESIII collaboration thanks the staff of BEPCII and the IHEP computing center for their strong support. This work is supported in part by National Key Research and Development Program of China under Contracts Nos. 2020YFA0406400, 2020YFA0406300; National Natural Science Foundation of China (NSFC) under Contracts Nos. 11625523, 11635010, 11735014, 11775027, 11822506, 11835012, 11875054, 11935015, 11935016, 11935018, 11961141012, 12192260, 12192261, 12192262, 12192263, 12192264, 12192265; the Chinese Academy of Sciences (CAS) Large-Scale Scientific Facility Program; Joint Large-Scale Scientific Facility Funds of the NSFC and CAS under Contracts Nos. U1832204, U1732263, U1832207, U2032104; CAS Key Research Program of Frontier Sciences under Contracts Nos. QYZDJ-SSW-SLH003, QYZDJ-SSW-SLH040; 100 Talents Program of CAS; INPAC and Shanghai Key Laboratory for Particle Physics and Cosmology; ERC under Contract No. 758462; European Union Horizon 2020 research and innovation programme under Contract No. Marie Sklodowska-Curie grant agreement No 894790; German Research Foundation DFG under Contracts Nos. 443159800, Collaborative Research Center CRC 1044, FOR 2359, FOR 2359, GRK 214; Istituto Nazionale di Fisica Nucleare, Italy; Ministry of Development of Turkey under Contract No. DPT2006K-120470; National Science and Technology fund; Olle Engkvist Foundation under Contract No. 200-0605; STFC (United Kingdom); The Knut and Alice Wallenberg Foundation (Sweden) under Contract No. 2016.0157; The Royal Society, UK under Contracts Nos. DH140054, DH160214; The Swedish Research Council; U. S. Department of Energy under Contracts Nos. DE-FG02-05ER41374, DE-SC-0012069.

References

- B. Bhattacharya and J. L. Rosner, Decays of Charmed Mesons to PV Final States, Phys. Rev. D 79 (2009) 034016 [arXiv:0812.3167], [Erratum: Phys.Rev.D 81, 099903 (2010)].
- H.-Y. Cheng and C.-W. Chiang, Two-body hadronic charmed meson decays, Phys. Rev. D 81 (2010) 074021 [arXiv:1001.0987].
- [3] P. Bickert and S. Scherer, Two-photon decays and transition form factors of π^0 , η , and η' in large-N_c chiral perturbation theory, Phys. Rev. D **102** (2020) 074019 [arXiv:2005.08550].
- [4] PARTICLE DATA GROUP collaboration, *Review of Particle Physics*, *PTEP* **2020** (2020) 083C01.
- [5] H.-Y. Cheng and S. Oh, Flavor SU(3) symmetry and QCD factorization in $B \rightarrow PP$ and PV decays, JHEP **09** (2011) 024 [arXiv:1104.4144].
- [6] H.-Y. Cheng, C.-W. Chiang and A.-L. Kuo, Global analysis of two-body D→VP decays within the framework of flavor symmetry, Phys. Rev. D 93 (2016) 114010 [arXiv:1604.03761].
- [7] F.-S. Yu, X.-X. Wang and C.-D. Lu, Nonleptonic Two Body Decays of Charmed Mesons, Phys. Rev. D 84 (2011) 074019 [arXiv:1101.4714].
- [8] Q. Qin, H.-n. Li, C.-D. Lü and F.-S. Yu, Branching ratios and direct CP asymmetries in $D \rightarrow PV$ decays, Phys. Rev. D 89 (2014) 054006 [arXiv:1305.7021].
- CLEO collaboration, Improved Measurement of Absolute Hadronic Branching Fractions of the D⁺_s Meson, Phys. Rev. D 88 (2013) 032009 [arXiv:1306.5363].
- [10] BESIII collaboration, Measurement of the branching fractions of $D_s^+ \to \eta' X$ and $D_s^+ \to \eta' \rho^+$ in $e^+e^- \to D_s^+ D_s^-$, Phys. Lett. B **750** (2015) 466 [arXiv:1506.08952].
- [11] M. Ablikim, Z. An, J. Bai, N. Berger, J. Bian, X. Cai et al., Design and construction of the BESIII detector, Nucl. Instrum. Meth. A 614 (2010) 345.
- [12] C. Yu et al., BEPCII Performance and Beam Dynamics Studies on Luminosity, in Proc. of International Particle Accelerator Conference (IPAC'16), Busan, Korea, May 8-13, 2016, no. 7 in International Particle Accelerator Conference, (Geneva, Switzerland), pp. 1014–1018, JACoW, June, 2016, DOI.
- BESIII collaboration, Future physics programme of BESIII, Chin. Phys. C 44 (2020) 040001 [arXiv:1912.05983].

- [14] X. Li, Y. Sun, C. Li, Z. Liu, Y. Heng, M. Shao et al., Study of MRPC technology for BESIII endcap-TOF upgrade, Radiat. Detect. Technol. Methods 1 (2017) 13.
- [15] Y.-X. Guo, S.-S. Sun, F.-F. An, R.-X. Yang, M. Zhou, Z. Wu et al., The study of time calibration for upgraded end cap TOF of BESIII, Radiat. Detect. Technol. Methods 1 (2017) 15.
- [16] P. Cao, H. Chen, M. Chen, H. Dai, Y. Heng, X. Ji et al., Design and construction of the new besiii endcap time-of-flight system with mrpc technology, Nucl. Instrum. Meth. A 953 (2020) 163053.
- [17] BESIII collaboration, Measurement of the integrated luminosities at BESIII for data samples at collision energies around 4 GeV, submitted to Chin. Phys. C [arXiv:2203.03133].
- [18] CLEO collaboration, Measurement of charm production cross sections in e^+e^- annihilation at energies between 3.97 and 4.26 GeV, Phys. Rev. D 80 (2009) 072001.
- [19] GEANT4 collaboration, GEANT4 a simulation toolkit, Nucl. Instrum. Meth. A 506 (2003) 250.
- [20] S. Jadach, B. F. L. Ward and Z. Waş, Coherent exclusive exponentiation for precision monte carlo calculations, Phys. Rev. D 63 (2001) 113009.
- [21] S. Jadach, B. F. L. Ward and Z. Was, The Precision Monte Carlo event generator K K for two fermion final states in e+ e- collisions, Comput. Phys. Commun. 130 (2000) 260 [hep-ph/9912214].
- [22] D. Lange, The EvtGen particle decay simulation package, Nucl. Instrum. Meth. A 462 (2001) 152.
- [23] R.-G. Ping, Event generators at BESIII, Chin. Phys. C 32 (2008) 599.
- [24] H.-M. Hu, Hadronic fragmentation, Int. J. Mod. Phys. A 24S1 (2009) 103.
- [25] B. Andersson and H.-m. Hu, Few body states in Lund string fragmentation model, hep-ph/9910285.
- [26] H.-m. Hu and A. Tai, Production at intermediate-energies and Lund area law, eConf C010430 (2001) T24 [hep-ex/0106017].
- [27] J. C. Chen, G. S. Huang, X. R. Qi, D. H. Zhang and Y. S. Zhu, Event generator for J/ψ and $\psi(2S)$ decay, Phys. Rev. D 62 (2000) 034003.
- [28] R.-L. Yang, R.-G. Ping and H. Chen, Tuning and validation of the Lundcharm model with J/ψ decays, Chin. Phys. Lett. **31** (2014) 061301.
- [29] E. Richter-Was, QED bremsstrahlung in semileptonic B and leptonic τ decays, Phys. Lett. B 303 (1993) 163.
- [30] MARK-III collaboration, Direct Measurements of Charmed D Meson Hadronic Branching Fractions, Phys. Rev. Lett. 56 (1986) 2140.
- [31] W. Verkerke and D. P. Kirkby, *RooFit Users Manual v2.07.* 2006, http://roofit.sourceforge.net.
- [32] BESIII collaboration, Amplitude analysis and branching fraction measurement of $D_s^+ \to K^+ K^- \pi^+$, Phys. Rev. D 104 (2021) 012016.
- [33] G. J. Gounaris and J. J. Sakurai, Finite-width corrections to the vector-meson-dominance prediction for $\rho \rightarrow e^+e^-$, Phys. Rev. Lett. **21** (1968) 244.

[34] B. S. Zou and D. V. Bugg, Covariant tensor formalism for partial-wave analyses of ψ decay to mesons, Eur. Phys. J. A 16 (2003) 537.

The BESIII Collaboration

M. Ablikim¹, M. N. Achasov^{10,b}, P. Adlarson⁶⁷, S. Ahmed¹⁵, M. Albrecht⁴, R. Aliberti²⁸, A. Amoroso^{66A,66C}, M. R. An³², Q. An^{63,49}, X. H. Bai⁵⁷, Y. Bai⁴⁸, O. Bakina²⁹, R. Baldini Ferroli^{23A}, I. Balossino^{24A}, Y. Ban^{38,i}, K. Begzsuren²⁶, N. Berger²⁸, M. Bertani^{23A}, D. Bettoni^{24A}, F. Bianchi^{66A,66C}, J. Bloms⁶⁰, A. Bortone^{66A,66C}, I. Boyko²⁹, R. A. Briere⁵, H. Cai⁶⁸, X. Cai^{1,49}, A. Calcaterra^{23A}, G. F. Cao^{1,54}, N. Cao^{1,54}, S. A. Cetin^{53A}, J. F. Chang^{1,49}, W. L. Chang^{1,54}, G. Chelkov^{29,a}, D. Y. Chen⁶, G. Chen¹, H. S. Chen^{1,54}, M. L. Chen^{1,49}. S. J. Chen³⁵, X. R. Chen²⁵, Y. B. Chen^{1,49}, Z. J Chen^{20,j}, W. S. Cheng^{66C}, G. Cibinetto^{24A}, F. Cossio^{66C}, X. F. Cui³⁶, H. L. Dai^{1,49}, X. C. Dai^{1,54}, A. Dbeyssi¹⁵, R. E. de Boer⁴, D. Dedovich²⁹, Z. Y. Deng¹, A. Denig²⁸, I. Denysenko²⁹, M. Destefanis^{66A,66C}, F. De Mori^{66A,66C}, Y. Ding³³, C. Dong³⁶, J. Dong^{1,49}, L. Y. Dong^{1,54}, M. Y. Dong^{1,49,54}, X. Dong⁶⁸, S. X. Du⁷¹, Y. L. Fan⁶⁸, J. Fang^{1,49}, S. S. Fang^{1,54}, Y. Fang¹, R. Farinelli^{24A}, L. Fava^{66B,66C}, F. Feldbauer⁴, G. Felici^{23A}, C. Q. Feng^{63,49}, J. H. Feng⁵⁰, M. Fritsch⁴, C. D. Fu¹, Y. Gao^{38,i}, Y. Gao⁶⁴, Y. Gao^{63,49}, Y. G. Gao⁶, I. Garzia^{24A,24B}, P. T. Ge⁶⁸, C. Geng⁵⁰, E. M. Gersabeck⁵⁸, A Gilman⁶¹, K. Goetzen¹¹, L. Gong³³, W. X. Gong^{1,49}, W. Gradl²⁸, M. Greco^{66A,66C}, L. M. Gu³⁵, M. H. Gu^{1,49}, S. Gu², Y. T. Gu¹³, C. Y Guan^{1,54}, A. Q. Guo²², L. B. Guo³⁴, R. P. Guo⁴⁰, Y. P. Guo^{9,g}, A. Guskov^{29,a}, T. T. Han⁴¹, W. Y. Han³², X. Q. Hao¹⁶, F. A. Harris⁵⁶, K. L. He^{1,54}, F. H. Heinsius⁴, C. H. Heinz²⁸, T. Held⁴, Y. K. Heng^{1,49,54}, C. Herold⁵¹, M. Himmelreich^{11,e}, T. Holtmann⁴, G. Y. Hou^{1,54}, Y. R. Hou⁵⁴, Z. L. Hou¹, H. M. Hu^{1,54}, J. F. Hu^{47,k}, T. Hu^{1,49,54}, Y. Hu¹, G. S. Huang^{63,49}, L. Q. Huang⁶⁴, X. T. Huang⁴¹, Y. P. Huang¹, Z. Huang^{38,i}, T. Hussain⁶⁵, N Hüsken^{22,28}, W. Ikegami Andersson⁶⁷, W. Imoehl²², M. Irshad^{63,49}, S. Jaeger⁴, S. Janchiv²⁶, Q. Ji¹, Q. P. Ji¹⁶, X. B. Ji^{1,54}, X. L. Ji^{1,49}, Y. Y. Ji⁴¹, H. B. Jiang⁴¹, X. S. Jiang^{1,49,54}, J. B. Jiao⁴¹, Z. Jiao¹⁸, S. Jin³⁵, Y. Jin⁵⁷, M. Q. Jing^{1,54}, T. Johansson⁶⁷, N. Kalantar-Nayestanaki⁵⁵, X. S. Kang³³, R. Kappert⁵⁵, M. Kavatsyuk⁵⁵, B. C. Ke^{71,1}, I. K. Keshk⁴, A. Khoukaz⁶⁰, P. Kiese²⁸, R. Kiuchi¹, R. Kliemt¹¹, L. Koch³⁰, O. B. Kolcu^{53A,d}, B. Kopf⁴, M. Kuemmel⁴, M. Kuessner⁴, A. Kupsc⁶⁷, M. G. Kurth^{1,54}, W. Kühn³⁰, J. J. Lane⁵⁸, J. S. Lange³⁰, P. Larin¹⁵, A. Lavania²¹, L. Lavezzi^{66A,66C}, Z. H. Lei^{63,49}, H. Leithoff²⁸, M. Lellmann²⁸, T. Lenz²⁸, C. Li³⁹, C. H. Li³², Cheng Li^{63,49}, D. M. Li⁷¹, F. Li^{1,49}, G. Li¹, H. Li^{63,49}, H. Li⁴³, H. B. Li^{1,54}, H. J. Li¹⁶, J. L. Li⁴¹, J. Q. Li⁴, J. S. Li⁵⁰, Ke Li¹, L. K. Li¹, Lei Li³, P. R. Li^{31,l,m}, S. Y. Li⁵², W. D. Li^{1,54}, W. G. Li¹, X. H. Li^{63,49}, X. L. Li⁴¹, Xiaoyu Li^{1,54}, Z. Y. Li⁵⁰, H. Liang^{63,49}, H. Liang^{1,54}, H. Liang²⁷, Y. F. Liang⁴⁵, Y. T. Liang²⁵, G. R. Liao¹², L. Z. Liao^{1,54}, J. Libby²¹, C. X. Lin⁵⁰, B. J. Liu¹, C. X. Liu¹, D. Liu^{63,49}, F. H. Liu⁴⁴, Fang Liu¹, Feng Liu⁶, H. B. Liu¹³, H. M. Liu^{1,54}, Huanhuan Liu¹, Huihui Liu¹⁷, J. B. Liu^{63,49}, J. L. Liu⁶⁴, J. Y. Liu^{1,54}, K. Liu¹, K. Y. Liu³³, L. Liu^{63,49}, M. H. Liu^{9,g}, P. L. Liu¹, Q. Liu⁶⁸, Q. Liu⁵⁴, S. B. Liu^{63,49}, Shuai Liu⁴⁶, T. Liu^{1,54}, W. M. Liu^{63,49}, X. Liu^{31,l,m}, Y. Liu^{31,l,m}, Y. B. Liu³⁶, Z. A. Liu^{1,49,54}, Z. Q. Liu⁴¹, X. C. Lou^{1,49,54}, F. X. Lu⁵⁰, H. J. Lu¹⁸, J. D. Lu^{1,54}, J. G. Lu^{1,49}, X. L. Lu¹, Y. Lu¹, Y. P. Lu^{1,49}, C. L. Luo³⁴, M. X. Luo⁷⁰, P. W. Luo⁵⁰, T. Luo^{9,g}, X. L. Luo^{1,49}, X. R. Lyu⁵⁴, F. C. Ma³³, H. L. Ma¹, L. L. Ma⁴¹, M. M. Ma^{1,54}, Q. M. Ma¹, R. Q. Ma^{1,54}, R. T. Ma⁵⁴, X. X. Ma^{1,54}, X. Y. Ma^{1,49}, F. E. Maas¹⁵, M. Maggiora^{66A,66C}, S. Maldaner⁴, S. Malde⁶¹, Q. A. Malik⁶⁵, A. Mangoni^{23B}, Y. J. Mao^{38,i}, Z. P. Mao¹, S. Marcello^{66A,66C}, Z. X. Meng⁵⁷, J. G. Messchendorp⁵⁵, G. Mezzadri^{24A}, T. J. Min³⁵, R. E. Mitchell²², X. H. Mo^{1,49,54},

Y. J. Mo⁶, N. Yu. Muchnoi^{10,b}, H. Muramatsu⁵⁹, S. Nakhoul^{11,e}, Y. Nefedov²⁹, F. Nerling^{11,e}, I. B. Nikolaev^{10,b}, Z. Ning^{1,49}, S. Nisar^{8,h}, S. L. Olsen⁵⁴, Q. Ouyang^{1,49,54}, S. Pacetti^{23B,23C}, X. Pan^{9,g}, Y. Pan⁵⁸, A. Pathak¹, A. Pathak²⁷, P. Patteri^{23A}, M. Pelizaeus⁴, H. P. Peng^{63,49}, K. Peters^{11,e}, J. Pettersson⁶⁷, J. L. Ping³⁴, R. G. Ping^{1,54}, R. Poling⁵⁹, V. Prasad^{63,49}, H. Qi^{63,49}, H. R. Qi⁵², K. H. Qi²⁵, M. Qi³⁵, T. Y. Qi⁹, S. Qian^{1,49}, W. B. Qian⁵⁴, Z. Qian⁵⁰, C. F. Qiao⁵⁴, L. Q. Qin¹², X. P. Qin⁹, X. S. Qin⁴¹, Z. H. Qin^{1,49}, J. F. Qiu¹, S. Q. Qu³⁶, K. H. Rashid⁶⁵, K. Ravindran²¹, C. F. Redmer²⁸, A. Rivetti^{66C}, V. Rodin⁵⁵, M. Rolo^{66C}, G. Rong^{1,54}, Ch. Rosner¹⁵, M. Rump⁶⁰, H. S. Sang⁶³, A. Sarantsev^{29,c}, Y. Schelhaas²⁸, C. Schnier⁴, K. Schoenning⁶⁷, M. Scodeggio^{24A,24B}, D. C. Shan⁴⁶, W. Shan¹⁹, X. Y. Shan^{63,49}, M. Scodeggio^{24A,24B}, D. C. Shan⁴⁶, W. Shan¹⁹, X. Y. Shan^{63,49}, M. Scodeggio^{24A,24B}, D. C. Shan⁴⁶, W. Shan¹⁹, X. Y. Shan^{63,49}, M. Scodeggio^{24A,24B}, D. C. Shan⁴⁶, W. Shan¹⁹, X. Y. Shan^{63,49}, M. Scodeggio^{24A,24B}, D. C. Shan⁴⁶, W. Shan¹⁹, X. Y. Shan^{63,49}, M. Scodeggio^{24A,24B}, D. C. Shan⁴⁶, W. Shan¹⁹, X. Y. Shan^{63,49}, M. Scodeggio^{24A,24B}, D. C. Shan⁴⁶, W. Shan¹⁹, X. Y. Shan^{63,49}, M. Scodeggio^{24A,24B}, D. C. Shan⁴⁶, W. Shan¹⁹, X. Y. Shan^{63,49}, M. Scodeggio^{24A,24B}, D. Shan⁴⁶, W. Shan¹⁹, X. Y. Shan^{63,49}, M. Scodeggio^{24A,24B}, D. Scodeggio^{24A,24B}, D. Scodeggio^{24A,24B}, N. Scodeggio^{24A,2} J. F. Shangguan⁴⁶, M. Shao^{63,49}, C. P. Shen⁹, H. F. Shen^{1,54}, P. X. Shen³⁶, X. Y. Shen^{1,54}, H. C. Shi^{63,49}, R. S. Shi^{1,54}, X. Shi^{1,49}, X. D Shi^{63,49}, J. J. Song⁴¹, W. M. Song^{27,1}, Y. X. Song^{38,i}, S. Sosio^{66A,66C}, S. Spataro^{66A,66C}, K. X. Su⁶⁸, P. P. Su⁴⁶, F. F. Sui⁴¹, G. X. Sun¹, H. K. Sun¹, J. F. Sun¹⁶, L. Sun⁶⁸, S. S. Sun^{1,54}, T. Sun^{1,54}, W. Y. Sun³⁴, W. Y. Sun²⁷, X Sun^{20,j}, Y. J. Sun^{63,49}, Y. K. Sun^{63,49}, Y. Z. Sun¹, Z. T. Sun¹, Y. H. Tan⁶⁸, Y. X. Tan^{63,49}, C. J. Tang⁴⁵, G. Y. Tang¹, J. Tang⁵⁰, J. X. Teng^{63,49}, V. Thoren⁶⁷, W. H. Tian⁴³, Y. T. Tian²⁵, I. Uman^{53B}, B. Wang¹, C. W. Wang³⁵, D. Y. Wang^{38,i}, H. J. Wang^{31,l,m}, H. P. Wang^{1,54}, K. Wang^{1,49}, L. L. Wang¹, M. Wang⁴¹, M. Z. Wang^{38,i}, Meng Wang^{1,54}, W. Wang⁵⁰, W. H. Wang⁶⁸, W. P. Wang^{63,49}, X. Wang^{38,i}, X. F. Wang^{31,l,m}, X. L. Wang^{9,g}, Y. Wang⁵⁰, Y. Wang^{63,49}, Y. D. Wang³⁷, Y. F. Wang^{1,49,54}, Y. Q. Wang¹, Y. Y. Wang^{31,l,m}, Z. Wang^{1,49}, Z. Y. Wang¹, Ziyi Wang⁵⁴, Zongyuan Wang^{1,54}, D. H. Wei¹², F. Weidner⁶⁰, S. P. Wen¹, D. J. White⁵⁸, U. Wiedner⁴, G. Wilkinson⁶¹, M. Wolke⁶⁷, L. Wollenberg⁴, J. F. Wu^{1,54}, L. H. Wu¹, L. J. Wu^{1,54}, X. Wu^{9,g}, Z. Wu^{1,49}, L. Xia^{63,49}, H. Xiao^{9,g}, S. Y. Xiao¹, Z. J. Xiao³⁴, X. H. Xie^{38,i}, Y. G. Xie^{1,49}, Y. H. Xie⁶, T. Y. Xing^{1,54}, G. F. Xu¹, Q. J. Xu¹⁴, W. Xu^{1,54}, X. P. Xu⁴⁶, Y. C. Xu⁵⁴, F. Yan^{9,g}, L. Yan^{9,g}, W. B. Yan^{63,49} W. C. Yan⁷¹, Xu Yan⁴⁶, H. J. Yang^{42, f}, H. X. Yang¹, L. Yang⁴³, S. L. Yang⁵⁴, Y. X. Yang¹², Yifan Yang^{1,54}, Zhi Yang²⁵, M. Ye^{1,49}, M. H. Ye⁷, J. H. Yin¹, Z. Y. You⁵⁰, B. X. Yu^{1,49,54}, C. X. Yu³⁶, G. Yu^{1,54}, J. S. Yu^{20,j}, T. Yu⁶⁴, C. Z. Yuan^{1,54}, L. Yuan², X. Q. Yuan^{38,i}, Y. Yuan¹, Z. Y. Yuan⁵⁰, C. X. Yue³², A. A. Zafar⁶⁵, X. Zeng Zeng⁶, Y. Zeng^{20,j}, A. Q. Zhang¹, B. X. Zhang¹, Guangyi Zhang¹⁶, H. Zhang⁶³, H. H. Zhang²⁷, H. H. Zhang⁵⁰, H. Y. Zhang^{1,49}, J. J. Zhang⁴³, J. L. Zhang⁶⁹, J. Q. Zhang³⁴, J. W. Zhang^{1,49,54}, J. Y. Zhang¹, J. Z. Zhang^{1,54}, Jianyu Zhang^{1,54}, Jiawei Zhang^{1,54}, L. M. Zhang⁵², L. Q. Zhang⁵⁰, Lei Zhang³⁵, S. Zhang⁵⁰, S. F. Zhang³⁵, Shulei Zhang^{20,j}, X. D. Zhang³⁷, X. Y. Zhang⁴¹, Y. Zhang⁶¹, Y. T. Zhang⁷¹, Y. H. Zhang^{1,49}, Yan Zhang^{63,49}, Yao Zhang¹, Z. H. Zhang⁶, Z. Y. Zhang⁶⁸, G. Zhao¹, J. Zhao³², J. Y. Zhao^{1,54}, J. Z. Zhao^{1,49}, Lei Zhao^{63,49}, Ling Zhao¹, M. G. Zhao³⁶, Q. Zhao¹, S. J. Zhao⁷¹, Y. B. Zhao^{1,49}, Y. X. Zhao²⁵, Z. G. Zhao^{63,49}, A. Zhemchugov^{29,a}, B. Zheng⁶⁴, J. P. Zheng^{1,49}, Y. Zheng^{38,i}, Y. H. Zheng⁵⁴, B. Zhong³⁴, C. Zhong⁶⁴, L. P. Zhou^{1,54}, Q. Zhou^{1,54}, X. Zhou⁶⁸, X. K. Zhou⁵⁴, X. R. Zhou^{63,49}, X. Y. Zhou³², A. N. Zhu^{1,54}, J. Zhu³⁶, K. Zhu¹, K. J. Zhu^{1,49,54}, S. H. Zhu⁶², T. J. Zhu⁶⁹, W. J. Zhu^{9,g}, W. J. Zhu³⁶, X. Y. Zhu¹⁶, Y. C. Zhu^{63,49}, Z. A. Zhu^{1,54}, B. S. Zou¹, J. H. Zou¹ ¹ Institute of High Energy Physics, Beijing 100049, People's Republic of China

² Beihang University, Beijing 100191, People's Republic of China

³ Beijing Institute of Petrochemical Technology, Beijing 102617, People's Republic of China

⁴ Bochum Ruhr-University, D-44780 Bochum, Germany

⁵ Carnegie Mellon University, Pittsburgh, Pennsylvania 15213, USA

⁶ Central China Normal University, Wuhan 430079, People's Republic of China

⁷ China Center of Advanced Science and Technology, Beijing 100190, People's Republic of China

⁸ COMSATS University Islamabad, Lahore Campus, Defence Road, Off Raiwind Road, 54000 Lahore, Pakistan

⁹ Fudan University, Shanghai 200443, People's Republic of China

¹⁰ G.I. Budker Institute of Nuclear Physics SB RAS (BINP), Novosibirsk 630090, Russia

- ¹¹ GSI Helmholtzcentre for Heavy Ion Research GmbH, D-64291 Darmstadt, Germany
- ¹² Guangxi Normal University, Guilin 541004, People's Republic of China
- ¹³ Guangxi University, Nanning 530004, People's Republic of China

¹⁴ Hangzhou Normal University, Hangzhou 310036, People's Republic of China

¹⁵ Helmholtz Institute Mainz, Staudinger Weg 18, D-55099 Mainz, Germany

¹⁶ Henan Normal University, Xinxiang 453007, People's Republic of China

¹⁷ Henan University of Science and Technology, Luoyang 471003, People's Republic of China

¹⁸ Huangshan College, Huangshan 245000, People's Republic of China

¹⁹ Hunan Normal University, Changsha 410081, People's Republic of China

²⁰ Hunan University, Changsha 410082, People's Republic of China

²¹ Indian Institute of Technology Madras, Chennai 600036, India

²² Indiana University, Bloomington, Indiana 47405, USA

²³ INFN Laboratori Nazionali di Frascati, (A)INFN Laboratori Nazionali di Frascati, I-

00044, Frascati, Italy; (B)INFN Sezione di Perugia, I-06100, Perugia, Italy; (C)University

of Perugia, I-06100, Perugia, Italy

²⁴ INFN Sezione di Ferrara, (A)INFN Sezione di Ferrara, I-44122, Ferrara, Italy; (B)University of Ferrara, I-44122, Ferrara, Italy

²⁵ Institute of Modern Physics, Lanzhou 730000, People's Republic of China

²⁶ Institute of Physics and Technology, Peace Ave. 54B, Ulaanbaatar 13330, Mongolia

²⁷ Jilin University, Changchun 130012, People's Republic of China

²⁸ Johannes Gutenberg University of Mainz, Johann-Joachim-Becher-Weg 45, D-55099 Mainz, Germany

²⁹ Joint Institute for Nuclear Research, 141980 Dubna, Moscow region, Russia

³⁰ Justus-Liebig-Universitaet Giessen, II. Physikalisches Institut, Heinrich-Buff-Ring 16,

D-35392 Giessen, Germany

³¹ Lanzhou University, Lanzhou 730000, People's Republic of China

³² Liaoning Normal University, Dalian 116029, People's Republic of China

³³ Liaoning University, Shenyang 110036, People's Republic of China

- ³⁴ Nanjing Normal University, Nanjing 210023, People's Republic of China
- ³⁵ Nanjing University, Nanjing 210093, People's Republic of China
- ³⁶ Nankai University, Tianjin 300071, People's Republic of China
- ³⁷ North China Electric Power University, Beijing 102206, People's Republic of China
- ³⁸ Peking University, Beijing 100871, People's Republic of China

- ³⁹ Qufu Normal University, Qufu 273165, People's Republic of China
- ⁴⁰ Shandong Normal University, Jinan 250014, People's Republic of China
- ⁴¹ Shandong University, Jinan 250100, People's Republic of China
- ⁴² Shanghai Jiao Tong University, Shanghai 200240, People's Republic of China
- ⁴³ Shanxi Normal University, Linfen 041004, People's Republic of China
- ⁴⁴ Shanxi University, Taiyuan 030006, People's Republic of China
- ⁴⁵ Sichuan University, Chengdu 610064, People's Republic of China
- ⁴⁶ Soochow University, Suzhou 215006, People's Republic of China
- ⁴⁷ South China Normal University, Guangzhou 510006, People's Republic of China
- ⁴⁸ Southeast University, Nanjing 211100, People's Republic of China
- ⁴⁹ State Key Laboratory of Particle Detection and Electronics, Beijing 100049, Hefei 230026, People's Republic of China
- ⁵⁰ Sun Yat-Sen University, Guangzhou 510275, People's Republic of China
- ⁵¹ Suranaree University of Technology, University Avenue 111, Nakhon Ratchasima 30000, Thailand
- ⁵² Tsinghua University, Beijing 100084, People's Republic of China
- ⁵³ Turkish Accelerator Center Particle Factory Group, (A)Istanbul Bilgi University, HEP

Res. Cent., 34060 Eyup, Istanbul, Turkey; (B)Near East University, Nicosia, North Cyprus, Mersin 10, Turkey

- ⁵⁴ University of Chinese Academy of Sciences, Beijing 100049, People's Republic of China
- ⁵⁵ University of Groningen, NL-9747 AA Groningen, The Netherlands
- ⁵⁶ University of Hawaii, Honolulu, Hawaii 96822, USA
- ⁵⁷ University of Jinan, Jinan 250022, People's Republic of China
- ⁵⁸ University of Manchester, Oxford Road, Manchester, M13 9PL, United Kingdom
- ⁵⁹ University of Minnesota, Minneapolis, Minnesota 55455, USA
- ⁶⁰ University of Muenster, Wilhelm-Klemm-Str. 9, 48149 Muenster, Germany
- ⁶¹ University of Oxford, Keble Rd, Oxford, UK OX13RH
- ⁶² University of Science and Technology Liaoning, Anshan 114051, People's Republic of China
- ⁶³ University of Science and Technology of China, Hefei 230026, People's Republic of China
- ⁶⁴ University of South China, Hengyang 421001, People's Republic of China
- ⁶⁵ University of the Punjab, Lahore-54590, Pakistan
- ⁶⁶ University of Turin and INFN, (A) University of Turin, I-10125, Turin, Italy; (B) University
- of Eastern Piedmont, I-15121, Alessandria, Italy; (C)INFN, I-10125, Turin, Italy
- ⁶⁷ Uppsala University, Box 516, SE-75120 Uppsala, Sweden
- ⁶⁸ Wuhan University, Wuhan 430072, People's Republic of China
- ⁶⁹ Xinyang Normal University, Xinyang 464000, People's Republic of China
- ⁷⁰ Zhejiang University, Hangzhou 310027, People's Republic of China
- ⁷¹ Zhengzhou University, Zhengzhou 450001, People's Republic of China
- ^a Also at the Moscow Institute of Physics and Technology, Moscow 141700, Russia
- ^b Also at the Novosibirsk State University, Novosibirsk, 630090, Russia
- ^c Also at the NRC "Kurchatov Institute", PNPI, 188300, Gatchina, Russia

^d Currently at Istanbul Arel University, 34295 Istanbul, Turkey

^e Also at Goethe University Frankfurt, 60323 Frankfurt am Main, Germany

^f Also at Key Laboratory for Particle Physics, Astrophysics and Cosmology, Ministry of Education; Shanghai Key Laboratory for Particle Physics and Cosmology; Institute of Nuclear and Particle Physics, Shanghai 200240, People's Republic of China

^g Also at Key Laboratory of Nuclear Physics and Ion-beam Application (MOE) and Institute of Modern Physics, Fudan University, Shanghai 200443, People's Republic of China

^h Also at Harvard University, Department of Physics, Cambridge, MA, 02138, USA

ⁱ Also at State Key Laboratory of Nuclear Physics and Technology, Peking University, Beijing 100871, People's Republic of China

^j Also at School of Physics and Electronics, Hunan University, Changsha 410082, China

^k Also at Guangdong Provincial Key Laboratory of Nuclear Science, Institute of Quantum Matter, South China Normal University, Guangzhou 510006, China

¹ Also at Frontiers Science Center for Rare Isotopes, Lanzhou University, Lanzhou 730000, People's Republic of China

^m Also at Lanzhou Center for Theoretical Physics, Lanzhou University, Lanzhou 730000, People's Republic of China