Probing the non-Abelian fusion of a pair of Majorana zero modes

Jing Bai,¹ Qiongyao Wang,¹ Luting Xu,¹ Wei Feng,^{1,*} and Xin-Qi Li^{2,1,†}

¹Center for Joint Quantum Studies and Department of Physics,

School of Science, Tianjin University, Tianjin 300072, China ²Center for Quantum Physics and Technologies, School of Physical Science

and Technology, Inner Mongolia University, Hohhot 010021, China

In this work we perform real time simulations for probing the non-Abelian fusion of a pair of Majorana zero modes (MZMs). The nontrivial fusion outcomes can be either a vacuum, or an unpaired fermion, which reflect the underlying non-Abelian statistics. The two possible outcomes can cause different charge variations in the nearby probing quantum dot (QD), while the charge occupation in the dot is detected by a quantum point contact. In particular, we find that gradual fusion and gradual coupling of the MZMs to the QD (in nearly adiabatic switching-on limit) provide a simpler detection scheme than sudden coupling after fusion to infer the coexistence of two fusion outcomes, by measuring the occupation probability of the QD. For the scheme of sudden coupling (after fusion), we propose and analyze continuous weak measurement for the quantum oscillations of the QD occupancy. From the power spectrum of the measurement currents, one can identify the characteristic frequencies and infer thus the coexistence of the fusion outcomes.

Introduction. — The nonlocal nature of the Majorana zero modes (MZMs) and non-Abelian statistics obeyed provide an elegant paradigm of topological quantum computation [1-6]. In the past decade, after great efforts, considerable progress has been achieved for realizing the MZMs in various experimental platforms. Yet, the main experimental evidences are largely associated with the zero-bias conductance peaks (see the recent review [7] and references therein), which cannot ultimately confirm the realization of MZMs (even a stable quantized conductance cannot also). Therefore, an essential milestone step is to identify the MZMs by probing the underlying non-Abelian statistics, via either braiding or fusion experiments.

Braiding MZMs in real space can result in quantum state evolution in the manifold of highly degenerate ground states [8–11], while fusing the MZMs can yield outcomes of either a vacuum, or an unpaired fermion (resulting in an extra charge) [12–17]. The latter is owing to the fact that the MZMs essentially realize "Ising" non-Abelian anyons, which obey a particularly simple fusion rule as [12, 13]

$$\gamma \times \gamma = I + \psi \,. \tag{1}$$

This means that a pair of MZMs can either annihilate or combine into a fermion ψ . These two "fusion channels" correspond to the regular fermion being empty or filled. The presence of multiple fusion channels is essentially related to non-Abelian statistics (actually is commonly used to define non-Abelian anyons). More specifically, there exist two types of fusion design [12, 13]. The "trivial" fusion corresponds to the fused pair of MZMs with a defined parity within the same pair. In this case, the outcome is deterministic: it leads to unchanged parity with no extra charge. Of more interest is the case of "nontrivial" fusion, where the fused pair of MZMs are from different pairs with parities (e.g. even parity) being de-

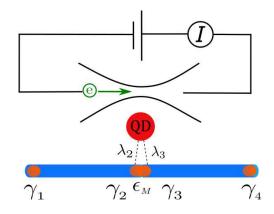


FIG. 1: Schematic setup of probing the non-Abelian fusion of a pair of MZMs, say, γ_2 and γ_3 , from different Majorana pairs with parities (e.g. even parity) being defined in advance. Based on the fusion rule $\gamma \times \gamma = I + \psi$, the fused MZMs would yield probabilistic outcomes of vacuum I and a regular fermion ψ . A quantum dot is introduced to couple to the fusing MZMs for probing the fusion outcomes, and a nearby point-contact detector is introduced to detect the charge occupation of the quantum dot.

fined in advance. In this case, the fusion yields probabilistic outcomes as shown above.

While directly probing non-Abelian statistics of MZMs is a milestone towards topological quantum computation, probing fusion should be simpler than demonstrating braiding [12, 13]. However, so far there is not yet report of nontrivial fusion experiment [14]. The basic idea of probing fusion is bringing a pair of MZMs together to remove energy degeneracy between the two possible outcomes of fusion (i.e., I and ψ), owing to overlap of the two MZMs. Then, a measurement to distinguish the fermion parity can reveal the stochastic result being I or ψ , with equal probability. This type of nontrivial fusion demonstration is actually equivalent to demonstrating the underlying non-Abelian statistics [12, 13].

In practice, demonstrating nontrivial fusion of MZMs should require preparation of initial pair states of MZMs with definite fermion parities and nonadiabatic moving when

^{*}Electronic address: fwphy@tju.edu.cn

[†]Electronic address: xinqi.li@tju.edu.cn

bringing the MZMs together to fuse. In this work, along the line proposed in Ref. [14] (as schematically shown here in Fig. 1), we consider fusing a pair of MZMs from two topological superconducting (TSC) wires (each wire accommodating two MZMs at the ends). This model setup can correspond to the platform of mini-gate controlled planar Josephson junctions [18, 19]. The two TSC segments can be formed from a single junction wire, by making them separated by a topologically trivial segment, via gating technology. A quantum dot is introduced to couple to the central part of the coupled wires, for use of probing the fusion outcomes when bringing the MZMs together to fuse at the central part. Moreover, a nearby pointcontact (PC) detector is introduced to detect the charge occupation of the quantum dot. All the ingredients in this proposal are within the reach of nowadays state-of-the-art experiments [14]. For fusion experiments based on this proposal, one may encounter some practical complexities, such as the interplay of charge fluctuations in the quantum dot caused by the two fusion outcomes, which is relevant to the control of the dot energy level and its coupling strengths to the MZMs, and the effect on the dot occupation pattern caused by the speed of fusion and coupling of the MZMs to the quantum dot. Detection schemes accounting for these issues will be analyzed in this work, and are expected to be useful for future experiments.

Setup and Basic Consideration.— The setup proposed in Ref. [14] can be modeled as Fig. 1, where the two TSC quantum wires are formed by interrupting a single TSC wire at the center via mini-gate-voltage control. For each TSC wire, a pair of MZMs are emergent at the ends, i.e., (γ_1, γ_2) in the left wire and (γ_3, γ_4) in the right wire. The coupling between the central modes γ_2 and γ_3 is described by $H'_M = i\epsilon_M\gamma_2\gamma_3$, with the coupling energy ϵ_M changeable when γ_2 and γ_3 are separated away in space by mini-gate-voltage control.

Most naturally, one can combine (γ_1, γ_2) as a regular fermion f_{12} with occupation $n_{12} = 0$ or 1, and (γ_3, γ_4) as another regular fermion f_{34} with occupation $n_{34} = 0$ or 1. For fusion experiment, one can prepare the specific initial state $|0_{12}0_{34}\rangle$ as proposed in Ref. [14]. That is, by means of mini-gate-voltage control, move γ_2 and γ_3 to the ends of the two wires, close to γ_1 and γ_4 , respectively; then, empty the possible occupations of the regular fermions f_{12} and f_{34} by introducing tunnel-coupled side quantum dots and modulating the dot energies (while the quantum dots are also tunnelcoupled to outside reservoirs). Starting with $|0_{12}0_{34}\rangle$, consider simultaneously moving γ_2 and γ_3 from the two terminal sides back to the central part to fuse (to couple each other such that $\epsilon_M \neq 0$), as shown in Fig. 1. For the final state, in the representation of n_{12} and n_{34} occupations, it is still $|0_{12}0_{34}\rangle$. However, in the representation of n_{23} and n_{14} , i.e., the occupations of the regular fermions f_{23} and f_{14} associated with the Majorana pairs (γ_2, γ_3) and (γ_1, γ_4) , we can reexpress this state as (for derivation of this transformation rule, or the socalled fusion rule, see Appendix A)

$$|0_{12}0_{34}\rangle = \frac{1}{\sqrt{2}} (|0_{23}0_{14}\rangle + i|1_{23}1_{14}\rangle).$$
 (2)

We find that, in the new representation, the occupation of the

 f_{23} fermion can be empty or occupied, i.e., $|0_{23}\rangle$ or $|1_{23}\rangle$. This is nothing but the two possible outcomes I and ψ of the nontrivial fusion of Ising anyons, as shown by Eq. (1).

The fusion coupling between the Majorana modes γ_2 and γ_3 would lift the energy degeneracy of the states $|0_{23}\rangle$ and $|1_{23}\rangle$, thus allowing to identify the fusion outcomes I and ψ . Following Ref. [14], we consider to introduce a nearby quantum dot (QD) to couple to the central segment of the quantum wire, as shown in Fig. 1, where the Majorana modes γ_2 and γ_3 are located. The QD is assumed to have a single relevant energy level, described by $H_D = \epsilon_D d^{\dagger} d$. We thus expect different charge occupation patterns of the QD, for the different fusion outcomes I and ψ . In this context, it would be more convenient to describe the coupling between (γ_2, γ_3) and the QD using the regular fermion f_{23} picture, as follows

$$H'_{DF} = (\lambda_N d^{\dagger} f_{23} + \lambda_A d^{\dagger} f_{23}^{\dagger}) + \text{h.c.}$$
 (3)

Here we have used the definition $f_{23} = (\gamma_2 + i\gamma_3)/2$. Physically, the first term describes the usual normal tunneling process and the second term describes the Andreev process owing to Cooper pair splitting and recombination. The coupling amplitudes are associated with the couplings of γ_2 and γ_3 to the QD, say, λ_2 and λ_3 as shown in Fig. 1, as $\lambda_{N,A} = \lambda_2 \pm i\lambda_3$.

Also following the proposal of Ref. [14], the charge fluctuation in the quantum dot (occupied or unoccupied) is measured by a point-contact (PC) detector, as schematically shown in Fig. 1. PC detectors with sensitivity at single electron level have been experimentally demonstrated and broadly applied in practice [20–23]. Actually, the measurement dynamics of a charge qubit by a PC detector has been a long standing theoretical problem and has attracted intensive interest in the community of quantum and mesoscopic physics [24–27]. In this work, we will perform real-time simulations for probing the non-Abelian fusion of a pair of MZMs. In particular, within the scheme of continuous quantum weak measurement, we will carry out results of individual quantum trajectories and power spectrum of the measurement currents. The characteristic frequencies in the power spectrum indicate the quantum oscillations of charge transfer associated with the two outcomes of fusion. The coexistence of two characteristic frequencies should be a promising evidence for the non-Abelian fusion of MZMs.

QD occupations caused by the two fusion outcomes.— Let us consider first the detection scheme of switching on the coupling of the QD to the Majorana modes γ_2 and γ_3 , after their fusion from the deterministic initial state $|0_{12}0_{34}\rangle$. This can be realized by initially setting the QD energy level much higher than the final coupling energy ϵ_M between γ_2 and γ_3 . Then, during the moving and fusion process, the QD level is effectively decoupled with γ_2 and γ_3 , owing to the large mismatch of energies. After fusion, switch on the coupling by lowering the QD energy level such that $\epsilon_D = \epsilon_M$.

For this scheme, the time dependent charge occupation in the dot is shown in Fig. 2 (the result of the green curve). To understand this result, we should notice the coexistence of two channels of charge transfer oscillations between the QD and

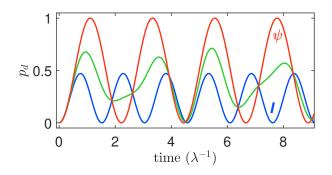


FIG. 2: Dot occupation probability p_d (green curve) associated with the detection scheme of sudden coupling of the MZMs after fusion to the probing QD. According to the fusion rule, Eq. (2), p_d is half of the sum of $p_d^{(N)}$ (red curve, labeled by ψ) and $p_d^{(A)}$ (blue curve, labeled by *I*). The meaning of $p_d^{(N)}$ and $p_d^{(A)}$ is referred to the main text. Parameters are assumed as $\lambda_2 = \lambda_3 = \lambda = 1$, and $\epsilon_D = \epsilon_M = 1.5$. In this work, we use the arbitrary system of units, taking λ as the unit of energy and λ^{-1} as the unit of time.

the MZMs γ_2 and γ_3 . One channel is governed by normal tunneling between the states $|1_{23}0_d\rangle$ and $|0_{23}1_d\rangle$, resulting in a quantum oscillation state as $\alpha_N(t)|1_{23}0_d\rangle + \beta_N(t)|0_{23}1_d\rangle$, with the dot occupation probability $p_d^{(N)}(t) = |\beta_N(t)|^2$ plotted in Fig. 2 by the full Rabi-type oscillating red curve. The other channel is governed by the Andreev process between $|0_{23}0_d\rangle$ and $|1_{23}1_d\rangle$, resulting in a quantum oscillation given by $\alpha_A(t)|0_{23}0_d\rangle + \beta_A(t)|1_{23}1_d\rangle$, with the dot occupation probability $p_d^{(A)}(t) = |\beta_A(t)|^2$ plotted in Fig. 2 by the smaller amplitude blue curve. These two channels are independent to each other. Thus the electron occupation in the dot is simply an equal probability weighted sum, based on Eq. (2), as

$$p_d(t) = \left[|\beta_N(t)|^2 + |\beta_A(t)|^2 \right] / 2.$$
(4)

Actually, the quantum oscillations in the two channels have simple analytic solutions, with dot occupation probabilities given by

$$|\beta_{N,A}(t)|^2 = (|\lambda_{N,A}|^2 / \Omega_{N,A}^2) \sin^2(\Omega_{N,A}t) , \qquad (5)$$

where $\Omega_{N,A} = \sqrt{\Delta_{N,A}^2 + |\lambda_{N,A}|^2}$ and $\Delta_{N,A} = |\epsilon_D \mp \epsilon_M|/2$. We then understand that, when $\epsilon_D \simeq \epsilon_M >> |\lambda_{N,A}|$, the quantum oscillation associated with the fusion outcome ψ is dominant, while the Andreev process following the *I* outcome is largely suppressed. However, viewing that the coupling energy ϵ_M between γ_2 and γ_3 is small (might be comparable with λ_2 and λ_3 in practice, see Fig. 1), one may encounter the complexity that both channels coexist during detection of the charge variations in the quantum dot, having thus the result as shown in Fig. 2 by the green curve.

Next, let us consider an alternative detection scheme of gradually coupling the QD with the Majorana modes γ_2 and γ_3 . The initial state preparation and moving of the Majorana modes γ_2 and γ_3 are the same as above (the first scheme). However, we consider now initially setting the QD level in resonance with the final Majorana coupling energy, i.e., $\epsilon_D =$

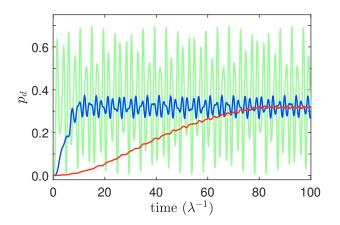


FIG. 3: Dot occupation probability p_d associated with the detection scheme of gradual fusion and coupling to the probing QD, as modeled by Eq. (6). Results of different coupling speeds are shown for $\tau = 1$ (green curve), 10 (blue curve), and 80 (red curve), respectively. Prominent feature is that the quantum oscillations tend to disappear when decreasing the speed of coupling, i.e., when approaching the adiabatic limit of switching on the coupling. Parameters are the same as assumed in Fig. 2.

 ϵ_M . Then, in this scheme, modulation of the QD energy level after Majorana fusion is not needed. When γ_2 and γ_3 are somehow slowly brought to close to each other, they also couple to the QD gradually. We may model the gradual coupling as follows

$$\lambda_2 = \lambda_3 = \lambda \left[\frac{t}{\tau} \Theta(1 - \frac{t}{\tau}) + \Theta(\frac{t}{\tau} - 1) \right],$$

$$\epsilon_{23} = \epsilon_M \left[\frac{t}{\tau} \Theta(1 - \frac{t}{\tau}) + \Theta(\frac{t}{\tau} - 1) \right],$$
(6)

where $\Theta(\dots)$ is the step function. In this simple model, τ is introduced to characterize the speed of moving γ_2 and γ_3 . Here we assume that the coupling of γ_2 and γ_3 to the QD (nonzero λ_2 and λ_3) and the coupling between them (nonzero ϵ_{23}) are started at same time. We also use it as the initial time for latter state evolution, which is associated with the fusion and detection. Before γ_2, γ_3 and the QD start to couple to each other, the moving of γ_2 and γ_3 can be performed at different speed (faster speed). However, the moving should satisfy the adiabatic condition determined by the energy gap of the TSC wire, which is much larger than the coupling energies ϵ_M , λ_2 and λ_3 , and the dot energy ϵ_D . We may remark that the modeling, in terms of Eq. (6), might not be very accurate, but it captures the underlying physics and can predict valid behavior of electron occupation in the quantum dot, in comparison with more accurate simulation based on the more realistic lattice model.

In Fig. 3 we show results of different coupling speeds, which are characterized by the parameter τ . For fast coupling, the result (green curve) is similar to that shown in Fig. 2. However, if decreasing the speed of coupling, the charge occupation pattern in the quantum dot becomes different. The most prominent feature is that the quantum oscillations tend to disappear (see the blue and red curves in Fig. 2). This can be understood as follows. In this scheme of fusion and detec-

tion, there exist also two charge transfer channels associated with, respectively, the fusion outcomes I and ψ . However, in the limit of adiabatically switching on the coupling, in each channel the state will largely follow an instantaneous eigenstate. For instance, for the ψ -related dominant channel (governed by the normal tunneling between the states $|1_{23}0_d\rangle$ and $|0_{23}1_d\rangle$), the state can be expressed also as $\alpha_N(t)|1_{23}0_d\rangle + \beta_N(t)|0_{23}1_d\rangle$. Yet, in the adiabatic limit, the superposition coefficients in the instantaneous eigenstate do not reveal the feature of Rabi-type quantum oscillations. Actually, we can easily obtain $|\beta_N(t \ge \tau)|^2 = p_d^{(N)} = 1/2$. Similarly, for the outcome-*I*-related channel, the instantaneous eigenstate can be expressed as $\alpha_A(t)|0_{23}0_d\rangle + \beta_A(t)|1_{23}1_d\rangle$. In the adiabatic limit, $|\beta_A(t)|^2$ does not oscillate with time and, when $t \ge \tau$, we obtain

$$p_d^{(A)} = |\beta_A|^2 = \frac{(\Omega_A - \epsilon_M)^2}{(\Omega_A - \epsilon_M)^2 + 2|\lambda|^2}.$$
 (7)

Here, $\Omega_A = \sqrt{\epsilon_M^2 + 2|\lambda|^2}$, under the conditions $\epsilon_D = \epsilon_M$ and $\lambda_2 = \lambda_3 = \lambda$. Based on the fusion rule Eq. (2), we expect the overall occupation probability of an electron in the QD to be $p_d = (p_d^{(N)} + p_d^{(A)})/2$. Indeed, this is the asymptotic result observed in Fig. 3, in the adiabatic limit.

The QD occupations predicted in Figs. 2 and 3 can be measured by using a charge-sensitive PC-detector as shown in Fig. 1. The standard method is performing the so-called single shot projective measurement to infer the QD being occupied or not by an electron. After a large number of ensemble measurements, the occupation probability can be obtained. However, the result in Fig. 2 (the overall pattern plotted by the green curve) does not very directly reveal the coexistence of the two fusion outcomes. Also, measuring this oscillation pattern and the subsequent analyzing will be more complicated than handling the result from the adiabatic coupling as shown in Fig. 3. That is, importantly, measuring the final single constant occupation probability is much simpler than measuring the oscillation pattern in Fig. 2, while the result can more directly inform us the coexistence of the two fusion outcomes, by using the formula $p_d = (p_d^{(N)} + p_d^{(A)})/2$ and the result $p_d^{(N)} = 0.5$. Therefore, the second detection scheme proposed above is expected to be useful in practice, by adiabatically switching on the probe coupling.

Continuous weak measurements.— Besides the usual strong (projective) measurements, as discussed above for measuring the QD occupation probability, continuous quantum weak measurement is an interesting and different type of choice, suitable in particular for measuring quantum oscillations. For instance, the problem of continuous weak measurement of charge qubit oscillations by a PC detector has attracted strong interest for intensive studies [24–26]. In the following, we consider continuous weak measurement for the quantum oscillations displayed in Fig. 2 (by the green curve). Specifically, for the setup shown in Fig. 1, the PC detector is switched on (applied bias voltage) from the beginning of state evolution after fusion, owing to tunnel-coupling with the QD. For continuous weak measurement, the measurement rate

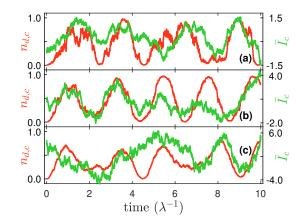


FIG. 4: Quantum trajectories of continuous weak measurement, associated with the detection scheme of sudden coupling of the MZMs after fusion to the probing QD. The measurement-current-conditioned occupation $n_{d,c}(t)$ and the current $\bar{I}_c(t)$ (low-pass-filtered with a time window T = 1) are shown for measurement strengths $\kappa = 0.8$ in (a), 0.2 in (b), and 0.05 in (c), respectively. Other parameters are the same as in Fig. 2.

 κ , see the following Eqs. (8) and (9), is much smaller than the characteristic energy of the system under measurement, or, equivalently speaking, the measurement time ($\sim 1/\kappa$) is much longer than the quantum oscillation period (e.g., in Fig. 2). Accordingly, the noisy output current in the PC detector can be expressed as [24, 25, 27]

$$I_c(t) = n_{d,c}(t) + \frac{1}{\sqrt{4\kappa}}\xi(t)$$
 (8)

This (rescaled) expression of current is valid up to a constant factor (with current dimension). Then, the first term is simply the quantum average occupation of an electron in the quantum dot, i.e., $n_{d,c}(t) = \text{Tr}[\hat{n}_d \rho_c(t)]$, with $\rho_c(t)$ the PC-current-conditioned state of the measured system. The second term describes the deviation of the real noisy current from the quantum average occupation $n_{d,c}(t)$, owing to classical events of random tunneling of electrons in the PC detector. The rate parameter κ characterizes the measurement strength and $\xi(t)$ is the Gaussian white noise. For completeness, we also present here the quantum trajectory (QT) equation for the conditional state as [25]

$$\dot{\rho}_c = \mathcal{L}\rho_c + \sqrt{\kappa}\mathcal{H}[\hat{n}_d]\rho_c\xi(t)\,. \tag{9}$$

The first deterministic part is given by $\mathcal{L}\rho_c = -i[H, \rho_c] + \kappa \mathcal{D}[\hat{n}_d]\rho_c$, with the Lindblad superoperator defined as $\mathcal{D}[x]\rho_c = x\rho_c x^{\dagger} - \frac{1}{2}\{x^{\dagger}x, \rho_c\}$. The second noisy term stems from measurement backaction owing to information gain in the single realization of continuous weak measurement, while the superoperator is defined as $\mathcal{H}[x]\rho_c = x\rho_c + \rho_c x^{\dagger} - \text{Tr}\left[(x+x^{\dagger})\rho_c\right]\rho_c$.

Jointly simulating the evolution of Eqs. (8) and (9) we can obtain $\rho_c(t)$, $n_{d,c}(t)$, and $I_c(t)$. From Eq. (8), we understand that the measurement current does encode the information of the QD occupation. However, owning to measure-

ment backaction, the measurement-current-conditioned occupation $n_{d,c}(t)$ is different from the occupation probability $p_d(t)$ shown in Fig. 2 (in the absence of measurement). For considerably weak measurement, $n_{d,c}(t)$ should be quite close to $p_d(t)$, yet the noisy term in Eq. (8) will hide the informational term, thus preventing us inferring the dot occupation. In contrast, if increasing the measurement strength, the noisy term will decrease, but the measurement backaction will make $n_{d,c}(t)$ more seriously deviate from the original result $p_d(t)$. In Fig. 4, we show the results of $n_{d,c}(t)$ and $I_c(t)$, for a couple of measurement strengths. In addition to properly choosing the measurement strengths, we also applied the so-called low-pass-filtering technique. That is, we averaged the current over a sliding time window of duration $T, \bar{I}_c(t) = \frac{1}{T} \int_{t-T/2}^{t+T/2} dI_c(\tau)$, which gives a smoothed current for better reflecting the dot occupation. However, even after making these efforts, we find that from the noisy output current $I_c(t)$, it is hard to track the quantum oscillations of the QD occupation shown in Fig. 2.

Actually, in continuous weak measurements, a useful technique is extracting information from the power spectrum of the measurement currents [24–26]. The steady-state current correlation function is obtained through the ensemble average $S_I(\tau) = E[I_c(t + \tau)I_c(t)] - E[I_c(t + \tau)]E[I_c(t)]$, at long time limit (large t limit for achieving steady state). From the power spectrum, $S_I(\omega) = \int_{-\infty}^{\infty} d\tau S_I(\tau)e^{i\omega\tau}$, one can identify the characteristic frequencies and infer thus quantum coherent oscillations inside the system under measurement. For the problem under study, the goal is to identify the quantum oscillations shown in Fig. 2, which are associated with the two fusion outcomes. Based on the result of Eq. (8), it can be proved [24, 25] that

$$S_I(\tau) = S_d(\tau) + \frac{1}{4\kappa}\delta(\tau) - \frac{1}{4}.$$
 (10)

In this result, the correlation function of the dot occupation is given by $S_d(\tau) = E[n_{d,c}(t + \tau)n_{d,c}(t)] =$ $\operatorname{Tr}[\hat{n}_d e^{\mathcal{L}|\tau|}(\hat{n}_d \rho_{st})]$, with ρ_{st} the reduced density matrix of steady state. Then, we know the structure of the current power spectrum as $S_I(\omega) = S_0 + S_d(\omega)$, with S_0 the frequency-free background noise and $S_d(\omega)$ the information-contained part. Based on the master equation $\dot{\rho} = \mathcal{L}\rho$, which is the ensemble average of Eq. (9), using the so-called quantum regression theorem we obtain

$$= \frac{S_d^{(j)}(\omega)}{\omega^2 (16\Omega_j^2 + \kappa^2 + 4\omega^2)} . (11)$$

Here we use j = N, A to denote the two charge transfer channels, say, the Andreev process and normal tunneling, with coupling amplitudes $\lambda_{N,A} = \lambda_2 \pm i\lambda_3$. Since the two channels are independent, we obtained the above results independently for each process. The overall spectrum $S_d(\omega)$ is the weight-averaged sum of $S_d^{(N)}(\omega)$ and $S_d^{(A)}(\omega)$, i.e., $S_d(\omega) = [S_d^{(N)}(\omega) + S_d^{(A)}(\omega)]/2$, owing to the fusion rule of Eq. (2). Moreover, under the condition of weak-coupling

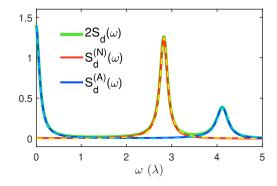


FIG. 5: Characteristic frequency spectrum, $S_d(\omega)$, the Fourier transform of the QD-occupation correlation function, from the output currents of continuous weak measurement associated with the detection scheme of sudden coupling of the MZMs after fusion to the probing QD. Theoretically, owing to the fusion rule Eq. (2), $S_d(\omega) = [S_d^{(N)}(\omega) + S_d^{(A)}(\omega)]/2$, where $S_d^{(N)}(\omega)$ and $S_d^{(A)}(\omega)$ are the spectrums related to the fusion outcomes ψ and *I*. Exact results of Eq. (11) are displayed by the solid-red and solid-blue curves, while approximate results of the Lorentzian form Eq. (12) are plotted by the dashed-yellow and dashed-blue curves. $S_d(\omega)$ is from numerically solving the full master equation, which includes the two fusion outcomes caused charge transfer channels. Satisfactory agreement between all these results is demonstrated. The coexistence of two Lorentzian peaks (at $2\Omega_N$ and $2\Omega_A$) in $S_d(\omega)$ indicates the appearance of the two fusion outcomes, predicted by Eq. (1). Measurement strength $\kappa = 0.4$ is assumed, while other parameters are the same as in Fig. 2.

measurement, we can further approximate the result as

$$S_{d}^{(j)}(\omega) \simeq \frac{\Delta_{j}^{2}}{4\Omega_{j}^{2}} \frac{\kappa R_{j}/2}{\omega^{2} + (\kappa R_{j}/2)^{2}} + \frac{|\lambda_{j}|^{2}}{8\Omega_{j}^{2}} \frac{\frac{\kappa}{2}(1 - \frac{R_{j}}{2})}{(\omega - 2\Omega_{j})^{2} + [\frac{\kappa}{2}(1 - \frac{R_{j}}{2})]^{2}}.$$
 (12)

Here we have introduced $R_j \equiv |\lambda_j|^2 / \Omega_j^2$. From this standard Lorentzian form, one can extract the characteristic frequencies Ω_N and Ω_A , which reflect in essence the quantum oscillations given by Eq. (5).

In Fig. 5, we plot the result of $2S_d(\omega)$ from numerically solving the full master equation, which includes the two charger transfer channels. We find that it is indeed the sum of $S_d^N(\omega)$ and $S_d^A(\omega)$, while in this plot, for the purpose of selfconsistence verification, we use their analytic solutions given by Eq. (11). We also compare the results with the approximate Lorentzian form solutions and find satisfactory agreement. Very importantly, the coexistence of two Lorentzian peaks (at $2\Omega_N$ and $2\Omega_A$) in $S_d(\omega)$ simply indicates the appearance of the two fusion outcomes, predicted by Eq. (1).

We may remark that, within the scheme of continuous quantum weak measurement, from its output current power spectrum $S_I(\omega)$ to infer the intrinsic quantum oscillations is a very useful scheme, which is much simpler than the ensemble single shot projective measurements of the dot occupation, in order to obtain the probabilities as shown in Figs. 2 and 3. This type of technique has been analyzed in detail in the context of charge-qubit measurements [24–26]. The present proposal is an extension along this line, hopefully to be employed to identify the non-Abelian fusion of MZMs, through the two different characteristic frequencies of quantum oscillations, which are associated with the two fusion outcomes.

Summary and Discussion.— We have analyzed two schemes of detecting the nontrivial fusion of a pair of MZMs. The two possible stochastic fusion outcomes reflect the non-Abalian statistics nature of the MZMs, whose experimental demonstration will be a milestone for ultimately identifying the MZMs and paving the way to topological quantum computation. One scheme, the most natural choice, is to switch on sudden coupling of the fused MZMs to the probing QD, with the subsequent QD oscillating occupation being monitored by a PC detection in terms of continuous weak measurement. From the power spectrum of the measurement currents, one can identify two characteristic frequencies of quantum oscillations and infer thus the two fusion outcomes of the pair of MZMs. The other scheme is to switch on, almost adiabatically, gradual fusion coupling between the MZMs and their coupling to the probing QD. This type of detection scheme will result in the QD occupation not oscillating with time, thus allowing a simpler way to measure the single value of the QD occupation probability and using it to infer the two outcomes of nontrivial fusion. We expect that both detection schemes analyzed in this work can be useful for future fusion experiments.

Before finishing the work, we may make some remarks on issues of the quantum measurement and some practical complexities. For the quantum measurement of the QD occupation probabilities shown in Figs. 2 and 3, it should be the well established single-shot projective measurement [20-23]. For this type of measurement, the process of wavefunction collapse is usually not described, despite that physically it is still gradual, but the collapse time (measurement time) is much shorter than the characteristic evolution time of the system. The second type measurement analyzed in this work is, after fusion of γ_2 and γ_3 (see Fig. 1) and modulating the QD level such that $\epsilon_D = \epsilon_M$, switching on the continuous weak measurement by the PC detector (applying a bias voltage cross it), to get the steady state current power spectrum. Notice that this type of measurement is also well established, see Refs. [24– 27] and the references therein (especially, the recent work [27] for the measurement of Majorana qubts, via the spectrum of the PC detector current). We may point out that, even for the nontrivial fusion, each time one can obtain only $S_d^{(N)}(\omega)$ or $S_d^{(A)}(\omega)$. Ensemble average of large number of results will give the spectrum $S_d(\omega)$ shown in Fig. 5.

We also point out that, the fusion of γ_2 and γ_3 and the fusion outcome probing are within the subspace of low energy states. The energy scales are determined by the Majorana coupling energy ϵ_M , the QD energy level ϵ_D , and the coupling strengths λ_2 and λ_3 . Either the *slow* or relatively *fast* probe coupling associated with the results in Fig. 3 is with respect

to these energies, which are much smaller than the gap of the TSC wire. Thus the nonadiabatic transition to the excited Bogoliubov quasi-particle states can be ignored. For the probe coupling (with the QD) after the fusion of γ_2 and γ_3 , with the result shown in Fig. 2, the QD level ϵ_D is modulated from large off-resonance to resonance with the Majorana coupling energy ϵ_M , i.e., $\epsilon_D = \epsilon_M$. In this case, the nonadiabatic transition of MZMs to higher-energy Bogoliubov states becomes even less relevant, viewing that the coupling strengths λ_2 and λ_3 are also weak. However, for Majorana moving along the TSC wire, nonadiabatic transition may happen, if the moving speed is not well controlled. In this case, the impact of nonadiabatic transition on the nontrivial fusion analyzed in this work is an interesting problem, which is to be studied in our next work.

We may emphasize that for trivial fusion, which corresponds to preparing the Majorana pair γ_2 and γ_3 in a state with definite fermion parity, the fusion outcome is deterministic, being either I or ψ . Then, for the first probing scheme, say, adiabatically switching on the probe coupling, the QD occupation probability is either $p_d = p_d^{(N)}$ or $p_d = p_d^{(A)}$, which is different from the result of nontrivial fusion, $p_d = (p_d^{(N)} + p_d^{(A)})/2$. From the quite different occupation probability, one can infer the fusion being trivial or nontrivial. For the second probing scheme, say, using the output current power spectrum of continuous weak measurement, as shown in Fig. 5, there will be two spectral peaks for nontrivial fusion of γ_2 and γ_3 , while for trivial fusion, only one spectral peak appears. Also, the peak heights are different.

Finally, we mention that a possible complexity in real system may be caused by the so-called partially separated Andreev bound states (ps-ABSs) [28]. For the setup schematically shown in Fig. 1, in the case of ps-ABSs, the Majorana γ_1 would couple to γ_2 and γ_3 , and the Majorana γ_4 would couple to γ_3 and γ_2 . Then, in terms of regular fermion picture, f_{23} and f_{14} will couple to each other. We know that the nontrivial fusion of γ_2 and γ_3 has two outcomes I and ψ , which correspond to the occupation of the f_{23} fermion $n_{23} = 0$ and 1, and result in two different charge transfer channels with the probing QD. Therefore, the coupling between f_{23} and f_{14} would "swap" the occupations of $n_{23} = 0$ and 1, which would complicate the probing dynamics associated with the two outcomes I and ψ , and hinder us to identify the fusion outcomes. In practice, this complexity should be avoided.

Acknowledgements.— This work was supported by the NNSF of China (Grants No. 11974011 and No. 11904261).

Appendix A: Derivation of the Fusion Rule

In this Appendix let us prove the following transformation rule (fusion rule):

$$0_{12}0_{34}\rangle = \frac{1}{\sqrt{2}}(|0_{23}0_{14}\rangle + i|1_{23}1_{14}\rangle).$$

Under the constraint of fermion parity, in general, we may first construct the transformation ansatz as $|0_{12}0_{34}\rangle = a|0_{23}0_{14}\rangle +$

 $b|1_{23}1_{14}\rangle$. Then, we express the operator $f_{12} = (\gamma_1 + i\gamma_2)/2$ in terms of the regular fermion operators f_{14} and f_{23} as

$$f_{12} = \frac{1}{2} \left(f_{14} + f_{14}^{\dagger} + i f_{23} + i f_{23}^{\dagger} \right) \,. \tag{A1}$$

This result is obtained by simply associating the Majorana fermions γ_1 and γ_4 with the regular fermion f_{14} , and γ_2 and γ_3 with f_{23} , respectively. Thus we have $\gamma_1 = f_{14} + f_{14}^{\dagger}$ and $\gamma_2 = f_{23} + f_{23}^{\dagger}$. Further, acting the annihilation operator f_{12} on both sides of the ansatz equation, we have

$$0 = a(|0_{23}1_{14}\rangle + i|1_{23}0_{14}\rangle) + b(i|0_{23}1_{14}\rangle - |1_{23}0_{14}\rangle).$$
(A2)

- [1] A. Y. Kitaev, Unpaired Majorana fermions in quantum wires, Phys. Usp. 44, 131 (2001).
- [2] A. Y. Kitaev, *Fault-tolerant quantum computation by anyons*, Ann. Phys. **303**, 2 (2003).
- [3] C. Nayak, S. H. Simon, A. Stern, M. Freedman, and S. D. Sarma, Non-Abelian anyons and topological quantum computation, Rev. Mod. Phys. 80, 1083 (2008).
- [4] B. M. Terhal, Quantum error correction for quantum memories, Rev. Mod. Phys. 87, 307-346 (2015).
- [5] S. D. Sarma, M. Freedman, and C. Nayak, *Majorana zero modes and topological quantum computation*, Quantum Inf. 1, 15001 (2015).
- [6] Y. Oreg and F. von Oppen, Majorana Zero Modes in Networks of Cooper-pair Boxes: Topologically Ordered States and Topological Quantum Computation, Annu. Rev. Condens. Matter Phys. 11, 397 (2020).
- [7] G. Li, S. Zhu, P. Fan, L. Cao, and H.-J. Gao, *Exploring Majorana zero modes in iron-based superconductors*, Chin. Phys. B 31, 080301 (2022).
- [8] J. Alicea, Y. Oreg, G. Refael, F. von Oppen, and M. Fisher, Non-Abelian statistics and topological quantum information processing in 1D wire networks, Nat. Phys. 7, 412 (2011).
- [9] B. I. Halperin, Y. Oreg, A. Stern, G. Refael, J. Alicea, and F. von Oppen, Adiabatic manipulations of Majorana fermions in a three-dimensional network of quantum wires, Phys. Rev. B 85, 144501 (2012).
- [10] F. Harper, A. Pushp, and R. Roy, *Majorana braiding in realistic nanowire Y-junctions and tuning forks*, Phys. Rev. Research 1, 033207 (2019).
- [11] C. Tutschku, R. W. Reinthaler, C. Lei, A. H. MacDonald, and E. M. Hankiewicz, *Majorana-based quantum computing in nanowire devices*, Phys. Rev. B **102**, 125407 (2020).
- [12] D. Aasen, M. Hell, R. Mishmash, A. Higginbotham, J. Danon, M. Leijnse, T. Jespersen, J. Folk, C. Marcus, K. Flensberg, and J. Alicea, *Milestones Toward Majorana-Based Quantum Computing*, Phys. Rev. X 6, 031016 (2016).
- [13] C. W. J. Beenakker, Search for non-Abelian Majorana braiding statistics in superconductors, SciPost Phys. Lect. Notes 15 (2020).
- [14] T. Zhou, M. C. Dartiailh, K. Sardashti, J. E. Han, A. Matos-Abiague, J. Shabani, and I. Žutić, *Fusion of Majorana bound states with mini-gate control in two-dimensional systems*, Nat. Commun. 13, 1738 (2022).
- [15] R. S. Souto, and M. Leijnse, Fusion rules in a Majorana single-

During the algebra, one should notice the difference of a minus sign between $f_{23}|1_{23}1_{14}\rangle = |0_{23}1_{14}\rangle$ and $f_{14}|1_{23}1_{14}\rangle = -|1_{23}0_{14}\rangle$. From this result, we obtain ia - b = 0 and $a = 1/\sqrt{2}$, which finishes the proof of the above formula of transformation. Applying the same method outlined above, one can carry out all the transformation formulas between the two sets of basis states, $|n_{12}n_{34}\rangle$ and $|n_{23}n_{14}\rangle$.

charge transistor, SciPost Phys. 12, 161 (2022).

- [16] T. Zhou, M. C. Dartiailh, W. Mayer, J. E. Han, A. Matos-Abiague, J. Shabani, and I. Žutić, *Phase Control of Majorana Bound States in a Topological X Junction*, Phys. Rev. Lett. **124**, 137001 (2020).
- [17] C.-X. Liu, H. Pan, F. Setiawan, M. Wimmer, and J. D. Sau, Fusion protocol for Majorana modes in coupled quantum dots, Phys. Rev. B 108, 085437 (2023).
- [18] H. Ren, F. Pientka, S. Hart, A. T. Pierce, M. Kosowsky, L. Lunczer, R. Schlereth, B. Scharf, E. M. Hankiewicz, L. W. Molenkamp, B. I. Halperin, and A. Yacoby. *Topological Superconductivity in a Phase-Controlled Josephson Junction*, Nature 569, 93 (2019).
- [19] B. Scharf, F. Pientka, H. Ren, A. Yacoby, and E. M. Hankiewicz, *Tuning topological superconductivity in phasecontrolled Josephson junctions with Rashba and Dresselhaus spin-orbit coupling*, Phys. Rev. B **99**, 214503 (2019).
- [20] S. Gustavsson, R. Leturcq, B. Simovic, R. Schleser, T. Ihn, P. Studerus, K. Ensslin, D. C. Driscoll, and A. C. Gossard, *Counting Statistics of Single Electron Transport in a Quantum Dot*, Phys. Rev. Lett. **96**, 076605 (2006).
- [21] T. Fujisawa, T. Hayashi, R. Tomita, and Y. Hirayama, *Bidirec*tional Counting of Single Electrons, Science **312**, 1634 (2006).
- [22] G. Cao, H. O. Li, T. Tu, L. Wang, C. Zhou, M. Xiao, G. C. Guo, H. W. Jiang, and G. P. Guo, *Ultrafast universal quantum control* of a quantum dot charge qubit using Landau-Zener-Stuckelberg interference, Nat. Commun. 4, 1401 (2013).
- [23] H. O. Li, G. Cao, G. D. Yu, M. Xiao, G. C. Guo, H. W. Jiang, and G. P. Guo, *Conditional rotation of two strongly coupled semiconductor charge qubits*, Nat. Commun. 6, 7681 (2015).
- [24] A. N. Korotkov, Output spectrum of a detector measuring quantum oscillations, Phys. Rev. B 63, 085312 (2001).
- [25] H. S. Goan and G. J. Milburn, *Dynamics of a mesoscopic qubit under continuous quantum measurement*, Phys. Rev. B 64, 235307 (2001).
- [26] X. Q. Li, P. Cui, and Y. J. Yan, Spontaneous Relaxation of a Charge Qubit under Electrical Measurement, Phys. Rev. Lett. 94, 066803 (2005).
- [27] J. F. Steiner and F. von Oppen, *Readout of Majorana qubits*, Phys. Rev. Research **2**, 033255 (2020).
- [28] A. Vuik, B. Nijholt, A. R. Akhmerov, and M. Wimmer, *Reproducing topological properties with quasi-Majorana states*, SciPost Phys. 7, 061 (2019).