Key-Graph Transformer for Image Restoration

Bin Ren^{1,2}, Yawei Li³, Jingyun Liang³, Rakesh Ranjan⁴, Mengyuan Liu⁵, Rita Cucchiara⁶, Luc Van Gool³, Nicu Sebe² ¹University of Pisa ²University of Trento ³ETH Zürich ⁴Meta Reality Labs, ⁵Peking University, ⁶University of Modena and Reggio Emilia

Abstract

While it is crucial to capture global information for effective image restoration (IR), integrating such cues into transformer-based methods becomes computationally expensive, especially with high input resolution. Furthermore, the self-attention mechanism in transformers is prone to considering unnecessary global cues from unrelated objects or regions, introducing computational inefficiencies. In response to these challenges, we introduce the Key-Graph Transformer (KGT) in this paper. Specifically, KGT views patch features as graph nodes. The proposed Key-Graph Constructor efficiently forms a sparse yet representative Key-Graph by selectively connecting essential nodes instead of all the nodes. Then the proposed Key-Graph Attention is conducted under the guidance of the Key-Graph only among selected nodes with linear computational complexity within each window. Extensive experiments across 6 IR tasks confirm the proposed KGT's state-of-the-art performance, showcasing advancements both quantitatively and qualitatively.

1. Introduction

Image restoration (IR), a fundamental task in the realm of low-level computer vision, is dedicated to the quality improvement of images that have been compromised by various factors such as noise, blur, low resolution, compression artifact, mosaic, adverse weather, or other forms of distortion. This capability finds diverse applications, including information recovery (such as retrieving obscured data in medical imaging, surveillance, and satellite imagery) and supporting downstream vision tasks like object detection, recognition, and tracking [51, 67]. Despite significant advancements in recent years, it is noteworthy that current popular image restoration methods still face challenges in effectively handling complex distortions or preserving/recovering essential image details [41]. To recover

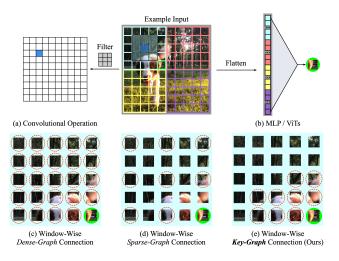


Figure 1. (a) The CNN filter captures information only within a local region. (b) The standard MLP/Transformer architectures take full input in a long sequence manner. (c) The window-size multi-head self-attention (MSA) mechanism builds a fully connected dense graph within each window. (d) Position-fixed sparse graph. (e) The proposed Key-Graph connects only the essential nodes.

high-quality images, the rich information exhibited in the degraded counterparts needs to be exquisitely explored.

In modern computer vision systems, representative networks for learning rich image information in IR are primarily constructed using 3 fundamental architectural paradigms. *i.e.*, the convolutional neural networks (CNNs) [34, 81], Multilayer perceptrons (MLPs) [2, 72], and Vision Transformers (ViTs) [16, 74]. The input image is treated as a regular grid of pixels in the Euclidean space for CNNs (Fig. 1(a)) or a sequence of patches for MLPs and ViTs (Fig. 1(b)). However, the degraded input usually contains irregular and complex objects. These choices perform admirably in specific scenarios characterized by regular or well-organized object boundaries but have limitations when applied to images with more flexible and complex geometrical contexts.

Additionally, CNNs are struggling to model the long-

^{*}Equal contribution

range dependencies because of their limited receptive field (Fig. 1(a)). MLPs/ViTs are widely validated for capturing the long-range relation but at the cost of losing the ability for inductive bias or heavy computation burden (*e.g.*, quadratic complexity increases with the increase of the input resolution) [16, 63, 72, 74].). To overcome these limitations, recent methods investigate strategies for complexity reduction. One common approach is to implement MSA within local image regions [48], *e.g.*, a full MSA or a regionfixed anchored stripe MSA is conducted by SwinIR [43] or GRL [41], which still struggles to capture inherent connections among irregular objects. Additionally, an earlier study [94] highlights that smooth image contents occur more frequently than complex image details, suggesting the need for differentiated treatment for different contents.

In this paper, we introduce a novel approach, the Key-Graph Transformer (KGT), to address the limitations above. Our method comprises two core components: the k-nearest neighbors (KNN) based Key-Graph Constructor and a Key-Graph Transformer layer integrated with a novel Key-Graph attention block. Specifically, starting with the lowlevel feature obtained from the convolutional feature extractor, each patch is treated as a node of a graph. Since capturing long-range dependencies among all nodes (Fig. 1(c)) can be highly computationally demanding, we selectively choose k essential nodes (Fig. 1(e)) based on the proposed Key-Graph constructor rather than establishing connections in a sparse yet position-fixed manner. (Fig. 1(d)). This leads to a sparse yet representative graph that connects only the essential nodes, which allows our method to achieve the same receptive field as previous ViTs-based methods while maintaining lower computational costs. The criteria for selecting these nodes are determined by the self-similarity calculated at the beginning of each KGT layer. Then the chosen nodes undergo processing by all the successive Kev-Graph transformer layers. It's worth noting that the implementation of the Key-Graph attention block within each KGT layer is achieved in three interesting manners (*i.e.*, the Triton $[15]^1$, torch-mask, and torch-gather), which will be discussed in our ablation studies. Based on these two components, together with a convolutional operation at the end of each KGT stage, the global information that exists in all the selected nodes is well-aggregated and updated.

In summary, our main contributions are listed as follows:

- 1. We propose a Key-Graph constructor that provides a sparse yet representative *Key-Graph* with the most relevant *k* nodes considered, which works as a reference for the subsequent attention layer, facilitating more efficient attention operations.
- 2. Based on the constructed Key-Graph, we introduce a Key-Graph Transformer layer with a novel Key-Graph

attention block integrated. Notably, the computational complexity can be significantly reduced compared to conventional attention operations.

3. We propose the KGT for IR. Extensive experimental results show that the proposed KGT achieves state-of-theart performance on 6 IR tasks, *i.e.*, deblurring, JPEG compression artifact removal (JPEG CAR), denoising, IR in adverse weather conditions (AWC), demosaicking, and classic image super-resolution (SR).

2. Related Work

Image Restoration (IR), as a long-standing ill-posed inverse problem, is designed to reconstruct the high-quality image from the corresponding degraded counterpart. It has been brought to various real-life scenarios due to its valuable application property [1, 42, 65]. Initially, IR was addressed through model-based solutions, involving the search for solutions to specific formulations. However, with the remarkable advancements in deep neural networks, learning-based approaches have gained increasing popularity. These approaches have been explored from various angles, encompassing both regression-based [10, 41, 43, 44] and generative model-based pipelines [19, 49, 77, 80]. Our focus in this work is to investigate IR under the former pipeline.

Non-Local Priors Modeling in IR. Tradition model-based IR methods reconstruct the image by regularizing the results (e.g., Tikhonov regularization [21]) with formulaic prior knowledge of natural image distribution. However, it's challenging for these model-based methods to recover realistic detailed results with hand-designed priors. Besides, some other classic method finds that self-similarity is an effective prior which leads to an impressive performance [3, 13]. Apart from the traditional methods, the nonlocal prior also has been utilized in modern deep learning networks [41, 45, 75, 92], and it was usually captured by the self-attention mechanism. Especially, KiT [35] proposed to increase the non-local connectivity between patches of different positions via a KNN matching to better capture the non-local relations between the base patch and other patches in every attention operation, this brings huge extra computation costs. DRSformer [8] proposed a topk selection strategy that chooses the most relevant tokens to model the non-local priors for draining after each self-attention operation without reducing the computation complexity. We aim to further improve the effectiveness of the non-local priors from a more efficient graph perspective.

Graph-Perspective Solutions for IR. Graph is usually used to deal with irregular data structures such as point clouds [40, 76], social networks [53], or protein [25]. Recently, it was adapted to process the images in a more flexible manner [22, 24, 27, 52, 66] on various IR tasks, like facial expression restoration [47], image denoising [69], and

¹Open-source GPU programming tool https://openai.com/ research/triton.

artifact reduction [52]. However, most of these solutions for IR mainly extend from graph neural networks (GNNs), which mainly focus on very close neighbor nodes. Merely increasing the depth or width of GNNs proves inadequate for expanding receptive fields [79], as larger GNNs often face optimization challenges like vanishing gradients and over-smoothing problems. [27] construct the graph with transformer-based architecture but in a very expensive manner where each node is connected to all other nodes. In this paper, we integrate graph properties into ViTs by employing a *Key-Graph* for efficient capture of effective non-local priors for IR.

3. Preliminary: Graph Transformer

Graph Transformers generalize Transformers to graphs with all nodes fully connected. Specifically, given input feature $F_{in} \in \mathbb{R}^{H \times W \times C}$, where H, W, and C denote the height, the width, and the channel, respectively. F_{in} is split into Npatches, and the graph nodes are typically assigned based on these patches, forming an unordered node representation $\mathcal{V} = \{v_i | v_i \in \mathbb{R}^{hw \times c}, i = 1, 2, 3, ..., N\}$, where h, w, and c are the height, the width, and the channel of each node. A weighted graph $\mathcal{G} = (\mathcal{V}, \mathcal{E})$, usually described by the weighted adjacency matrix \mathcal{A} , is constructed by adding an edge e_{ji} from v_j to v_i among all the neighbors of v_i in \mathcal{V} .

To get \mathcal{A} , \mathcal{V} is linearly projected into Query (Q), Key (K), and Value (V) matrices (V will be used to conduct the node aggregation with the help of \mathcal{A} later), which are denoted as $Q = \mathcal{V}\mathbf{W}_{qry}$, $K = \mathcal{V}\mathbf{W}_{key}$, and $V = \mathcal{V}\mathbf{W}_{val}$. $\mathbf{W}_{qry/key/val}$ represents the learnable projection weights. Then \mathcal{A} is performed by a softmax function as follows:

$$\mathcal{A}_{ij} = \frac{\exp(Q_i K_j^T)}{\sum_{k=1\dots j} \exp(Q_i K_k^T / \sqrt{d})},\tag{1}$$

where d represents the dimension of Q and K. Then the node feature can be aggregated to \hat{v}_i by:

$$\hat{v}_i = \mathcal{A}_{ij} V_i = \mathcal{A}_{ij} \mathcal{V} \mathbf{W}_{val}.$$
(2)

However, A_{ij} in standard ViTs describes a fully connected graph, *e.g.*, given a sub-graph with a green dog root node shown in Fig. 1(c), the tree-related nodes are also considered. Such dense connection largely limits the efficiency of ViTs on large-scale input. To mitigate this problem, we assumed that for each node, a sub-graph with only the necessary connection is sufficient to find the balance between performance and efficiency. To this end, we aim to achieve a sparse yet representative adjacency matrix A_K which describes a flexible and sparse graph \mathcal{G}_K (Fig. 1(e)) that connect the essential nodes for a destination node.

We adopted the window-wise MSA throughout our method, to streamline our explanation, we select a single

A	lgorithn	1	Key-	Graph	Transf	former	Stage
---	----------	---	------	-------	--------	--------	-------

Input: input feature F_{in} , numbers of KGT layer N_{layer} , KNN
value k, the patched node feature \mathcal{V}
Output: aggregated feature F_{out}
1: $\mathcal{G}_K \leftarrow \text{KeyGraph_Constructor}(\mathcal{V}, k) // \text{Sec. 4.1}$
2: for $i = 1$ to N_{layer} do
3: $Q, K, V \leftarrow \text{Linear_Proj}(\mathcal{V})$
4: $\hat{\mathcal{V}} \leftarrow \text{KeyGraph}_{Att}(Q, K, \mathcal{G}_K) // \text{Sec. 4.2}$
5: $\mathcal{Z} \leftarrow \hat{\mathcal{V}} + \text{FFN}(\hat{\mathcal{V}}) // \text{Sec. 4.2}$
6: end for
7: $F_{out} \leftarrow F_{in} + \operatorname{Conv}(\mathcal{Z})$
8: return F _{out}

window for illustration when discussing the proposed Key-Graph Constructor and Key-Graph Transformer layer. Notations such as F_{in} and \mathcal{V} are also window-size adapted for clarity.

4. Methodology

Unlike conventional approaches that treat F_{in} after the feature extractor as a regular grid of pixels (typical in CNNs) or as a sequence of patches (common in MLPs and ViTs), we adopt a flexible graph representation manner. The overall architecture of the proposed Key-Graph Transformer (KGT) is shown in Fig. 2, and we formalize the pipeline of each KGT stage in Alg. 1. Each step will be introduced in the corresponding subsections in detail. Specifically, at the beginning of each KGT stage, a sparse yet representative graph \mathcal{G}_K will be constructed. The efficiency of graph updating is ensured by the Key-Graph Constructor (Sec. 4.1) in a shared manner within each stage. Simultaneously, the effectiveness is achieved by the Key-Graph Transformer Layer (Sec. 4.2). Conv() is applied together with a residual connection as the last step of Alg. 1. Two interesting discussions (Sec.4.3) are introduced regarding the implementation style of the Key-Graph attention and two topk settings during the training.

4.1. Key-Graph Constructor

The proposed Key-Graph constructor aims to construct a sparse yet representative graph \mathcal{G}_K which will be used for conducting the efficient Key-Graph attention operation for all the following KGT layers within the same stage in a shared manner. Specifically, given \mathcal{V} , an initial fully connected graph \mathcal{G} is constructed by calculating the self-similarity Sim() of \mathcal{V} via naive dot product operation and outputs the corresponding adjacency matrix \mathcal{A} as below:

$$\mathcal{A} = \operatorname{Sim}(i, j) = v_i \cdot v_j^T, \tag{3}$$

which describes the correlation among all the nodes. A higher value indicates a higher correlation. However, in this context, A represents a fully connected dense graph,

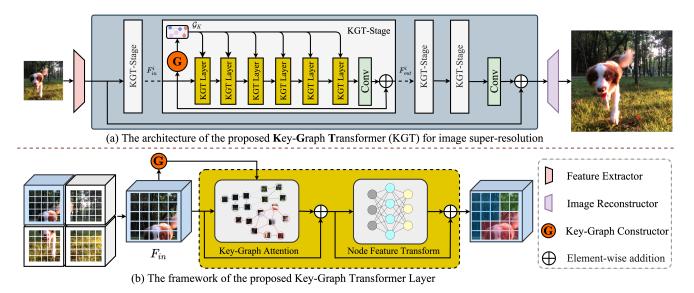


Figure 2. The proposed KGT mainly consists of a convolutional feature extractor, the main body of the proposed KGT for representation learning, and an image reconstructor. The main body shown here is for SR, while the U-shaped structure (Shown in *Appx*.) is used for other IR tasks. (b) The illustration of the Key-Graph Transformer layer within each KGT stage.

wherein all nodes v_j within \mathcal{V} are included in the connectivity of the destination node v_i , irrespective of the degree of semantic relatedness between v_i and v_j .

To mitigate the side effects of nodes with low correlation (e.g.), the tree-related nodes at the upper left part in Fig. 1 (c)) for the green background dog destination node, we keep only k highly related nodes of the destination node v_i and exclude the remainings. This is achieved by a KNN algorithm from \mathcal{A} as follows:

$$\mathcal{A}_{K}(i,j) = \begin{cases} \mathcal{A}(i,j), \ \mathcal{A}(i,j) \ge \operatorname{Sim}(i,)_{k} \ and \ i \neq j \\ 0, \quad otherwise, \end{cases}$$
(4)

where $\operatorname{Sim}(i,)_k$ denotes the k_{th} largest connective value of node v_i with the corresponding node. As a result, \mathcal{G}_K is achieved which contains only the nodes with high correlation (*e.g.*, dog-related nodes in Fig. 1(e)) for the destination node (*e.g.*, the green dog node). We formalize the graph constructor process as KeyGraph_Constructor() in Alg. 1.

Owing to the permutation-invariant property inherent in both the MSA and the FFN within each transformer layer [36, 74], the KGT layer consistently produces identical representations for nodes that share the same attributes, regardless of their positions or the surrounding structures [5]. In other words, nodes at the same location are consistently connected to other nodes possessing the same attributes as they traverse through the various layers within the same stage. This enables \mathcal{G}_K as a reference for each attention block in the subsequent KGT layers within each stage, facilitating efficient attention operations. This is different from the sparse graph (See Fig. 1(d)) that only activates the nodes in a fixed coordinate of a given feature [86].

4.2. Key-Graph Transformer Layer

The proposed Key-Graph Transformer Layer is shown in Fig. 2(b), which mainly consists of a Key-Graph attention block followed by a feed-forward network (FFN).

Fig. 3(b) shows the detailed workflow of the proposed Key-Graph attention block. Initially, the node \mathcal{V} is linear projected via Linear_Proj() (The 3rd step in Alg. 1) into Q, K, and V. Then for each node v_i in Q, instead of calculating the self-attention with all the hw nodes in K, only k essential nodes in K are selected under the guidance of \mathcal{G}_K , forming the \hat{K} . We intuitively show such a process in Fig. 3 (a) and (b). Then the current spare yet representative adjacency matrix \mathcal{A}_K is obtained by:

$$\mathcal{A}_{K}^{att} = \text{Softmax}_{K}(Q\hat{K}^{T}/\sqrt{d}), \tag{5}$$

which captures the pair-wise relation between each destination node v_i in Q with only the k nodes in K that are semantically highly related to v_i in the current KGT layer. For other nodes apart from the selected k nodes, our idea is to keep their position in their corresponding places without any computation. Based on \mathcal{A}_{K}^{att} , the Key-Graph attention outputs the updated node feature $\hat{\mathcal{V}}$ via Eq. 2. This is different from the conventional MSA which calculates the relation of each node in Q and all nodes in K (See the difference between (c) & (e) in Fig. 1). Meanwhile, our Key-Graph attention is also different from the sparse attention [86] where the nodes that need to be collected are always in a fixed position (See the difference between (d) & (e) in Fig. 1). Conversely, our Key-Graph attention block not only significantly reduces the computational complexity from $\mathcal{O}((hw)^2)$ to $\mathcal{O}((hw) \times k)$ within each window,

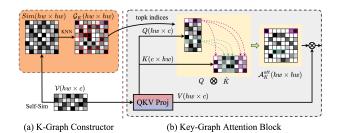


Figure 3. The toy example of k=3 for the illustration of Key-Graph Constructor (a) and the Key-Graph attention (b) within each KGT Layer.

where k < hw, but also provides a more flexible approach to capturing semantically highly related nodes.

Finally, as over-smoothing is prevalent in graphstructured data, it becomes particularly pronounced in deep models [4, 29] even for Transformers [56, 83]. To relieve such loss of distinctive representation [57] and encourage the node feature transformation capacity, we adopted the FFN on each node feature together with a residual connection operation. This process can be formalized as follows:

$$\mathcal{Z} = \hat{\mathcal{V}} + \text{FFN}(\hat{\mathcal{V}}) = \hat{\mathcal{V}} + \sigma(\hat{\mathcal{V}}\mathbf{W}_1)\mathbf{W}_2, \qquad (6)$$

where $\mathcal{Z} \in \mathbb{R}^{hw \times c}$ is the transformed node feature. σ is the activation function. $\mathbf{W_1}$ and $\mathbf{W_2}$ are the learnable weights of two MLPs in FFN().

4.3. Discussion

Implementation of Key-Graph Attention. To achieve the proposed Key-Graph attention operation, we explored three different manners for the detailed implementation, *i.e.*, (i) *Triton*, (ii) *Torch-Gather*, and (iii) *Torch-Mask*. Specifically, (i) is based on FlashAttention [15], and a customized GPU kernel is written for the operators proposed in this paper. Parallel GPU kernels are called for the nodes during run time. (ii) means that we use the 'torch.gather()' function in PyTorch to choose the corresponding Q_{gather} and K_{gather} based on \mathcal{G}_K , then the attention operation shown in Eq. 5 is conducted between Q_{gather} and K_{gather} . (iii) denotes that we keep only the value of selected nodes of \mathcal{A}_K and omitting other nodes with low correlation via assigning those values to $-\infty$ guided by \mathcal{G}_K . We will discuss the pros and cons of these manners in Sec. 5.1.

Fixed topk vs. Random topk Training Strategies. For fixed topk strategy, k is fixed to 512 during training. For random topk, k is randomly selected from the values [64, 128, 192, 256, 384, 512] during training. Note that during inference k is configured to the specified value according to the computational budget.

5. Experiments

In this section, we first analyze three important ablation studies of the proposed KGT, followed by extensive experi-




Figure 4. Ablation study on the impact of k. The size of the circle denotes the FLOPs. The k on the horizontal axis is the one used during inference.

ments on **6** IR tasks, which include image deblurring, JPEG CAR, image denoising, IR in AWC, image demosaicking, and image SR. Note that we adopt two base architectures, *i.e.*, the multi-stage one for image SR and the U-shaped one for the rest IR tasks. More details about the architecture design, training protocols, the training/testing dataset, and additional visual results are shown in the *Appendix (Appx.)*. In addition, the best and the second-best quantitative results are reported in red and blue, respectively. Note that † denotes a single model that is trained to handle multiple degradation levels *i.e.*, noise levels, and quality factors.

5.1. Ablation Study

The impact of the implementation of Key-Graph Attention is assessed in terms of (i) *Triton*, (ii) *Torch-Gather*, and (iii) *Torch-Mask* under different numbers of N (various from 512 to 8192) and K (various from 32 to 512). The results of the GPU memory footprint are shown in Tab. 1, which indicate that *Torch-Gather* brings no redundant computation while requiring a large memory footprint. Though *Torch-Mask* brings the GPU memory increase, the increment is affordable compared to *Torch-Gather* and also easy to implement. *Triton* largely saves the GPU memory while at the cost of slow inference and difficult implementation for the back-propagation process. To optimize the efficiency of our KGT, we recommend employing *Torch-Mask* during training and *Triton* during inference, striking a balance between the efficiency and the GPU memory requirement.

The Impact of the k in Key-Graph Constructor. Two interesting phenomena are observed from the results shown in Fig. 4 regarding the two topk training strategies (See Sec. 4.3). (1) The randomly sampled strategy has a very stable and better performance compared to the fixed topk manner especially when the k is fixed to a small number (*i.e.*, 64, 128, 256). (2) The PSNR can largely increase with the increase of k in a fixed manner. We conclude that a random sampled strategy is more general and stable. It can also make the inference process more flexible regarding different computation resources. More ablation results can be found in our *Appx*. about the effect of the noise level and quality factor for denoising and JPEG CAR.

Efficiency Analysis. We compare our KGT with 4 recent promising methods SwinIR, ART, CAT, and HAT-S, and

Table 1. GPU memory footprint of different implementations (*i.e.*, Triton, Torch-Gather, and Torch-Mask) of our key-graph attention block. N is the number of tokens and k is the number of nearest neighbors. OOM denotes "out of memory".

N	Triton	Torch-Gather	Torch-Mask				
512	0.27 GB	0.66 GB	0.36 GB				
1024	0.33 GB	1.10 GB	0.67 GB				
2048	0.68 GB	2.08 GB	1.91 GB				
4096	2.61 GB	4.41 GB	6.83 GB				
			AC 44 CD				
8192	10.21 GB	10.57 GB	26.42 GB				
8192 k	10.21 GB Triton	Torch-Gather	26.42 GB Torch-Mask				
k	Triton	Torch-Gather	Torch-Mask				
k 32	Triton 5.51 GB	Torch-Gather 15.00 GB	Torch-Mask 13.68 GB				
k 32 64	Triton 5.51 GB 5.82 GB	Torch-Gather 15.00 GB 27.56 GB	Torch-Mask 13.68 GB 13.93 GB				

Table 2. *Single-image motion deblurring* results. GoPro [54] dataset is used for training.

	Gol	Pro	HI	DE	Aver	rage
Method	PSNR↑	SSIM↑	PSNR↑	SSIM↑	PSNR↑	SSIM↑
DeblurGAN [32]	28.70	0.858	24.51	0.871	26.61	0.865
Nah et al. [54]	29.08	0.914	25.73	0.874	27.41	0.894
DeblurGAN-v2 [33]	29.55	0.934	26.61	0.875	28.08	0.905
SRN [71]	30.26	0.934	28.36	0.915	29.31	0.925
Gao et al. [18]	30.90	0.935	29.11	0.913	30.01	0.924
DBGAN [88]	31.10	0.942	28.94	0.915	30.02	0.929
MT-RNN [58]	31.15	0.945	29.15	0.918	30.15	0.932
DMPHN [84]	31.20	0.940	29.09	0.924	30.15	0.932
Suin et al. [70]	31.85	0.948	29.98	0.930	30.92	0.939
CODE [93]	31.94	-	29.67	-	30.81	-
SPAIR [59]	32.06	0.953	30.29	0.931	31.18	0.942
MIMO-UNet+ [12]	32.45	0.957	29.99	0.930	31.22	0.944
IPT [6]	32.52	-	-	-	-	-
MPRNet [81]	32.66	0.959	30.96	0.939	31.81	0.949
KiT [35]	32.70	0.959	30.98	0.942	31.84	0.951
Restormer [82]	32.92	0.961	31.22	0.942	32.07	0.952
Ren et al. [64]	33.20	0.963	30.96	0.938	32.08	0.951
KGT (ours)	33.44	0.964	31.05	0.941	32.25	0.953

Table 3. The comparison of different methods regarding the parameters, runtime, and PSNR on Urban100 for $\times 4$ SR.

Method	Params (M)	Runtime (ms)	PSNR
SwinIR [43]	11.90	152.24	27.45
ART [86]	16.55	248.26	27.77
CAT [11]	16.60	357.97	27.89
HAT-S [9]	9.62	306.30	27.87
HAT [9]	20.62	368.61	28.37
KGT-S (Ours)	12.02	211.42	28.34

Table 4. The parameters and FLOPs comparison between SwinIR [43] and KGT for image denoising.

Method	Input Size	Params (M)	FLOPs (B)
SwinIR [43]	[1, 3, 256, 256]	11.75	752.13
KGT (Ours)	[1, 3, 256, 256]	25.85	134.57

HAT for x4 SR on the Urban100 dataset. The trainable parameters, the runtime, and the PSNR are reported in Tab. 3. It shows that: 1) Among all the methods, HAT and KGT-S achieve 1st-class PSNR performances, reaching 28.37dB and 28.34dB, while KGT-S is much faster and has 41.7% fewer parameters than HAT. 2) SwinIR runs a bit faster than KGT-S but with a PSNR loss of 0.89 dB. Compared with ART, HAT, and HAT-S, our KGT-S is faster and more accurate. In addition, the parameters and the FLOPs comparison between SwinIR and our KGT for denoising are reported in Tab. 4. It reveals that despite SwinIR having fewer training parameters, its FLOPs significantly surpass our KGT.

The Impact of One Model is Trained to Handle Multiple Degradation Levels. Denoising and JPEG CAR are adopted for both the color and grayscale images. For denoising, Sigma is set to 15, 25, 50, and 75. For JEPG CAR, QF is set to 10, 20, 30, 40, 50, 60, 70, 80, and 90. The results in Fig. 5 indicate that the PSNR for both tasks across




Figure 5. One model is trained to handle multiple degradation levels for denoising (a-b) and JPEG CAR (c-d).

all the datasets, under both color and grayscale settings, decreases when the degraded level increases. However, the proposed KGT can still outperform other comparison methods on various methods (See Tab. 9 and Tab. 6). It's clear that training a single model to handle multiple degradation levels results in enhanced generalization, albeit with a slight trade-off in performance compared to its counterpart, where a distinct model is trained for each degradation level.

5.2. Evaluation of KGT on Various IR Tasks

Evaluation on Image deblurring. Tab. 2 shows the quantitative results for single image motion deblurring on synthetic datasets (GoPro [54], HIDE [68]). Compared to the previous state-of-the-art Restormer [82], the proposed KGT achieves significant PSNR improvement of 0.52 dB on the GoPro dataset and the second-best performance on HIDE dataset. Visual results are shown in the *Appx*.

Evaluation on JPEG CAR. The experiments for both grayscale and color images are conducted with 4 image quality factors ranging from 10 to 40 under two settings (*i.e.*, \dagger a single model is trained to handle multiple quality factors, and each model for each quality). The quantitative results for color images in *Appx*. show that our KGT achieves the best results on all the test sets and quality factors among all compared methods like QGAC, FBCNN,

Table 5. Grayscale image JPEG compression artifact removal results.

G		JP	EG	†Dn0	CNN3	†DR	UNet	†KGT	(Ours)	GR	L-S	Sw	inIR	A	RT	C	AT	KGT	(Ours)
Set	QF	PSNR	SSIM																
S	10	27.82	0.7600	29.40	0.8030	30.16	0.8234	30.26	0.8240	30.20	0.8286	30.27	0.8249	30.27	0.8258	30.26	0.8250	30.36	0.8267
sic?	20	30.12	0.8340	31.63	0.8610	32.39	0.8734	32.52	0.8740	32.49	0.8776	32.52	0.8748	-	-	32.57	0.8754	32.58	0.8748
las	30	31.48	0.8670	32.91	0.8860	33.59	0.8949	33.74	0.8955	33.72	0.8985	33.73	0.8961	33.74	0.8964	33.77	0.8964	33.77	0.8958
U	40	32.43	0.8850	33.77	0.9000	34.41	0.9075	34.55	0.9078	34.53	0.9107	34.52	0.9082	34.55	0.9086	34.58	0.9087	34.57	0.9080
	10	27.77	0.7730	29.19	0.8120	29.79	0.8278	29.84	0.8323	29.82	0.8323	29.86	0.8287	29.89	0.8300	29.89	0.8295	29.92	0.8360
E1	20	30.07	0.8510	31.59	0.8800	32.17	0.8899	32.23	0.8949	32.22	0.8930	32.25	0.8909	-	-	32.30	0.8913	32.28	0.8950
Ν	30	31.41	0.8850	32.98	0.9090	33.59	0.9166	33.65	0.9213	33.65	0.9190	33.69	0.9174	33.71	0.9178	33.73	0.9177	33.69	0.9201
Π	40	32.35	0.9040	33.96	0.9250	34.58	0.9312	34.65	0.9329	34.64	0.9331	34.67	0.9317	34.70	0.9322	34.72	0.9320	34.67	0.9345
0	10	26.33	0.7816	28.54	0.8484	30.31	0.8745	30.81	0.8885	30.70	0.8875	30.55	0.8835	30.87	0.8894	30.81	0.8866	31.15	0.8941
110	20	28.57	0.8545	31.01	0.9050	32.81	0.9241	33.33	0.9266	33.24	0.9270	33.12	0.9190	-	-	33.38	0.9269	33.51	0.9272
baı	30	30.00	0.9013	32.47	0.9312	34.23	0.9414	34.74	0.9446	34.67	0.9430	34.58	0.9417	34.81	0.9442	34.81	0.9449	34.84	0.9462
ŋ	40	31.06	0.9215	33.49	0.9412	35.20	0.9547	35.69	0.9447	35.62	0.9519	35.50	0.9515	35.73	0.9553	35.73	0.9511	35.75	0.9550

Table 6. Color image JPEG compression artifact removal results.

Set	QF	JP	JPEG		†QGAC [17]		† FBCNN † [28]		UNet 90]	†KGT	(Ours)		inIR [3]	GRL-S [41]		KGT (Ours)	
		PSNR	SSIM	PSNR	SSIM	PSNR	SSIM	PSNR	SSIM	PSNR	SSIM	PSNR	SSIM	PSNR	SSIM	PSNR	SSIM
	10	25.69	0.7430	27.62	0.8040	27.77	0.8030	27.47	0.8045	28.19	0.8146	28.06	0.8129	28.13	0.8139	28.31	0.8176
Ē	20	28.06	0.8260	29.88	0.8680	30.11	0.8680	30.29	0.8743	30.53	0.8781	30.44	0.8768	30.49	0.8776	30.61	0.8792
2	30	29.37	0.8610	31.17	0.8960	31.43	0.8970	31.64	0.9020	31.89	0.9051	31.81	0.9040	31.85	0.9045	31.94	0.9058
Ι	40	30.28	0.8820	32.05	0.9120	32.34	0.9130	32.56	0.9174	32.81	0.9201	32.75	0.9193	32.79	0.9195	32.85	0.9204
0	10	25.84	0.7410	27.74	0.8020	27.85	0.7990	27.62	0.8001	28.25	0.8076	28.22	0.8075	28.26	0.8083	28.37	0.8102
BSDS500	20	28.21	0.8270	30.01	0.8690	30.14	0.8670	30.39	0.8711	30.55	0.8738	30.54	0.8739	30.57	0.8746	30.63	0.8750
Ğ	30	29.57	0.8650	31.330	0.8980	31.45	0.8970	31.73	0.9003	31.90	0.9026	31.90	0.9025	31.92	0.9030	31.96	0.9035
Be	40	30.52	0.8870	32.25	0.9150	32.36	0.9130	32.66	0.9168	32.84	0.9190	32.84	0.9189	32.86	0.9192	32.88	0.9193

Table 7. Image Restoration in adverse weather conditions.

Table 8. Image demosaicking results.

Туре	Test1 (rain+	fog)	SnowTest100	k-L	RainDro	op
Type	Method	PSNR	Method	PSNR	Method	PSNR
	pix2pix [26]	19.09	DesnowNet [46]	27.17	AttGAN [60]	30.55
ĥc	HRGAN [37]	21.56	JSTASR [7]	25.32	Quan [62]	31.44
Task Specific	SwinIR [43]	23.23	SwinIR	28.18	SwinIR	30.82
S						
	MPRNet [81]	21.90	DDMSNET [89]	28.85	CCN [61]	31.34
μ.	All-in-One [38]	24.71	All-in-One	28.33	All-in-One	31.12
Multi Task	TransWea. [73]	27.96	TransWea.	28.48	TransWea.	28.84
ΣĤ	KGT (Ours)	29.57	KGT (Ours)	30.76	KGT (Ours)	30.82

DRUNet, SwinIR, and GRL-S. For grayscale, the results are shown in *Appx*. also validate that our KGT outperforms all other methods like DnCNN-3, DRUNet, GRL-S, SwinIR, ART, and CAT under both settings. The visual comparisons in the *Appx*. further supports the effectiveness of our method.

Evaluation on Image Denoising. We show color and grayscale image denoising results in Tab. 9 under two settings (*i.e.*, \dagger one model for all noise levels $\sigma = \{15, 25, 50\}$ and each model for each noise level). For a fair comparison, both the parameter and accuracy are reported for all the methods. For \dagger , our KGT performs better on all test sets for color and grayscale image denoising compared to others. It's worth noting that we outperform DRUNet and Restormer with lower trainable parameters. For another setting, our KGT also archives better results on CBSD68 and

Urban100 for color image denoising, and on Set12 and Urban100 for grayscale denoising. These interesting comparisons validate the effectiveness of the proposed KGT and also indicate that KGT has a higher generalization ability. The visual results in *Appx*. also support that the proposed KGT can remove heavy noise corruption and preserve high-frequency image details, resulting in sharper edges and more natural textures without over-smoothness or over-sharpness problems.

Evaluation in AWC. We validate KGT in adverse weather conditions like rain+fog (Test1), snow (SnowTest100K), and raindrops (RainDrop). PSNR is reported in Tab. 7. Our method achieves the best performance on Test1 (*i.e.*, 5.76% improvement) and SnowTest100k-L (*i.e.* 8.01% improvement), while the second-best PSNR on RainDrop compared to all other methods. The visual comparison is in our *Appx*.

						Color					Grayscale								
Method	# P	(CBSD6	8	M	[cMast	er	U	rban1(00		Set12			BSD68	;	U	rban1	00
		$\sigma {=} 15$	$\sigma{=}25$	$\sigma{=}50$	$\sigma = 15$	$\sigma{=}25$	$\sigma{=}50$	$\sigma = 15$	$\sigma {=} 25$	$\sigma{=}50$	$\sigma = 15$	$\sigma{=}25$	$\sigma{=}50$	$\sigma = 15$	$\sigma{=}25$	$\sigma{=}50$	$\sigma = 15$	$\sigma {=} 25$	$\sigma {=} 50$
†DnCNN [30]	0.56	33.90	31.24	27.95	33.45	31.52	28.62	32.98	30.81	27.59	32.67	30.35	27.18	31.62	29.16	26.23	32.28	29.80	26.35
†FFDNet [87]	0.49	33.87	31.21	27.96	34.66	32.35	29.18	33.83	31.40	28.05	32.75	30.43	27.32	31.63	29.19	26.29	32.40	29.90	26.50
†IRCNN	0.19	33.86	31.16	27.86	34.58	32.18	28.91	33.78	31.20	27.70	32.76	30.37	27.12	31.63	29.15	26.19	32.46	29.80	26.22
†DRUNet [90]	32.64	34.30	31.69	28.51	35.40	33.14	30.08	34.81	32.60	29.61	33.25	30.94	27.90	31.91	29.48	26.59	33.44	31.11	27.96
†Restormer [82]	26.13	34.39	31.78	28.59	35.55	33.31	30.29	35.06	32.91	30.02	33.35	31.04	28.01	31.95	29.51	26.62	33.67	31.39	28.33
†KGT (Ours)	25.82	34.42	31.78	28.57	35.65	33.40	30.34	35.37	33.26	30.41	33.47	31.16	28.12	31.95	29.49	26.54	34.05	31.84	28.83
DnCNN [30]	0.56	33.90	31.24	27.95	33.45	31.52	28.62	32.98	30.81	27.59	32.86	30.44	27.18	31.73	29.23	26.23	32.64	29.95	26.26
RNAN [92]	8.96	-	-	28.27	-	-	29.72	-	-	29.08	-	-	27.70	-	-	26.48	-	-	27.65
IPT [6]	115.33	-	-	28.39	-	-	29.98	-	-	29.71	-	-	-	-	-	-	-	-	-
EDT-B [39]	11.48	34.39	31.76	28.56	35.61	33.34	30.25	35.22	33.07	30.16	-	-	-	-	-	-	-	-	-
DRUNet [90]	32.64	34.30	31.69	28.51	35.40	33.14	30.08	34.81	32.60	29.61	33.25	30.94	27.90	31.91	29.48	26.59	33.44	31.11	27.96
SwinIR [43]	11.75	34.42	31.78	28.56	35.61	33.20	30.22	35.13	32.90	29.82	33.36	31.01	27.91	31.97	29.50	26.58	33.70	31.30	27.98
Restormer [82]	26.13	34.40	31.79	28.60	35.61	33.34	30.30	35.13	32.96	30.02	33.42	31.08	28.00	31.96	29.52	26.62	33.79	31.46	28.29
Xformer [85]	25.23	34.43	31.82	28.63	35.68	33.44	30.38	35.29	33.21	30.36	33.46	31.16	28.10	31.98	29.55	26.65	33.98	31.78	28.71
KGT (Ours)	25.82	34.43	31.79	28.60	35.65	33.43	30.38	35.38	33.29	30.51	33.48	31.18	28.14	31.97	29.52	26.53	34.09	31.87	28.86

Table 9. Color and grayscale image denoising results. Both model complexity and accuracy are shown for better comparison.

Table 10. Classical image SR results. Both lightweight and accurate models are summarized.

Method	Scale	Params	S	et5	Se	t14	BS	D100	Urb	an100	Man	ga109
Methou	State	[M]	PSNR	SSIM								
RCAN [91]	×2	15.44	38.27	0.9614	34.12	0.9216	32.41	0.9027	33.34	0.9384	39.44	0.9786
SAN [14]	×2	15.71	38.31	0.9620	34.07	0.9213	32.42	0.9028	33.10	0.9370	39.32	0.9792
HAN [55]	$\times 2$	63.61	38.27	0.9614	34.16	0.9217	32.41	0.9027	33.35	0.9385	39.46	0.9785
IPT [6]	×2	115.48	38.37	-	34.43	-	32.48	-	33.76	-	-	-
SwinIR [43]	×2	11.75	38.42	0.9623	34.46	0.9250	32.53	0.9041	33.81	0.9427	39.92	0.9797
CAT-A [11]	×2	16.46	38.51	0.9626	34.78	0.9265	32.59	0.9047	34.26	0.9440	40.10	0.9805
ART [86]	$\times 2$	16.40	38.56	0.9629	34.59	0.9267	32.58	0.9048	34.30	0.9452	40.24	0.9808
EDT [39]	×2	11.48	38.63	0.9632	34.80	0.9273	32.62	0.9052	34.27	0.9456	40.37	0.9811
KGT-S (Ours)	×2	11.87	38.57	0.9651	34.99	0.9300	32.65	0.9078	34.86	0.9472	40.45	0.9824
KGT-B (Ours)	×2	19.90	38.61	0.9654	35.08	0.9304	32.69	0.9084	34.99	0.9455	40.59	0.9830
RCAN [91]	×3	15.63	34.74	0.9299	30.65	0.8482	29.32	0.8111	29.09	0.8702	34.44	0.9499
SAN [14]	×3	15.90	34.75	0.9300	30.59	0.8476	29.33	0.8112	28.93	0.8671	34.30	0.9494
HAN [55]	×3	64.35	34.75	0.9299	30.67	0.8483	29.32	0.8110	29.10	0.8705	34.48	0.9500
NLSA [50]	×3	45.58	34.85	0.9306	30.70	0.8485	29.34	0.8117	29.25	0.8726	34.57	0.9508
IPT [6]	×3	115.67	34.81	-	30.85	-	29.38	-	29.49	-	-	-
SwinIR [43]	×3	11.94	34.97	0.9318	30.93	0.8534	29.46	0.8145	29.75	0.8826	35.12	0.9537
CAT-A [11]	×3	16.64	35.06	0.9326	31.04	0.8538	29.52	0.8160	30.12	0.8862	35.38	0.9546
ART [86]	×3	16.58	35.07	0.9325	31.02	0.8541	29.51	0.8159	30.10	0.8871	35.39	0.9548
EDT [39]	×3	11.66	35.13	0.9328	31.09	0.8553	29.53	0.8165	30.07	0.8863	35.47	0.9550
KGT-S (Ours)	×3	12.05	34.99	0.9366	31.23	0.8594	29.53	0.8223	30.71	0.8950	35.52	0.9573
KGT-B (Ours)	×3	20.08	35.03	0.9371	31.29	0.8603	29.54	0.8227	30.87	0.9012	35.60	0.9581
RCAN [91]	×4	15.59	32.63	0.9002	28.87	0.7889	27.77	0.7436	26.82	0.8087	31.22	0.9173
SAN [14]	×4	15.86	32.64	0.9003	28.92	0.7888	27.78	0.7436	26.79	0.8068	31.18	0.9169
HAN [55]	×4	64.20	32.64	0.9002	28.90	0.7890	27.80	0.7442	26.85	0.8094	31.42	0.9177
IPT [6]	×4	115.63	32.64	-	29.01	-	27.82	-	27.26	-	-	-
SwinIR [43]	×4	11.90	32.92	0.9044	29.09	0.7950	27.92	0.7489	27.45	0.8254	32.03	0.9260
CAT-A [11]	×4	16.60	33.08	0.9052	29.18	0.7960	27.99	0.7510	27.89	0.8339	32.39	0.9285
ART [86]	$\times 4$	16.55	33.04	0.9051	29.16	0.7958	27.97	0.751	27.77	0.8321	32.31	0.9283
EDT [39]	$\times 4$	11.63	33.06	0.9055	29.23	0.7971	27.99	0.7510	27.75	0.8317	32.39	0.9283
KGT-S (Ours)	×4	12.02	33.02	0.9082	29.29	0.8026	27.96	0.7582	28.34	0.8467	32.48	0.9322
KGT-B (Ours)	×4	20.04	33.08	0.9090	29.34	0.8037	27.98	0.7599	28.51	0.8467	32.56	0.9335

Evaluation on Image Demosaicking. The quantitative results shown in 8 indicate that the proposed KGT archives the best performance on both the Kodak and MaMaster test sets. Especially, 0.05dB and 0.45dB absolute improvement compared to the current state-of-the-art.

Evaluation on SR. For the classical image SR, we compared our KGT with both recent lightweight and accurate SR models, and the quantitative results are shown in Tab. 10. Compared to EDT, KGT-base achieves significant improvements on Urban100 (*i.e.*, 0.72 dB and 0.76dB for x2 and x4 SR) and Manga109 datasets (*i.e.*, 0.22dB and 0.17 dB for x2 and x4 SR). Furthermore, even the KGT-small consistently ranks as the runner-up in terms of performance across the majority of test datasets, all while maintaining a reduced number of trainable parameters. The visual results shown in Fig. 6 also validate the effectiveness of the pro-

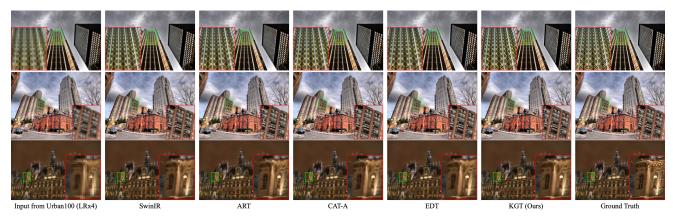


Figure 6. Visual comparison of classical image SR (x4) on Urban100. Best viewed by zooming.

posed KGT in restoring more details and structural content.

6. Conclusion

In this paper, for the first time, we utilize ViTs from the graph perspective specifically tailored for IR with the proposed KGT for both the widely-used multi-stage (For image SR) and the U-shaped architectures (For other IR tasks). In particular, a Key-Graph is constructed that can capture the complex relation of each node feature with only the most relevant topk nodes with the proposed Key-Graph constructor instead of a dense fully connected graph. Then the Key-Graph is shared with all the KGT layers within the same stage, which enables the Key-Graph Attention to capture fewer but the key relation of each node. As a result, KGT leads to the window-wise computation complexity reduced from $\mathcal{O}((hw)^2)$ to $\mathcal{O}((hw) \times k)$, which largely released the potential of ViTs in a sparse yet representative manner. Extensive experiments on 6 IR tasks validated the effectiveness of the proposed KGT and the results demonstrate that the proposed KGT achieves new state-of-the-art performance. Our KGT reveals that the global cues are essential, but not all the global cues are necessary. The code will be available.

References

- Mark R Banham and Aggelos K Katsaggelos. Digital image restoration. *IEEE signal processing magazine*, 14(2):24–41, 1997. 2
- [2] Christopher M Bishop and Nasser M Nasrabadi. *Pattern* recognition and machine learning. Springer, 2006. 1
- [3] Antoni Buades, Bartomeu Coll, and J-M Morel. A non-local algorithm for image denoising. In 2005 IEEE computer society conference on computer vision and pattern recognition (CVPR'05), pages 60–65. Ieee, 2005. 2
- [4] Deli Chen, Yankai Lin, Wei Li, Peng Li, Jie Zhou, and Xu Sun. Measuring and relieving the over-smoothing problem for graph neural networks from the topological view. In *Proceedings of the AAAI conference on artificial intelligence*, pages 3438–3445, 2020. 5

- [5] Dexiong Chen, Leslie O'Bray, and Karsten Borgwardt. Structure-aware transformer for graph representation learning. In *International Conference on Machine Learning*, pages 3469–3489. PMLR, 2022. 4
- [6] Hanting Chen, Yunhe Wang, Tianyu Guo, Chang Xu, Yiping Deng, Zhenhua Liu, Siwei Ma, Chunjing Xu, Chao Xu, and Wen Gao. Pre-trained image processing transformer. In *Proceedings of the IEEE/CVF Conference on Computer Vision and Pattern Recognition*, pages 12299–12310, 2021. 6, 8
- [7] Wei-Ting Chen, Hao-Yu Fang, Jian-Jiun Ding, Cheng-Che Tsai, and Sy-Yen Kuo. Jstasr: Joint size and transparencyaware snow removal algorithm based on modified partial convolution and veiling effect removal. In *Proceedings of the European Conference on Computer Vision*, pages 754– 770. Springer, 2020. 7
- [8] Xiang Chen, Hao Li, Mingqiang Li, and Jinshan Pan. Learning a sparse transformer network for effective image deraining. In *Proceedings of the IEEE/CVF Conference on Computer Vision and Pattern Recognition*, pages 5896–5905, 2023. 2
- [9] Xiangyu Chen, Xintao Wang, Jiantao Zhou, Yu Qiao, and Chao Dong. Activating more pixels in image superresolution transformer. In *Proceedings of the IEEE/CVF Conference on Computer Vision and Pattern Recognition*, pages 22367–22377, 2023. 6
- [10] Yinbo Chen, Sifei Liu, and Xiaolong Wang. Learning continuous image representation with local implicit image function. In *Proceedings of the IEEE/CVF conference on computer vision and pattern recognition*, pages 8628–8638, 2021. 2
- [11] Zheng Chen, Yulun Zhang, Jinjin Gu, Linghe Kong, Xin Yuan, et al. Cross aggregation transformer for image restoration. Advances in Neural Information Processing Systems, 35:25478–25490, 2022. 6, 8
- [12] Sung-Jin Cho, Seo-Won Ji, Jun-Pyo Hong, Seung-Won Jung, and Sung-Jea Ko. Rethinking coarse-to-fine approach in single image deblurring. In *ICCV*, 2021. 6
- [13] Kostadin Dabov, Alessandro Foi, Vladimir Katkovnik, and Karen Egiazarian. Image denoising by sparse 3-d transformdomain collaborative filtering. *IEEE Transactions on image processing*, 16(8):2080–2095, 2007. 2

- [14] Tao Dai, Jianrui Cai, Yongbing Zhang, Shu-Tao Xia, and Lei Zhang. Second-order attention network for single image super-resolution. In *IEEE Conference on Computer Vision* and Pattern Recognition, pages 11065–11074, 2019. 8
- [15] Tri Dao, Daniel Y. Fu, Stefano Ermon, Atri Rudra, and Christopher Ré. FlashAttention: Fast and memory-efficient exact attention with IO-awareness. In Advances in Neural Information Processing Systems, 2022. 2, 5
- [16] Alexey Dosovitskiy, Lucas Beyer, Alexander Kolesnikov, Dirk Weissenborn, Xiaohua Zhai, Thomas Unterthiner, Mostafa Dehghani, Matthias Minderer, Georg Heigold, Sylvain Gelly, et al. An image is worth 16x16 words: Transformers for image recognition at scale. In *International Conference on Learning Representations (ICLR)*, 2020. 1, 2
- [17] Max Ehrlich, Larry Davis, Ser-Nam Lim, and Abhinav Shrivastava. Quantization guided jpeg artifact correction. In *European Conference on Computer Vision*, pages 293–309. Springer, 2020. 7
- [18] Hongyun Gao, Xin Tao, Xiaoyong Shen, and Jiaya Jia. Dynamic scene deblurring with parameter selective sharing and nested skip connections. In CVPR, 2019. 6
- [19] Sicheng Gao, Xuhui Liu, Bohan Zeng, Sheng Xu, Yanjing Li, Xiaoyan Luo, Jianzhuang Liu, Xiantong Zhen, and Baochang Zhang. Implicit diffusion models for continuous super-resolution. In *Proceedings of the IEEE/CVF Conference on Computer Vision and Pattern Recognition*, pages 10021–10030, 2023. 2
- [20] Michaël Gharbi, Gaurav Chaurasia, Sylvain Paris, and Frédo Durand. Deep joint demosaicking and denoising. ACM Transactions on Graphics (ToG), 35(6):1–12, 2016. 7
- [21] Gene H Golub, Per Christian Hansen, and Dianne P O'Leary. Tikhonov regularization and total least squares. *SIAM jour-nal on matrix analysis and applications*, 21(1):185–194, 1999. 2
- [22] Marco Gori, Gabriele Monfardini, and Franco Scarselli. A new model for learning in graph domains. In *Proceedings*. 2005 IEEE International Joint Conference on Neural Networks, 2005., pages 729–734. IEEE, 2005. 2
- [23] Yu Guo, Qiyu Jin, Gabriele Facciolo, Tieyong Zeng, and Jean-Michel Morel. Residual learning for effective joint demosaicing-denoising. arXiv preprint arXiv:2009.06205, 2020. 7
- [24] Kai Han, Yunhe Wang, Jianyuan Guo, Yehui Tang, and Enhua Wu. Vision gnn: An image is worth graph of nodes. Advances in Neural Information Processing Systems, 35:8291– 8303, 2022. 2
- [25] John Ingraham, Vikas Garg, Regina Barzilay, and Tommi Jaakkola. Generative models for graph-based protein design. Advances in neural information processing systems, 32, 2019. 2
- [26] Phillip Isola, Jun-Yan Zhu, Tinghui Zhou, and Alexei A Efros. Image-to-image translation with conditional adversarial networks. In *Proceedings of the IEEE conference on computer vision and pattern recognition*, pages 1125–1134, 2017. 7
- [27] Bo Jiang, Yao Lu, Xiaosheng Chen, Xinhai Lu, and Guangming Lu. Graph attention in attention network for image

denoising. IEEE Transactions on Systems, Man, and Cybernetics: Systems, 2023. 2, 3

- [28] Jiaxi Jiang, Kai Zhang, and Radu Timofte. Towards flexible blind jpeg artifacts removal. In *Proceedings of the IEEE/CVF International Conference on Computer Vision*, pages 4997–5006, 2021. 7
- [29] Nicolas Keriven. Not too little, not too much: a theoretical analysis of graph (over) smoothing. Advances in Neural Information Processing Systems, 35:2268–2281, 2022. 5
- [30] Daisuke Kiku, Yusuke Monno, Masayuki Tanaka, and Masatoshi Okutomi. Beyond color difference: Residual interpolation for color image demosaicking. *IEEE Transactions on Image Processing*, 25(3):1288–1300, 2016. 8
- [31] Filippos Kokkinos, Stamatios Lefkimmiatis, and B A. Iterative joint image demosaicking and denoising using a residual denoising network. *IEEE Transactions on Image Processing*, 28(8):4177–4188, 2019. 7
- [32] Orest Kupyn, Volodymyr Budzan, Mykola Mykhailych, Dmytro Mishkin, and Jiří Matas. DeblurGAN: Blind motion deblurring using conditional adversarial networks. In IEEE Conference on Computer Vision and Pattern Recognition, 2018. 6
- [33] Orest Kupyn, Tetiana Martyniuk, Junru Wu, and Zhangyang Wang. DeblurGAN-v2: Deblurring (orders-of-magnitude) faster and better. In *Proceedings of the IEEE/CVF International Conference on Computer Vision*, 2019. 6
- [34] Yann LeCun, Léon Bottou, Yoshua Bengio, and Patrick Haffner. Gradient-based learning applied to document recognition. *Proceedings of the IEEE*, 86(11):2278–2324, 1998.
- [35] Hunsang Lee, Hyesong Choi, Kwanghoon Sohn, and Dongbo Min. Knn local attention for image restoration. In Proceedings of the IEEE/CVF Conference on Computer Vision and Pattern Recognition, pages 2139–2149, 2022. 2, 6
- [36] Juho Lee, Yoonho Lee, Jungtaek Kim, Adam Kosiorek, Seungjin Choi, and Yee Whye Teh. Set transformer: A framework for attention-based permutation-invariant neural networks. In *International conference on machine learning*, pages 3744–3753. PMLR, 2019. 4
- [37] Ruoteng Li, Loong-Fah Cheong, and Robby T Tan. Heavy rain image restoration: Integrating physics model and conditional adversarial learning. In *Proceedings of the IEEE/CVF Conference on Computer Vision and Pattern Recognition*, pages 1633–1642, 2019. 7
- [38] Ruoteng Li, Robby T Tan, and Loong-Fah Cheong. All in one bad weather removal using architectural search. In Proceedings of the IEEE/CVF conference on computer vision and pattern recognition, pages 3175–3185, 2020. 7
- [39] Wenbo Li, Xin Lu, Jiangbo Lu, Xiangyu Zhang, and Jiaya Jia. On efficient transformer and image pre-training for lowlevel vision. arXiv preprint arXiv:2112.10175, 2021. 8
- [40] Yawei Li, He Chen, Zhaopeng Cui, Radu Timofte, Marc Pollefeys, Gregory Chirikjian, and Luc Van Gool. Towards efficient graph convolutional networks for point cloud handling. In *Proceedings of the IEEE International Conference* on Computer Vision, pages 2144–2153, 2021. 2

- [41] Yawei Li, Yuchen Fan, Xiaoyu Xiang, Denis Demandolx, Rakesh Ranjan, Radu Timofte, and Luc Van Gool. Efficient and explicit modelling of image hierarchies for image restoration. In *Proceedings of the IEEE/CVF Conference* on Computer Vision and Pattern Recognition, pages 18278– 18289, 2023. 1, 2, 7
- [42] Yawei Li, Kai Zhang, Jingyun Liang, Jiezhang Cao, Ce Liu, Rui Gong, Yulun Zhang, Hao Tang, Yun Liu, Denis Demandolx, et al. Lsdir: A large scale dataset for image restoration. In Proceedings of the IEEE/CVF Conference on Computer Vision and Pattern Recognition, pages 1775–1787, 2023. 2
- [43] Jingyun Liang, Jiezhang Cao, Guolei Sun, Kai Zhang, Luc Van Gool, and Radu Timofte. Swinir: Image restoration using swin transformer. In *Proceedings of the IEEE/CVF international conference on computer vision*, pages 1833–1844, 2021. 2, 6, 7, 8
- [44] Bee Lim, Sanghyun Son, Heewon Kim, Seungjun Nah, and Kyoung Mu Lee. Enhanced deep residual networks for single image super-resolution. In *Proceedings of the IEEE Conference on Computer Vision and Pattern Recognition Workshops*, pages 1132–1140, 2017. 2
- [45] Ding Liu, Bihan Wen, Yuchen Fan, Chen Change Loy, and Thomas S Huang. Non-local recurrent network for image restoration. Advances in neural information processing systems, 31, 2018. 2
- [46] Yun-Fu Liu, Da-Wei Jaw, Shih-Chia Huang, and Jenq-Neng Hwang. Desnownet: Context-aware deep network for snow removal. *IEEE Transactions on Image Processing*, 27(6): 3064–3073, 2018. 7
- [47] Zhilei Liu, Le Li, Yunpeng Wu, and Cuicui Zhang. Facial expression restoration based on improved graph convolutional networks. In *MultiMedia Modeling: 26th International Conference, MMM 2020, Daejeon, South Korea, January 5–8, 2020, Proceedings, Part II 26*, pages 527–539. Springer, 2020. 2
- [48] Ze Liu, Yutong Lin, Yue Cao, Han Hu, Yixuan Wei, Zheng Zhang, Stephen Lin, and Baining Guo. Swin transformer: Hierarchical vision transformer using shifted windows. In Proceedings of the IEEE/CVF International Conference on Computer Vision, pages 10012–10022, 2021. 2
- [49] Ziwei Luo, Fredrik K Gustafsson, Zheng Zhao, Jens Sjölund, and Thomas B Schön. Image restoration with meanreverting stochastic differential equations. arXiv preprint arXiv:2301.11699, 2023. 2
- [50] Yiqun Mei, Yuchen Fan, and Yuqian Zhou. Image superresolution with non-local sparse attention. In *IEEE Conference on Computer Vision and Pattern Recognition*, pages 3517–3526, 2021. 8
- [51] Rafael Molina, Jorge Núñez, Francisco J Cortijo, and Javier Mateos. Image restoration in astronomy: a bayesian perspective. *IEEE Signal Processing Magazine*, 18(2):11–29, 2001.
- [52] Chong Mou, Jian Zhang, and Zhuoyuan Wu. Dynamic attentive graph learning for image restoration. In *Proceedings of the IEEE/CVF international conference on computer vision*, pages 4328–4337, 2021. 2, 3
- [53] Seth A Myers, Aneesh Sharma, Pankaj Gupta, and Jimmy Lin. Information network or social network? the structure

of the twitter follow graph. In *Proceedings of the 23rd International Conference on World Wide Web*, pages 493–498, 2014. 2

- [54] Seungjun Nah, Tae Hyun Kim, and Kyoung Mu Lee. Deep multi-scale convolutional neural network for dynamic scene deblurring. In *Proceedings of the IEEE Conference on Computer Vision and Pattern Recognition*, pages 3883–3891, 2017. 6
- [55] Ben Niu, Weilei Wen, Wenqi Ren, Xiangde Zhang, Lianping Yang, Shuzhen Wang, Kaihao Zhang, Xiaochun Cao, and Haifeng Shen. Single image super-resolution via a holistic attention network. In *European Conference on Computer Vision*, pages 191–207, 2020. 8
- [56] Lorenzo Noci, Sotiris Anagnostidis, Luca Biggio, Antonio Orvieto, Sidak Pal Singh, and Aurelien Lucchi. Signal propagation in transformers: Theoretical perspectives and the role of rank collapse. Advances in Neural Information Processing Systems, 35:27198–27211, 2022. 5
- [57] Kenta Oono and Taiji Suzuki. Graph neural networks exponentially lose expressive power for node classification. In *International Conference on Learning Representations*, 2019.
- [58] Dongwon Park, Dong Un Kang, Jisoo Kim, and Se Young Chun. Multi-temporal recurrent neural networks for progressive non-uniform single image deblurring with incremental temporal training. In ECCV, 2020. 6
- [59] Kuldeep Purohit, Maitreya Suin, AN Rajagopalan, and Vishnu Naresh Boddeti. Spatially-adaptive image restoration using distortion-guided networks. In *ICCV*, 2021. 6
- [60] Rui Qian, Robby T Tan, Wenhan Yang, Jiajun Su, and Jiaying Liu. Attentive generative adversarial network for raindrop removal from a single image. In *Proceedings of the IEEE Conference on Computer Vision and Pattern Recognition*, pages 2482–2491, 2018. 7
- [61] Ruijie Quan, Xin Yu, Yuanzhi Liang, and Yi Yang. Removing raindrops and rain streaks in one go. In Proceedings of the IEEE/CVF Conference on Computer Vision and Pattern Recognition, pages 9147–9156, 2021. 7
- [62] Yuhui Quan, Shijie Deng, Yixin Chen, and Hui Ji. Deep learning for seeing through window with raindrops. In Proceedings of the IEEE/CVF International Conference on Computer Vision, pages 2463–2471, 2019. 7
- [63] Bin Ren, Yahui Liu, Yue Song, Wei Bi, Rita Cucchiara, Nicu Sebe, and Wei Wang. Masked jigsaw puzzle: A versatile position embedding for vision transformers. In *Proceedings of* the IEEE/CVF Conference on Computer Vision and Pattern Recognition, pages 20382–20391, 2023. 2
- [64] Mengwei Ren, Mauricio Delbracio, Hossein Talebi, Guido Gerig, and Peyman Milanfar. Multiscale structure guided diffusion for image deblurring. In *Proceedings of the IEEE/CVF International Conference on Computer Vision*, pages 10721–10733, 2023. 6
- [65] William Hadley Richardson. Bayesian-based iterative method of image restoration. JoSA, 62(1):55–59, 1972. 2
- [66] Franco Scarselli, Marco Gori, Ah Chung Tsoi, Markus Hagenbuchner, and Gabriele Monfardini. The graph neural network model. *IEEE transactions on neural networks*, 20(1): 61–80, 2008. 2

- [67] MI Sezan and Henry Stark. Image restoration by the method of convex projections: Part 2-applications and numerical results. *IEEE Transactions on Medical Imaging*, 1(2):95–101, 1982. 1
- [68] Ziyi Shen, Wenguan Wang, Xiankai Lu, Jianbing Shen, Haibin Ling, Tingfa Xu, and Ling Shao. Human-aware motion deblurring. In *Proceedings of the IEEE/CVF International Conference on Computer Vision*, pages 5572–5581, 2019. 6
- [69] Martin Simonovsky and Nikos Komodakis. Dynamic edgeconditioned filters in convolutional neural networks on graphs. In *Proceedings of the IEEE conference on computer* vision and pattern recognition, pages 3693–3702, 2017. 2
- [70] Maitreya Suin, Kuldeep Purohit, and A. N. Rajagopalan. Spatially-attentive patch-hierarchical network for adaptive motion deblurring. In *CVPR*, 2020. 6
- [71] Xin Tao, Hongyun Gao, Xiaoyong Shen, Jue Wang, and Jiaya Jia. Scale-recurrent network for deep image deblurring. In CVPR, 2018. 6
- [72] Zhengzhong Tu, Hossein Talebi, Han Zhang, Feng Yang, Peyman Milanfar, Alan Bovik, and Yinxiao Li. Maxim: Multi-axis mlp for image processing. In *Proceedings of* the IEEE/CVF Conference on Computer Vision and Pattern Recognition, pages 5769–5780, 2022. 1, 2
- [73] Jeya Maria Jose Valanarasu, Rajeev Yasarla, and Vishal M Patel. Transweather: Transformer-based restoration of images degraded by adverse weather conditions. In Proceedings of the IEEE/CVF Conference on Computer Vision and Pattern Recognition, pages 2353–2363, 2022. 7
- [74] Ashish Vaswani, Noam Shazeer, Niki Parmar, Jakob Uszkoreit, Llion Jones, Aidan N Gomez, Łukasz Kaiser, and Illia Polosukhin. Attention is all you need. In Advances in Neural Information Processing Systems (NeurIPS), 2017. 1, 2, 4
- [75] Xiaolong Wang, Ross Girshick, Abhinav Gupta, and Kaiming He. Non-local neural networks. In *Proceedings of the IEEE conference on computer vision and pattern recognition*, pages 7794–7803, 2018. 2
- [76] Yue Wang, Yongbin Sun, Ziwei Liu, Sanjay E Sarma, Michael M Bronstein, and Justin M Solomon. Dynamic graph CNN for learning on point clouds. *Acm Transactions On Graphics (tog)*, 38(5):1–12, 2019. 2
- [77] Yinhuai Wang, Jiwen Yu, and Jian Zhang. Zero-shot image restoration using denoising diffusion null-space model. *The Eleventh International Conference on Learning Representations*, 2023. 2
- [78] Jiqing Wu, Radu Timofte, and Luc Van Gool. Demosaicing based on directional difference regression and efficient regression priors. *IEEE Transactions on Image Processing*, 25(8):3862–3874, 2016. 7
- [79] Keyulu Xu, Chengtao Li, Yonglong Tian, Tomohiro Sonobe, Ken-ichi Kawarabayashi, and Stefanie Jegelka. Representation learning on graphs with jumping knowledge networks. In *International conference on machine learning*, pages 5453–5462. PMLR, 2018. 3
- [80] Zongsheng Yue, Jianyi Wang, and Chen Change Loy. Resshift: Efficient diffusion model for image super-resolution by residual shifting. arXiv preprint arXiv:2307.12348, 2023. 2

- [81] Syed Waqas Zamir, Aditya Arora, Salman Khan, Munawar Hayat, Fahad Shahbaz Khan, Ming-Hsuan Yang, and Ling Shao. Multi-stage progressive image restoration. In *Proceedings of the IEEE/CVF conference on computer vision and pattern recognition*, pages 14821–14831, 2021. 1, 6, 7
- [82] Syed Waqas Zamir, Aditya Arora, Salman Khan, Munawar Hayat, Fahad Shahbaz Khan, and Ming-Hsuan Yang. Restormer: Efficient transformer for high-resolution image restoration. In *Proceedings of the IEEE/CVF conference on computer vision and pattern recognition*, pages 5728–5739, 2022. 6, 8
- [83] Shuangfei Zhai, Tatiana Likhomanenko, Etai Littwin, Dan Busbridge, Jason Ramapuram, Yizhe Zhang, Jiatao Gu, and Joshua M Susskind. Stabilizing transformer training by preventing attention entropy collapse. In *International Conference on Machine Learning*, pages 40770–40803. PMLR, 2023. 5
- [84] Hongguang Zhang, Yuchao Dai, Hongdong Li, and Piotr Koniusz. Deep stacked hierarchical multi-patch network for image deblurring. In CVPR, 2019. 6
- [85] Jiale Zhang, Yulun Zhang, Jinjin Gu, Jiahua Dong, Linghe Kong, and Xiaokang Yang. Xformer: Hybrid xshaped transformer for image denoising. arXiv preprint arXiv:2303.06440, 2023. 8
- [86] Jiale Zhang, Yulun Zhang, Jinjin Gu, Yongbing Zhang, Linghe Kong, and Xin Yuan. Accurate image restoration with attention retractable transformer. In *ICLR*, 2023. 4, 6,8
- [87] Kai Zhang, Wangmeng Zuo, and Lei Zhang. Ffdnet: Toward a fast and flexible solution for cnn-based image denoising. *IEEE Transactions on Image Processing*, 27(9):4608–4622, 2018. 8
- [88] Kaihao Zhang, Wenhan Luo, Yiran Zhong, Lin Ma, Bjorn Stenger, Wei Liu, and Hongdong Li. Deblurring by realistic blurring. In *CVPR*, 2020. 6
- [89] Kaihao Zhang, Rongqing Li, Yanjiang Yu, Wenhan Luo, and Changsheng Li. Deep dense multi-scale network for snow removal using semantic and depth priors. *IEEE Transactions* on *Image Processing*, 30:7419–7431, 2021. 7
- [90] Kai Zhang, Yawei Li, Wangmeng Zuo, Lei Zhang, Luc Van Gool, and Radu Timofte. Plug-and-play image restoration with deep denoiser prior. *IEEE Transactions on Pattern Analysis and Machine Intelligence*, 2021. 7, 8
- [91] Yulun Zhang, Kunpeng Li, Kai Li, Lichen Wang, Bineng Zhong, and Yun Fu. Image super-resolution using very deep residual channel attention networks. In *European Conference on Computer Vision*, pages 286–301, 2018. 8
- [92] Yulun Zhang, Kunpeng Li, Kai Li, Bineng Zhong, and Yun Fu. Residual non-local attention networks for image restoration. arXiv preprint arXiv:1903.10082, 2019. 2, 7, 8
- [93] Haiyu Zhao, Yuanbiao Gou, Boyun Li, Dezhong Peng, Jiancheng Lv, and Xi Peng. Comprehensive and delicate: An efficient transformer for image restoration. In *Proceedings of the IEEE/CVF Conference on Computer Vision and Pattern Recognition*, pages 14122–14132, 2023. 6
- [94] Maria Zontak and Michal Irani. Internal statistics of a single natural image. In CVPR 2011, pages 977–984. IEEE, 2011.