Input gradient annealing neural network for solving low-temperature Fokker-Planck equations

Liangkai Hang, Dan Hu, Zhi-Qin John Xu

September 4, 2024

Abstract

We present a novel yet simple deep learning approach, called input gradient annealing neural network (IGANN), for solving stationary Fokker-Planck equations. Traditional methods, such as finite difference and finite elements, suffer from the curse of dimensionality. Neural network based algorithms are meshless methods, which can avoid the curse of dimensionality. Moreover, at low temperature, when directly solving a stationary Fokker-Planck equation with more than two metastable states in the generalized potential landscape, the small eigenvalue introduces numerical difficulties due to a large condition number. To overcome these problems, we introduce the IGANN method, which uses a penalty of negative input gradient annealing during the training. We demonstrate that the IGANN method can effectively solve high-dimensional and low-temperature Fokker-Planck equations through our numerical experiments.

1 Introduction

Rare events, which refer to processes with timescales far exceeding those accessible by brute force simulations [3], often arise from high free energy barriers between different meta-stable states, such as chemical reactions and nucleation during phase transitions—ubiquitous phenomena in physical, chemical, and biological sciences [37]. Studying rare events constitutes a central aim to elucidating the transition mechanisms between different meta-stable states, including characterizing the transition paths and the transition rates. The dynamics of many systems conform to a stochastic differential equation (SDE) as follows:

$$d\boldsymbol{x}_{t} = \boldsymbol{f}(\boldsymbol{x}_{t}) dt + \sqrt{2\varepsilon \boldsymbol{\sigma}(\boldsymbol{x}_{t})} d\boldsymbol{W}_{t}, \qquad (1)$$

where $\boldsymbol{f}: \mathbb{R}^d \to \mathbb{R}^d$ is the dynamical driving force, $\boldsymbol{\sigma}(\boldsymbol{x}) \in \mathbb{R}^{n \times m}$ is the diffusion matrix, $\boldsymbol{W}_t \in \mathbb{R}^m$ is an *m*-dimensional standard Brownian motion, ε typically represents a small quantity that specifies the noise strength, and this quantity is often directly proportional to the system's temperature [14]. In physical systems, the driving force \boldsymbol{f} is a potential force $-\nabla U$ [16], whereas in many biological systems with energy inputs, the force is not solely a potential force [30, 29]. High energy barrier implies that noisy strength ε is very small. In this scenario, we refer to such a system as a low-temperature system. Then the probability density $p(\boldsymbol{x}, t)$ satisfies the Fokker-Planck equation [26, 29],

$$\frac{\partial p(\boldsymbol{x},t)}{\partial t} = \mathcal{L}p(\boldsymbol{x},t) := -\nabla \cdot (\boldsymbol{f}(\boldsymbol{x})p(\boldsymbol{x},\boldsymbol{t}) - \varepsilon \nabla \cdot (\boldsymbol{D}(\boldsymbol{x})p(\boldsymbol{x},t))),$$
(2)

where \mathcal{L} is the Fokker-Planck operator and the matrix $D(\mathbf{x}) = \boldsymbol{\sigma}(\mathbf{x})\boldsymbol{\sigma}(\mathbf{x})^T \in \mathbb{R}^{n \times n}$. The invariant distribution $p(\mathbf{x})$, governed by the stationary Fokker-Planck equation, i.e.,

$$-\nabla \cdot (\boldsymbol{f}(\boldsymbol{x})p(\boldsymbol{x},\boldsymbol{t}) - \varepsilon \nabla \cdot (\boldsymbol{D}(\boldsymbol{x})p(\boldsymbol{x},t))) = 0, \qquad (3)$$

is vital for elucidating the transition mechanisms [29, 17].

Traditional grid-based numerical methods, including finite difference [1, 27] and finite element methods [24, 9], can be used to solve the steady-state Fokker-Planck equation to obtain the invariant distribution. However, discretizing Eq. (3) over a finite spatial domain incurs exponentially increasing computational cost as the system dimension increases, limiting applicability of these methods. Furthermore, for systems with multiple meta-stable states, low system temperatures pose numerical challenges due to very small non-zero eigenvalues of the Fokker-Planck operator \mathcal{L} . These small eigenvalues are related to the low transition rate between meta-stable states. The small eigenvalues lead to a slow convergence rate when we solve Eq. (2) or a high condition number of the discretized linear system of Eq. (3).

The Monte Carlo approaches [12, 4, 5] can be used to overcome the curse of dimensionality. However, there are difficulties for this type of approaches to collect samples near the transition state. For gradient systems, i.e., the driving force f(x) is a potential force and the matrix D is isotropic, one can sample the system by introducing external potentials, such as umbrella sampling [28] and metadynamics [15]. The invariant distribution can be obtained from the sampled distribution and external potentials. However, similar approaches cannot be used to find the invariant distribution for non-gradient systems.

Efficiently solving high-dimensional Fokker-Planck equations at low temperature thus remains a challenge, especially for non-gradient systems. Deep neural networks (DNNs) provide a promising avenue to solve high-dimensional differential equations [6, 19, 25, 31, 7, 36, 38, 39]. Prior works have incorporated physical insights into DNNs for specific PDE contexts, including physical-informed neural networks (PINNs) [6, 25] and variational formulations [31, 36, 23]. Theoretical works have made progress in understanding the mechanisms underlying deep learning, such as frequency principle of low-frequency bias [35, 34, 21, 40, 33, 19]. For Fokker-Planck equations, neural network based methods have been developed by incorporating the normalization condition of the probability density function into loss functions to avoid trivial solutions [32]; by minimizing the loss to obtain a decomposition of the force field [18]; or by adding the entropy production rate (EPR) into loss function [41].

Let $V = -\varepsilon \log p(\boldsymbol{x}, t)$ represent the generalized potential. Instead of solving the original Fokker-Planck equation, we solve the Fokker-Planck equation in the general potential form, which can be written as

$$\nabla V(\boldsymbol{x})^{T}(\boldsymbol{f}(\boldsymbol{x}) - \varepsilon \nabla \cdot \boldsymbol{D}(\boldsymbol{x}) + \boldsymbol{D}(\boldsymbol{x}) \nabla V(\boldsymbol{x})) - \varepsilon \nabla \cdot (\boldsymbol{f}(\boldsymbol{x}) - \varepsilon \nabla \cdot \boldsymbol{D}(\boldsymbol{x}) + \boldsymbol{D}(\boldsymbol{x}) \nabla V(\boldsymbol{x})) = 0.$$
(4)

The reason for this will be explained in the Preliminary section.

In numerical experiments of solving Eq. (4) by a PINN, we find that for a low-temperature Fokker-Planck equation, although the loss is very small, the learned solution still has a very large difference with the exact solution. The key reason is that as the temperature goes to zero, there exists a trivial solution satisfying $\nabla V(\boldsymbol{x}) = 0$. In experiments, we find that there are many flat segments in the learned potential function for low temperature systems, i.e., $\nabla V(\boldsymbol{x}) = 0$. To address this challenge during training, we introduce an Input Gradient Annealing Neural Network (IGANN), which is penalized by $-\nabla V(\boldsymbol{x})$ in the loss function. This term can avoid the trivial solution with $\nabla V(\boldsymbol{x}) = 0$. To ensure the learning can converge to the exact solution, this penalty term gradually anneals during the training. To show the effectiveness of IGANN, we conducted multiple experiments, including high-dimensional and low-temperature problems, such as an eight-dimensional system with low-temperature of $100k_BT$ energy barrier.

This paper is structured as follows. Section 2 will review the Fokker-Planck equation and discusses challenges in numerical simulation, along with related deep learning approaches. Section 3 then delineates our proposed method. Section 4 demonstrates and evaluates the method on gradient and non-gradient systems. Finally, Section 5 presents conclusions.

2 Preliminary

In this section, we present some preliminary knowledge about the Fokker-Planck equation and offer explanations for the issues that arise when using traditional numerical methods for solving it.

2.1 Fokker-Planck equation in the generalized potential form

Instead of solving the stochastic differential equation (SDE) (1) to determinate a particle's trajectory, we focus on the average behavior of a statistical ensemble of Brownian particles, i.e., the probability

density function $p(\mathbf{x}, \mathbf{t})$, which satisfies the Fokker-Planck equation (FPE) (2). The invariant distribution of the steady-state, denoted as $p_{ss}(\mathbf{x})$, satisfies:

$$\nabla \cdot \mathbf{J} = 0,\tag{5}$$

where the probability flux **J** is defined as $\mathbf{J} = \mathbf{f}(\mathbf{x})p_{ss}(\mathbf{x}) - \varepsilon \nabla \cdot (\mathbf{D}(\mathbf{x})p_{ss}(\mathbf{x})).$

Rare event dynamics becomes important only in the following case: the probabilities of visiting some stable states are not small, and the transition times to escape from some of these stable states to visit the other states are not too long. Studying rare event dynamics involves three basic goals.

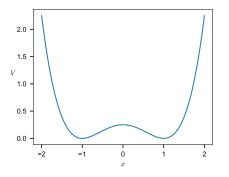


Figure 1: The generalized potential V(x).

First, determine the probability of visiting each meta-stable state. This is simply the integral of the steady-state solution of the Fokker-Planck equation within each well. The peak values of the steady-state probability density function or the potentials within the wells, can roughly provide these probabilities. The first eigenvalue of the Fokker-Planck operator (denoted as \mathcal{L}), is zero and the corresponding eigenfunction is the steady-state solution. The second eigenvalue of \mathcal{L} , corresponding to the rare event dynamics, is very small (as discussed in the next subsection), and the associated eigenfunction has opposite signs in the example of two wells. As shown in Fig. 2, this system is a one-dimensional gradient system with a driving force $\mathbf{f} = -\nabla V(x)$. The generalized potential $V(x) = -\frac{x^2}{2} - \frac{x^4}{4}$, with an isotropic matrix $\mathbf{D} = \mathbf{I}$, and a noise strength $\epsilon = 0.02$. The generalized potential V is shown in Fig. 1. Since the second eigenvalue is very small, it is hard to get rid of the solution is usually large but the residual on the LHS of the Eq. (5), because the numerical error of the solution of the second eigenfunction to the neural network solution can significantly change the heights of the peaks in the probability density function, leading to a large error in estimating the probabilities of visiting the stable states.

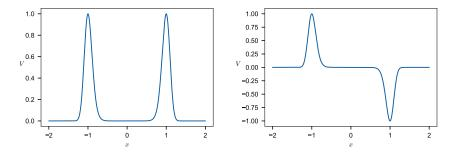


Figure 2: Eigenfunctions of the zero eigenvalue (left) and the first nonzero (right). Note that the left one is the steady-state solution of the Fokker-Planck equation up to a normalization constant.

Second, identify the transition mechanism(s) between meta-stable states. This is usually achieved

by determining the transition path, which can be obtained by solving Eq. (5) using string methods [8] and other numerical methods.

Third, estimate the transition rate. This is usually obtained either by evaluating the probability density at the saddle point (the transition point on the transition path) or by calculating the energy barrier (the energy difference between the steady-state and the saddle point). For a more accurate estimation, information from the Hessian matrix of the potential V is needed.

Note that the probability density at the saddle point is usually very small (exponentially small). Thus the neural network solution of the Fokker-Planck equation is not able to characterize the smallness of the probability density function at the saddle point. This is why it is important to solve the steady-state Fokker-Planck equation using Eq. (6). let $p_{ss}(\boldsymbol{x}) = \exp\left(\frac{-V(\boldsymbol{x})}{\varepsilon}\right)$, $\mathbf{l}_{ss}(\boldsymbol{x}) = \boldsymbol{f}(\boldsymbol{x}) - \varepsilon \nabla \cdot \boldsymbol{D}(\boldsymbol{x}) + \boldsymbol{D}(\boldsymbol{x})\nabla V(\boldsymbol{x})$, then we have the equation for the generalized potential function $V(\boldsymbol{x})$:

$$\varepsilon \nabla \cdot \mathbf{l}_{ss}(\boldsymbol{x}) - \mathbf{l}_{ss}(\boldsymbol{x}) \cdot \nabla V(\boldsymbol{x}) = 0.$$
(6)

Alternatively, we can decompose f(x) using the following formulation:

$$\boldsymbol{f}(\boldsymbol{x}) = -\boldsymbol{D}(\boldsymbol{x})\nabla V(\boldsymbol{x}) + \varepsilon \nabla \cdot \boldsymbol{D}(\boldsymbol{x}) + \mathbf{l}_{ss}(\boldsymbol{x}), \tag{7}$$

where $\mathbf{l}_{ss}(\boldsymbol{x})$ satisfies Eq. (6). To illustrate the fundamental principles of the generalized potential landscape, consider a gradient system with

$$\boldsymbol{f}(\boldsymbol{x}) = -\nabla U(\boldsymbol{x}), \ \boldsymbol{D} = \mathbf{I}, \tag{8}$$

it follows that $p_{ss}(\boldsymbol{x}) = \frac{1}{Z} \exp\left(\frac{-U(\boldsymbol{x})}{\varepsilon}\right)$, implying that the generalized potential $V(\boldsymbol{x})$ is equivalent to the driving potential $U(\boldsymbol{x})$ up to a constant:

$$V(\boldsymbol{x}) = U(\boldsymbol{x}) + \varepsilon \log Z. \tag{9}$$

In biological systems, the generalized potential $V(\boldsymbol{x})$ is related to the global quasi-potential, which provides insights into the global behavior of the system [42].

2.2 Limitations of traditional methods

Grid-based methods such as finite difference (FDM) and finite element (FEM) face challenges of exponential scaling with dimensionality due to spatial discretization, which limits their applicability for high-dimensional problems. Moreover, a small ε leads to additional challenges in traditional numerical methods, fundamentally stemming from a very small non-zero eigenvalue.

If we assume that the Fokker-Planck operator possesses a discrete spectrum, then it is characterized by eigenfunctions p_0, p_1, p_2, \ldots , corresponding to distinct eigenvalues $\lambda_0, \lambda_1, \lambda_2, \ldots$. Here, λ_0 is the zero eigenvalue and $p_0(\boldsymbol{x})$ is the steady-state solution. If the system satisfies the detailed balance condition, the Fokker-Planck operator \mathcal{L} can be brought into a self-adjoint operator with real and non-negative eigenvalues. However, in most cases, \mathcal{L} cannot be brought into a self-adjoint form. Under these circumstances, the first nonzero eigenvalue λ_1 is positive while others are complex-valued with a nonnegative real part. [22, 11, 13, 2] In the small noise limit, i.e., $\varepsilon \ll 1$, λ_1 is asymptotically related to the mean first passage time $\bar{\tau}$ by the following equation:

$$\lambda_1 \sim \frac{1}{\bar{\tau}}.\tag{10}$$

As the value of ε approaches infinitesimally small magnitudes, λ_1 decays exponentially fast. For a visual illustration of how temperature affects this small eigenvalue, let us examine the one-dimensional system described previously. The computation domain is set to [-2, 2]. The eigenvalues of \mathcal{L} can be computed within this domain using the finite difference method with zero-flux boundary conditions, i.e., $\mathbf{J}(\mathbf{x}) \cdot \mathbf{n} = 0$. Twenty eigenvalues are shown in Fig. 3, where, as ε gradually decreases, the second smallest eigenvalue λ_1 approaches zero.

In this scenario, traditional methods face significant challenges. A prevalent strategy to obtain the invariant measure involves solving the steady-state Fokker-Planck equation. To achieve this, we

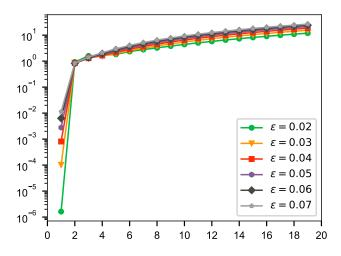


Figure 3: The magnitudes of the first twenty (in ascending order) non-zero eigenvalues of the matrix **A** are shown for varying epsilon values. The zero eigenvalue is not shown.

discretize the operator of the Fokker-Planck equation using the finite difference method and specify a no-flux boundary condition. Subsequently, we obtain the following system of linear equations:

$$\mathbf{A}\mathbf{p} = 0,\tag{11}$$

accompanied by the normalization condition:

$$\int_{\Omega} p(\boldsymbol{x}) \mathrm{d}\boldsymbol{x} = 1, \tag{12}$$

where Ω represents the computation domain.

To solve this system of linear equations, it is customary to set a particular element to 1, move the corresponding column to the right-hand side, and eliminate a row. This process results a new matrix $\widetilde{\mathbf{A}}$ and a new system of linear equations, given by $\widetilde{\mathbf{Ap}} = \mathbf{b}$. Due to the presence of the small eigenvalue λ_1 in the original matrix \mathbf{A} , the condition number of the new matrix $\widetilde{\mathbf{A}}$ becomes exceedingly high. This significantly increases the computational challenges in solving the new system of linear equations.

Monte Carlo approaches, enhanced by sampling methods such as umbrella sampling and metadynamics, are effective for gradient systems, but they are unsuitable for non-gradient systems. In practical scenarios, where we set the diffusion matrix $D(\mathbf{x})$ to be the identity matrix I and the dimension of \mathbf{x} is very high, it becomes numerically difficult to perform the decomposition by solving the steady-state Fokker-Planck equation. Instead, one might be just interested in the probability density function $\pi(\xi)$, where $\xi(\mathbf{x})$ is a lower-dimensional reaction coordinate.

$$\pi(\xi) = \frac{1}{Z} \int_{\Omega} \exp\left(-\frac{V(\boldsymbol{x})}{\varepsilon}\right) \delta(\xi(\boldsymbol{x}) - \xi) d\boldsymbol{x}.$$
(13)

Since we do not have an explicit solution of $V(\mathbf{x})$ and the integral is in a high dimensional space, we wish to find $\pi(\xi)$ using a sampling method. In the subsequent discussion, we will briefly introduce the umbrella sampling method and discuss its inapplicability to non-gradient systems.

For a gradient system with $f(\mathbf{x}) = -\nabla U(\mathbf{x})$, we introduce an external potential $U^b(\mathbf{x})$. Consequently, the dynamical force becomes $-\nabla (U(\mathbf{x}) + U^b(\mathbf{x}))$. Thus, the biased density function $\pi^b(\xi)$ satisfies

$$\pi^{b}(\xi) = \frac{1}{Z^{b}} \int \exp\left(-\frac{U(\boldsymbol{x}) + U^{b}(\xi(\boldsymbol{x}))}{\varepsilon}\right) \delta(\xi(\boldsymbol{x}) - \xi) d\boldsymbol{x}$$
$$= \frac{1}{Z^{b}} \exp\left(-\frac{U^{b}(\xi)}{\varepsilon}\right) \int \exp\left(-\frac{U(\boldsymbol{x})}{\varepsilon}\right) \delta(\xi(\boldsymbol{x}) - \xi) d\boldsymbol{x}$$
$$= \frac{Z}{Z^{b}} \exp\left(-\frac{U^{b}(\xi)}{\varepsilon}\right) \pi(\xi).$$
(14)

Therefore, the free energy $\bar{u}(\xi) := -\varepsilon \log \pi(\xi)$ can be calculated from the biased free energy $\bar{u}^b(\xi)$

$$\bar{u}(\xi) = \bar{u}^b(\xi) - U^b(\xi) + \varepsilon \log(\frac{Z}{Z^b}).$$
(15)

However, when f(x) is not a gradient, namely, $l(x) \neq 0$, the situation is different. Originally, we have

$$\boldsymbol{f}(\boldsymbol{x}) = -\nabla V(\boldsymbol{x}) + \mathbf{l}(\boldsymbol{x}), \tag{16}$$

$$\mathbf{l}(\boldsymbol{x}) \cdot \nabla V(\boldsymbol{x}) - \epsilon \nabla \cdot \mathbf{l}(\boldsymbol{x}) = 0.$$
(17)

When the external potential $U^b(\boldsymbol{x})$ is applied, the decomposition becomes

$$\boldsymbol{f}(\boldsymbol{x}) - \nabla U^{b}(\boldsymbol{\xi}(\boldsymbol{x})) = -\nabla V^{b}(\boldsymbol{x}) + \mathbf{l}^{b}(\boldsymbol{x}),$$
(18)

$$\mathbf{l}^{b}(\boldsymbol{x}) \cdot \nabla V^{b} - \epsilon \nabla \cdot \mathbf{l}^{b}(\boldsymbol{x}) = 0, \qquad (19)$$

obviously, we have

$$V(\boldsymbol{x}) \neq V^{b}(\boldsymbol{x}) - U^{b}(\boldsymbol{\xi}(\boldsymbol{x})) := R(\boldsymbol{x}),$$
(20)

denoting $T(\boldsymbol{x}) := V(\boldsymbol{x}) - R(\boldsymbol{x})$, it satisfies $\mathbf{l}(\boldsymbol{x}) - \mathbf{l}^b(\boldsymbol{x}) = \nabla T(\boldsymbol{x})$. In this case, we have

$$\pi(\xi) = \frac{1}{Z} \int \exp\left(-\frac{V(\mathbf{x})}{\varepsilon}\right) \delta(\xi(\mathbf{x}) - \xi) d\mathbf{x}$$

$$= \frac{1}{Z} \exp\left(\frac{U^b(\xi)}{\varepsilon}\right) \int \exp\left(-\frac{V^b(\mathbf{x}) + T(\mathbf{x})}{\varepsilon}\right) \delta(\xi(\mathbf{x}) - \xi) d\mathbf{x}$$

$$= \frac{Z^b}{Z} \exp\left(\frac{U^b(\xi)}{\varepsilon}\right) \left\langle \exp\left(-\frac{T(\mathbf{x})}{\varepsilon}\right) \delta(\xi(\mathbf{x}) - \xi) \right\rangle_b,$$
 (21)

where $\langle \cdot \rangle_b$ denotes the expectation under the biased probability density function. In principle, one can derive a nonlinear second-order partial differential equation (PDE) for $T(\boldsymbol{x})$. However, when the dimension of the dynamical system is high, it becomes impractical to determine $T(\boldsymbol{x})$ by solving the PDE of $T(\boldsymbol{x})$. Consequently, we must find an alternative method to estimate the expectation $\left\langle \exp\left(-\frac{T(\boldsymbol{x})}{\varepsilon}\right) \delta(\xi(\boldsymbol{x})-\xi) \right\rangle_b$ using the sample data.

3 Input gradient annealing network

To effectively determine the generalized potential governed by the FPE, we employ deep neural networks (DNNs) to parameterize the generalized potential V. The least squared loss function is defined as

$$L = \int_{\mathbb{R}^d} \left| \nabla V_{\boldsymbol{\theta}}(\boldsymbol{x})^T \mathbf{l}_{\boldsymbol{\theta}}(\boldsymbol{x}) - \varepsilon \nabla \mathbf{l}_{\boldsymbol{\theta}}(\boldsymbol{x}) \right|^2 \mathrm{d}\mu(\boldsymbol{x}),$$
(22)

where $\mathbf{l}_{\theta}(\mathbf{x}) = \mathbf{f}(\mathbf{x}) + \mathbf{D}(\mathbf{x})\nabla V_{\theta}(\mathbf{x}) - \varepsilon \nabla \cdot \mathbf{D}(\mathbf{x})$, and μ is the probability measure. However, solely minimizing loss defined in Eq. (22) often fails to recover the exact potential for low temperature system. As illustrated in Fig. 4 for a 1D system, despite the loss reaching 5e-5, the neural network poorly approximates the exact potential. Experiments reveal that the gradient of network with respect to the input \mathbf{x} tends to zero locally. Thus, unlike regular penalties, we incorporate a negative term to prevent vanishing gradients. Specifically, the loss is then given by the following equation:

$$L = \int_{\mathbb{R}^d} \left| \nabla V_{\boldsymbol{\theta}}(\boldsymbol{x})^T \mathbf{l}_{\boldsymbol{\theta}}(\boldsymbol{x}) - \varepsilon \nabla \mathbf{l}_{\boldsymbol{\theta}}(\boldsymbol{x}) \right|^2 \mathrm{d}\mu(\boldsymbol{x}) - \frac{\beta}{d} \int_{\mathbb{R}^d} \left| \nabla V_{\boldsymbol{\theta}}(\boldsymbol{x}) \right|^2 \mathrm{d}\mu(\boldsymbol{x}).$$
(23)

 β is a hyperparameter that decays with each training step, following the update rule $\beta \leftarrow \beta(1 - \beta_{\text{decay}})$, where both the initial value β_0 and the decay coefficient β_{decay} are hyperparameters. The descending property of β is to ensure the learning towards minimizing the original loss (22) in the final stage of the training. In all numerical examples, we employ samples from Latin hypercube sampling (LHS) [20] or from the simulation of SDE (1) to discretize the integral form of the loss function, i.e.,

$$L = \frac{1}{N} \sum_{i=1}^{N} \left| \nabla V_{\boldsymbol{\theta}}(\boldsymbol{x}_{i})^{T} \mathbf{l}_{\boldsymbol{\theta}}(\boldsymbol{x}_{i}) - \varepsilon \nabla \mathbf{l}_{\boldsymbol{\theta}}(\boldsymbol{x}_{i}) \right|^{2} - \frac{1}{N} \frac{\beta}{d} \sum_{i=1}^{N} \left| \nabla V_{\boldsymbol{\theta}}(\boldsymbol{x}_{i}) \right|^{2}.$$
(24)

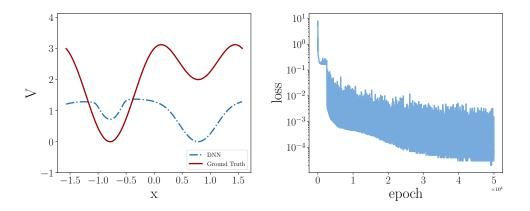


Figure 4: Minimizing the loss function (22).

4 Related works

In this section, we review a related method from Ref. [18], which will be used for comparison. This work modeled the potential as $V_{\theta}(\boldsymbol{x}) = \tilde{V}_{\theta}(\boldsymbol{x}) + \sum_{i=1}^{d} \rho_i (x_i - c_i)^2$, where $\tilde{V}_{\theta}(\boldsymbol{x})$ is a neural network, ρ_i and c_i are learnable parameters, and the residual component $\mathbf{l}(\boldsymbol{x})$ via neural network $\mathbf{l}_{\theta}(\boldsymbol{x})$, giving $f_{\theta}(\boldsymbol{x}) = -\boldsymbol{D}\nabla V_{\theta}(\boldsymbol{x}) + \mathbf{l}_{\theta}(\boldsymbol{x})$. Network weights were optimized by minimizing the loss function:

$$L = L^{dyn} + \lambda L^{con},\tag{25}$$

where

$$L^{dyn} = \frac{1}{d} \int_{\mathbb{R}^d} |\boldsymbol{f}(\boldsymbol{x}) - \boldsymbol{f}_{\theta}(\boldsymbol{x})|^2 d\mu(\boldsymbol{x}),$$

$$L^{con} = \int_{\mathbb{R}^d} |\nabla V_{\theta}(\boldsymbol{x})^T \mathbf{l}_{\theta}(\boldsymbol{x}) - \varepsilon \nabla \cdot \mathbf{l}_{\theta}(\boldsymbol{x})|^2 d\mu(\boldsymbol{x}),$$
(26)

where $\mu(\boldsymbol{x})$ represents a probability measure, L^{dyn} enforces $\boldsymbol{f}_{\boldsymbol{\theta}} \approx \boldsymbol{f}$, L^{con} imposes constraint (4) on \boldsymbol{f} decomposition, and λ balances the loss terms. The integrals above in the training process are approximated by finite sums using data points sampled from the uniform distribution on a bounded domain, or a mixture of the uniformly sampled data points and those sampled from the numerical simulation of the SDE (1). For convenience in comparing results, we will refer to this method as the LLR method.

5 Results

To demonstrate the efficacy of our approach, we apply it to gradient and non-gradient systems across various temperatures. For the non-gradient systems, we compare our method with the approach described in [18]. In particular, we apply our method to several examples presented in [18], including the two metastable states, the biochemical oscillation network, and a ten-dimensional system. Our method demonstrates good performance in these examples, showing comparable results to those obtained in [18]. Furthermore, we construct another high energy barrier example to test the robustness of our method. In this challenging scenario, our method maintains its effectiveness, while the method from [18] encounters some difficulties in capturing the correct dynamics. In all examples, we utilize four-layer fully-connected neural networks equipped with the GELU activation function and He uniform initialization [10]. During the training process, we perform LHS in each epoch or simulate SDE (1) to obtain samples. We also use a cosine annealing learning rate scheduler. After training, the accuracy of the predicted potential is evaluated using the relative root mean square error (rRMSE) and relative

mean absolute error (rMAE):

$$rRMSE = \frac{\sqrt{\sum_{i=1}^{N} \frac{1}{N} (V_{\theta}(\boldsymbol{x}_{i}) - V(\boldsymbol{x}_{i}))^{2}}}{\sqrt{\sum_{i=1}^{N} V^{2}(\boldsymbol{x}_{i})}},$$
(27)

$$rMAE = \frac{\sum_{i=1}^{N} \frac{1}{N} |V_{\theta}(\boldsymbol{x}_{i}) - V(\boldsymbol{x}_{i})|}{\sum_{i=1}^{N} |V(\boldsymbol{x}_{i})|},$$
(28)

where V_{θ} is the learned generalized potential, and V is the analytic solution or the numerical solution obtained by traditional methods. To facilitate comparison across different cross-sections, both solutions V_{θ} and V are shifted so that their minimum values are zero.

5.1 Gradient systems

We demonstrate the effectiveness of our method in a three-dimensional gradient system. The dynamical driving force is given by:

$$\boldsymbol{f}: \boldsymbol{x} = (x, y, z)^T \in \mathbb{R}^3 \to (4\sin(4x), 4\sin(4y), 4\sin(4z))^T \in \mathbb{R}^3,$$
(29)

The corresponding dynamical system is:

$$\begin{cases} dx = 4\sin(4x)dt + \sqrt{2\varepsilon}dW^x, \\ dy = 4\sin(4y)dt + \sqrt{2\varepsilon}dW^y, \\ dz = 4\sin(4z)dt + \sqrt{2\varepsilon}dW^z, \end{cases}$$
(30)

where the computation domain is set to $\left[-\frac{\pi}{2}, \frac{\pi}{2}\right] \times \left[-\frac{\pi}{2}, \frac{\pi}{2}\right] \times \left[-\frac{\pi}{2}, \frac{\pi}{2}\right]$. For data collection, we gathered 2000 samples per epoch using LHS, and set $\beta = 100$ with $\beta_{decay} = 3 \times 10^{-4}$. For $\varepsilon = 0.04$, considering the symmetry of the exact potential, we display only the cross-section at z = 0 in Fig. 5. The quantitative assessment, which includes results for other values of ε , is provided in Table 1. The results demonstrate good accuracy with very low error.

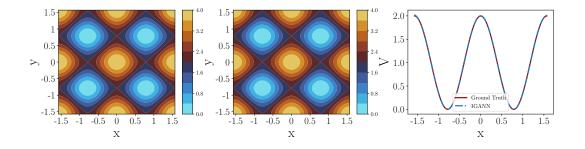


Figure 5: The learned potential V_{θ} compared with true potential for $\varepsilon = 0.04$ (the IGANN prediction (left), exact potential (middle) and central line y = z = 0 (right).

Table 1: Example ??				
	rRMSE (IGANN)	rMAE (IGANN)		
$\varepsilon = 0.1$	1.02%	0.518%		
$\varepsilon = 0.07$	0.667%	0.358%		
$\varepsilon = 0.04$	0.255%	0.154%		

5.2 non-gradient systems

In this section, we demonstrate the efficacy of our method in non-gradient systems.

5.2.1 Two-dimensional systems

Two metastable states dynamical system. We consider the following two-dimensional dynamical system described by

$$\begin{cases} dx = (\frac{1}{5}x(1-x^2) + y(1+\sin x))dt + \sqrt{\frac{\varepsilon}{5}}dW^x, \\ dy = (-y+2x(1-x^2)(1+\sin x))dt + \sqrt{2\varepsilon}dW^y, \end{cases}$$
(31)

where the computation domain is set to $[-2, 2] \times [-3, 3]$. We conduct computations for $\varepsilon = 0.1, 0.05$ to show that our IGANN method can perform as well as the LLR method [18]. In this case, a small coefficient β is sufficient, as larger β values would increase the computational time. For $\varepsilon = 0.1$, we set $\beta = 5$. with $\beta_{decay} = 4 \times 10^{-4}$. For $\varepsilon = 0.05$ with $\beta_{decay} = 4 \times 10^{-4}$, we set $\beta = 10$. The learned potentials using the IGANN method for $\varepsilon = 0.1$ and $\varepsilon = 0.05$ are illustrated in Fig. 6 and Fig. 7, together with the finite difference solution. The cross section results and error comparisons are provided in Table 2.

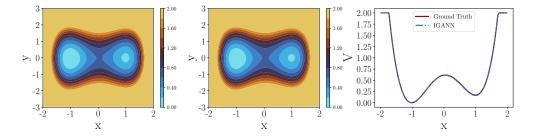


Figure 6: The learned potential V_{θ} compared with true potential for $\varepsilon = 0.1$ (the IGANN prediction (left), true potential (middle) and central line y = 0 (right).

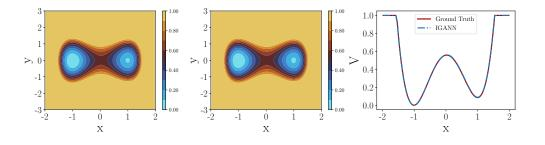


Figure 7: The learned potential V_{θ} compared with true potential for $\varepsilon = 0.05$ (the IGANN prediction (left), true potential (middle) and central line y = 0 (right).

Table 2. Example 5.2.1 two metastable system				
	$\varepsilon = 0.1 (\text{IGANN})$	$\varepsilon = 0.05 \text{ (IGANN)}$	$\varepsilon = 0.1 \; (\text{LLR})$	$\varepsilon = 0.05 \; (LLR)$
rRMSE	0.636%	0.66%	$1.07\% \pm 0.43\%$	$1.94\% \pm 0.84\%$
rMAE	0.571%	0.605%	$1.02\% \pm 0.4\%$	$1.93\% \pm 0.9\%$

Table 2: Example 5.2.1 two metastable system

Biochemical oscillation network model. For the limit cycle dynamics, the potential landscape will have a limit-cycle shape when the system temperature is low.

$$\begin{cases} dx = \left(\kappa \left(\frac{\alpha^2 + x^2}{1 + x^2} \frac{1}{1 + y} - ax\right)\right) dt + \sqrt{2\varepsilon} dW^x, \\ dy = \left(\frac{\kappa}{\tau_0} \left(b - \frac{y}{1 + cx^2}\right)\right) dt + \sqrt{2\varepsilon} dW^y, \end{cases}$$
(32)

where $\kappa = 100$, $\alpha = a = b = 0.1$, c = 100, $\tau_0 = 5$, we conduct the computation for $\varepsilon = 0.1$. In the first epoch, we use the LHS to sample 10000 samples in the larger domain $[-0.8, 12] \times [-0.8, 8]$, then we use these samples to simulate the SDE (1) using the Euler-Maruyama scheme, and the resulting data serves as our training samples. The learning potential is shown in Fig. 8, our IGANN method can effectively capture the features of the potential landscape, the rRMSE and rMAE are 5.63% and 2.13% respectively. These results are slightly better than the results in Ref [18], where the rRMSE and rMAE were $8.97\% \pm 2.83\%$ and $6.63\% \pm 1.54\%$, respectively.

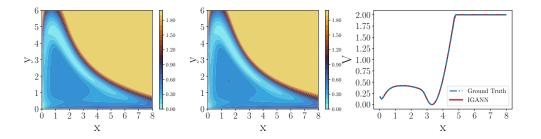


Figure 8: The learned potential V_{θ} compared with true potential for $\varepsilon = 0.1$ (the IGANN prediction (left), exact potential (middle) and central line y = 2 (right).

Synthetic dynamical system example. The dynamical driving force f is constructed in accordance with the given generalized potential $V = 3(1 - x^2)^2 + y^2 + x$ and the coefficient ε :

$$\boldsymbol{f}(\boldsymbol{x}) = \nabla \times \boldsymbol{f} - \frac{1}{\varepsilon} \nabla V(\boldsymbol{x}) \times \boldsymbol{f} - \nabla V(\boldsymbol{x}), \qquad (33)$$

where $F = (0, 0, 1)^T$. At each training epoch, we gather 2000 samples using LHS, and set $\beta = 150$ with $\beta_{decay} = 3 \times 10^{-4}$. The learned potential V_{θ} is illustrated in Fig. 9, it almost coincides with the true solution. In Table 3, we can see that it can learn the generalized potential well for different coefficients ε .

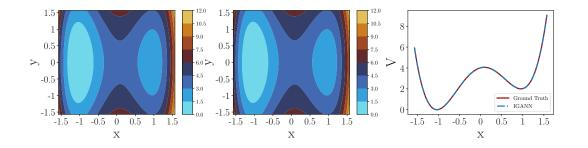


Figure 9: The learned potential V_{θ} compared with true potential for $\varepsilon = 0.04$ (the IGANN prediction (left), true potential (middle) and central line y = 0 (right).

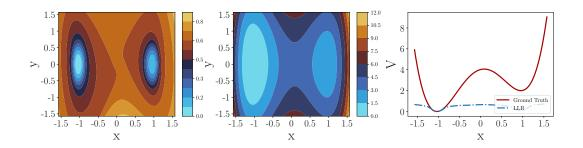


Figure 10: The learned potential V_{θ} using the LLR method with $\varepsilon = 0.1$ (the LLR prediction (left), true potential (middle) and central line y = 0 (right).

We compare our IGANN method with the LLR method. For the synthetic dynamical system example, the solution computed using the LLR method [18] can not converge to the exact potential as illustrated in Fig. 10. The LLR method fails to recover the correct well.

	rRMSE (IGANN)	rMAE (IGANN)
$\varepsilon = 0.1$	0.135%	0.130%
$\varepsilon = 0.07$	0.611%	0.559%
$\varepsilon = 0.04$	0.309%	0.285%

 Table 3: Example 5.2.1 self-constructed system

5.2.2 Three-dimensional systems

For a higher-dimensional non-gradient system, we consider a three-dimensional dynamical system with the dynamical driving force f constructed according to the given generalized potential $V = 3(1-x^2)^2 + y^2 + z^2 + x$ and the coefficient ε :

$$\boldsymbol{f}(\boldsymbol{x}) = \nabla \times \boldsymbol{f} - \frac{1}{\varepsilon} \nabla V(\boldsymbol{x}) \times \boldsymbol{f} - \nabla V(\boldsymbol{x}).$$
(34)

During training, at each epoch, we gather 2000 samples using LHS. We set $\beta = 40$ with $\beta_{decay} = 2 \times 10^{-4}$ for $\varepsilon = 0.1$, $\beta = 40$ with $\beta_{decay} = 1.5 \times 10^{-4}$ for $\varepsilon = 0.07$, and $\beta = 70$ with $\beta_{decay} = 1 \times 10^{-4}$ for $\varepsilon = 0.04$. We demonstrate the cross-section of the learned potential V_{θ} in Fig. 11, which almost coincides with the exact solution. The rRMSE and rMAE errors are provided in Table 4.

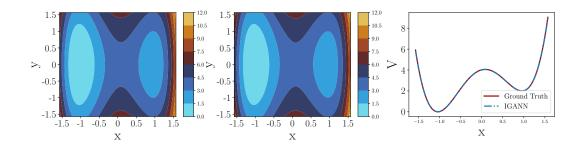


Figure 11: The learned potential V_{θ} compared with true potential for $\varepsilon = 0.04$ (the IGANN prediction (left), true potential (middle) and central line y = 0 (right).

Fuble I. Entimple 0.2.2				
	rRMSE (IGANN)	rMAE (IGANN)		
$\varepsilon = 0.1$	1.79%	0.880%		
$\varepsilon = 0.07$	2.96%	0.969%		
$\varepsilon = 0.04$	2.03%	1.53%		

Table 4: Example 5.2.2

5.2.3 Four-dimensional systems

In this section, we consider the four-dimensional dynamical system. The dynamical driving force f is constructed according to the Eq. (34), and the generalized potential is $V = 3(1-x^2)^2 + y^2 + z^2 + \omega^2 + x$. We set $\beta = 150$ with $\beta_{decay} = 2 \times 10^{-4}$ for $\varepsilon = 0.04$. At each training epoch, we collect 2000 samples with LHS sampling. We show the cross section of the learned potential V_{θ} in Fig. 12 and Fig. 13. As can be seen from the pictures, the solution almost coincides with the exact solution.

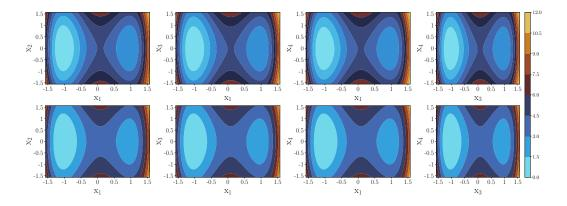


Figure 12: The learned potential V_{θ} compared with true potential for $\varepsilon = 0.04$ (the IGANN prediction (left), exact potential (middle) and central line y = 0 (right).

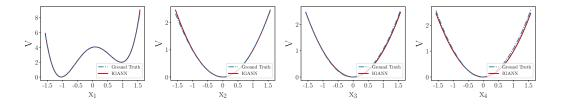


Figure 13: The learned potential V_{θ} compared with true potential for $\varepsilon = 0.04$ (the IGANN prediction (left), exact potential (middle) and central line y = 0 (right).

5.2.4 Eight-dimensional systems

In order to demonstrate the ability of our method for high dimension problems, an eight-dimensional dynamical system is constructed using Eq. (34), the generalized potential V is given by $3(1 - x_1^2)^2 + \sum_{i=2}^{8} x_i^2 + x$:

$$\boldsymbol{f}(\boldsymbol{x}) = \nabla \times \boldsymbol{f} - \frac{1}{\varepsilon} \nabla V(\boldsymbol{x}) \times \boldsymbol{f} - \nabla V(\boldsymbol{x})$$
(35)

We set $\beta = 150$ with $\beta_{decay} = 2 \times 10^{-4}$ for $\varepsilon = 0.04$. At each training epoch, we gather 2000 samples using LHS. We demonstrate the cross-section of the learned potential V_{θ} in Fig. 14, the upper picture is the learned solution in different coordinate planes $x_i - x_j$ by letting other coordinate components $x_k = 0, k \neq i, j$, and the lower picture is the exact solution in the corresponding plane. We can see the learned solution closely approaches the exact solution. For specific comparison, we present the solution on different axes x_i in Fig. 15, by letting the other coordinate components $x_j = 0, j \neq i$, the well can be captured accurately.

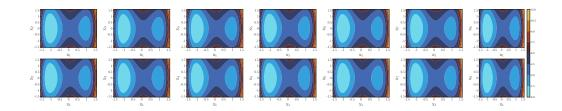


Figure 14: The upper pictures are learned potential V_{θ} (IGANN) and the lower pictures are exact potential V for $\varepsilon = 0.04$.

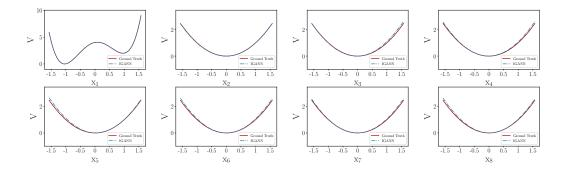


Figure 15: The learned potential V_{θ} (IGANN) compared with true potential for $\varepsilon = 0.04$.

5.2.5 Ten-dimensional systems

We also test our method in a ten-dimensional system which is tested by LLR method [18]. The system is described by

$$\dot{\boldsymbol{x}} = B\boldsymbol{h} \left(B^{-1}\boldsymbol{x} \right) + \sqrt{2\epsilon}B\boldsymbol{\xi}, \quad t > 0,$$

where $\mathbf{h}(\boldsymbol{y}) = (h_1(\boldsymbol{y}), \dots, h_{10}(\boldsymbol{y}))^T$ is a vector field with

$$h_{2k-1}(\boldsymbol{y}) = v_1(y_{2k-1}, y_{2k}) := -y_{2k-1} + y_{2k}(1 + \sin y_{2k-1}) h_{2k}(\boldsymbol{y}) = v_2(y_{2k-1}, y_{2k}) := -y_{2k} - y_{2k-1}(1 + \sin y_{2k-1}), \quad 1 \le k \le 5,$$

 $B = [b_{i,j}]$ is a 10 × 10 matrix given by

$$b_{i,j} = \begin{cases} 0.8, & \text{for } i = j = 2k - 1, 1 \le k \le 5\\ 1.25, & \text{for } i = j = 2k, 1 \le k \le 5\\ -0.5, & \text{for } j = i + 1, 1 \le i \le 9\\ 0, & \text{otherwise} \end{cases}$$

and coefficient $\varepsilon = 0.1$. We set $\beta = 80$ with $\beta_{decay} = 3 \times 10^{-4}$. At each training epoch, we gather 1×10^4 samples using LHS. As shown in Fig. 16, the results obtained by our IGANN method (upper) are completely consistent with the Ground Truth (lower).

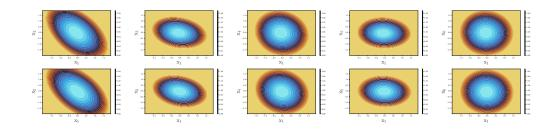


Figure 16: The learned potential V_{θ} (IGANN) compared with true potential for $\varepsilon = 0.1$.

6 Conclusion

In this paper, we present the input gradient annealing neural network method, which is simple yet effective regardless of the temperature of the dynamical system. This method can help compute the exact solution by adding a negative penalty term in the loss function. We examine its effectiveness in various examples, including gradient systems and non-gradient systems across different temperatures. In all examples, numerical solutions agree well with the reference solutions. Furthermore, this method does not require any prior knowledge of the free energy landscape or the force field, enabling us to study low-temperature systems.

References

- Yu A Berezin, VN Khudick, and MS Pekker. Conservative finite-difference schemes for the fokkerplanck equation not violating the law of an increasing entropy. *Journal of Computational Physics*, 69(1):163–174, 1987.
- [2] T Blum and AJ McKane. Variational schemes in the fokker-planck equation. Journal of Physics A: Mathematical and General, 29(9):1859, 1996.
- [3] Sara Bonella, Simone Meloni, and Giovanni Ciccotti. Theory and methods for rare events. *The European Physical Journal B*, 85:1–19, 2012.
- [4] Nan Chen and Andrew J Majda. Beating the curse of dimension with accurate statistics for the fokker-planck equation in complex turbulent systems. Proceedings of the National Academy of Sciences, 114(49):12864-12869, 2017.
- [5] Nan Chen and Andrew J Majda. Efficient statistically accurate algorithms for the fokker-planck equation in large dimensions. *Journal of Computational Physics*, 354:242–268, 2018.
- [6] MWMG Dissanayake and Nhan Phan-Thien. Neural-network-based approximations for solving partial differential equations. communications in Numerical Methods in Engineering, 10(3):195– 201, 1994.
- [7] Weinan E, Jiequn Han, and Arnulf Jentzen. Algorithms for solving high dimensional pdes: from nonlinear monte carlo to machine learning. *Nonlinearity*, 35(1):278, 2021.
- [8] Weinan E, Weiqing Ren, and Eric Vanden-Eijnden. String method for the study of rare events. *Physical Review B*, 66(5):052301, 2002.
- [9] Roberto F Galán, G Bard Ermentrout, and Nathaniel N Urban. Stochastic dynamics of uncoupled neural oscillators: Fokker-planck studies with the finite element method. *Physical Review E*, 76(5):056110, 2007.
- [10] Kaiming He, Xiangyu Zhang, Shaoqing Ren, and Jian Sun. Delving deep into rectifiers: Surpassing human-level performance on imagenet classification. In *Proceedings of the IEEE international* conference on computer vision, pages 1026–1034, 2015.

- [11] David Holcman and Zeev Schuss. Oscillatory survival probability and eigenvalues of the non-selfadjoint fokker-planck operator. *Multiscale Modeling & Simulation*, 12(3):1294–1308, 2014.
- [12] K Kikuchi, M Yoshida, T Maekawa, and H Watanabe. Metropolis monte carlo method as a numerical technique to solve the fokker—planck equation. *Chemical Physics Letters*, 185(3-4):335– 338, 1991.
- [13] Mark Grigor'evich Krein and Mark A Rutman. Linear operators leaving invariant a cone in a banach space. Uspekhi mat. nauk, 3(1):3–95, 1948.
- [14] Rep Kubo. The fluctuation-dissipation theorem. Reports on progress in physics, 29(1):255, 1966.
- [15] Alessandro Laio and Francesco L Gervasio. Metadynamics: a method to simulate rare events and reconstruct the free energy in biophysics, chemistry and material science. *Reports on Progress in Physics*, 71(12):126601, 2008.
- [16] Tony Lelièvre and Gabriel Stoltz. Partial differential equations and stochastic methods in molecular dynamics. Acta Numerica, 25:681–880, 2016.
- [17] Chunhe Li and Jin Wang. Quantifying cell fate decisions for differentiation and reprogramming of a human stem cell network: landscape and biological paths. *PLoS computational biology*, 9(8):e1003165, 2013.
- [18] Bo Lin, Qianxiao Li, and Weiqing Ren. Computing the invariant distribution of randomly perturbed dynamical systems using deep learning. *Journal of Scientific Computing*, 91(3):77, 2022.
- [19] Ziqi Liu, Wei Cai, and Zhi-Qin John Xu. Multi-scale deep neural network (mscalednn) for solving poisson-boltzmann equation in complex domains. *Communications in Computational Physics*, 28(5):1970–2001, 2020.
- [20] Wei-Liem Loh. On latin hypercube sampling. The annals of statistics, 24(5):2058–2080, 1996.
- [21] Tao Luo, Zheng Ma, Zhi-Qin John Xu, and Yaoyu Zhang. Theory of the frequency principle for general deep neural networks. CSIAM Transactions on Applied Mathematics, 2(3):484–507, 2021.
- [22] BJ Matkowsky and Z Schuss. Eigenvalues of the fokker-planck operator and the approach to equilibrium for diffusions in potential fields. SIAM Journal on Applied Mathematics, 40(2):242– 254, 1981.
- [23] Yulei Liao Ming et al. Deep nitsche method: Deep ritz method with essential boundary conditions. Communications in Computational Physics, 29(5):1365–1384, 2021.
- [24] Jiří Náprstek and Radomil Král. Finite element method analysis of fokker-plank equation in stationary and evolutionary versions. Advances in Engineering Software, 72:28–38, 2014.
- [25] Maziar Raissi, Paris Perdikaris, and George E Karniadakis. Physics-informed neural networks: A deep learning framework for solving forward and inverse problems involving nonlinear partial differential equations. *Journal of Computational physics*, 378:686–707, 2019.
- [26] Hannes Risken and Hannes Risken. Fokker-planck equation. Springer, 1996.
- [27] Behnam Sepehrian and Marzieh Karimi Radpoor. Numerical solution of non-linear fokker-planck equation using finite differences method and the cubic spline functions. Applied mathematics and computation, 262:187–190, 2015.
- [28] Glenn M Torrie and John P Valleau. Nonphysical sampling distributions in monte carlo free-energy estimation: Umbrella sampling. *Journal of Computational Physics*, 23(2):187–199, 1977.
- [29] Jin Wang, Li Xu, and Erkang Wang. Potential landscape and flux framework of nonequilibrium networks: Robustness, dissipation, and coherence of biochemical oscillations. *Proceedings of the National Academy of Sciences*, 105(34):12271–12276, 2008.

- [30] Jin Wang, Kun Zhang, Li Xu, and Erkang Wang. Quantifying the waddington landscape and biological paths for development and differentiation. *Proceedings of the National Academy of Sciences*, 108(20):8257–8262, 2011.
- [31] E Weinan and Bing Yu. The deep ritz method: A deep learning-based numerical algorithm for solving variational problems. *Communications in Mathematics and Statistics*, 1(6):1–12, 2018.
- [32] Yong Xu, Hao Zhang, Yongge Li, Kuang Zhou, Qi Liu, and Jürgen Kurths. Solving fokker-planck equation using deep learning. *Chaos: An Interdisciplinary Journal of Nonlinear Science*, 30(1), 2020.
- [33] Zhi-Qin John Xu, Yaoyu Zhang, and Tao Luo. Overview frequency principle/spectral bias in deep learning. arXiv preprint arXiv:2201.07395, 2022.
- [34] Zhi-Qin John Xu, Yaoyu Zhang, Tao Luo, Yanyang Xiao, and Zheng Ma. Frequency principle: Fourier analysis sheds light on deep neural networks. *Communications in Computational Physics*, 28(5):1746–1767, 2020.
- [35] Zhi-Qin John Xu, Yaoyu Zhang, and Yanyang Xiao. Training behavior of deep neural network in frequency domain. International Conference on Neural Information Processing, pages 264–274, 2019.
- [36] Yaohua Zang, Gang Bao, Xiaojing Ye, and Haomin Zhou. Weak adversarial networks for highdimensional partial differential equations. *Journal of Computational Physics*, 411:109409, 2020.
- [37] Lei Zhang, Weiqing Ren, Amit Samanta, and Qiang Du. Recent developments in computational modelling of nucleation in phase transformations. NPJ Computational Materials, 2(1):1–9, 2016.
- [38] Lulu Zhang, Tao Luo, Yaoyu Zhang, Weinan E, Zhi-Qin John Xu, and Zheng Ma. Mod-net: A machine learning approach via model-operator-data network for solving pdes. *Communications* in Computational Physics, 32(2):299–335, 2022.
- [39] Tianhan Zhang, Yuxiao Yi, Yifan Xu, Zhi X Chen, Yaoyu Zhang, E Weinan, and Zhi-Qin John Xu. A multi-scale sampling method for accurate and robust deep neural network to predict combustion chemical kinetics. *Combustion and Flame*, 245:112319, 2022.
- [40] Yaoyu Zhang, Tao Luo, Zheng Ma, and Zhi-Qin John Xu. A linear frequency principle model to understand the absence of overfitting in neural networks. *Chinese Physics Letters*, 38(3):038701, 2021.
- [41] Yue Zhao, Wei Zhang, and Tiejun Li. Epr-net: Constructing non-equilibrium potential landscape via a variational force projection formulation. arXiv preprint arXiv:2301.01946, 2023.
- [42] Peijie Zhou and Tiejun Li. Construction of the landscape for multi-stable systems: Potential landscape, quasi-potential, a-type integral and beyond. *The Journal of chemical physics*, 144(9), 2016.