Emotion-LLaMA: Multimodal Emotion Recognition and Reasoning with Instruction Tuning

Zebang Cheng¹, Zhi-Qi Cheng², Jun-Yan He³, Jingdong Sun², Kai Wang⁴, Yuxiang Lin¹, Zheng Lian⁵, Xiaojiang Peng¹, Alexander Hauptmann²

¹Shenzhen Technology University ²Carnegie Mellon University ³Alibaba Group ⁴National University of Singapore ⁵Institute of Automation, Chinese Academy of Sciences

Project: https://github.com/ZebangCheng/Emotion-LLaMA **Demo:** https://huggingface.co/spaces/ZebangCheng/Emotion-LLaMA

Abstract

Accurate emotion perception is crucial for various applications, including humancomputer interaction, education, and counseling. However, traditional singlemodality approaches often fail to capture the complexity of real-world emotional expressions, which are inherently multimodal. Moreover, existing Multimodal Large Language Models (MLLMs) face challenges in integrating audio and recognizing subtle facial micro-expressions. To address this, we introduce the MERR dataset, containing 28,618 coarse-grained and 4,487 fine-grained annotated samples across diverse emotional categories. This dataset enables models to learn from varied scenarios and generalize to real-world applications. Furthermore, we propose *Emotion-LLaMA*, a model that seamlessly integrates audio, visual, and textual inputs through emotion-specific encoders. By aligning features into a shared space and employing a modified LLaMA model with instruction tuning, Emotion-LLaMA significantly enhances both emotional recognition and reasoning capabilities. Extensive evaluations show Emotion-LLaMA outperforms other MLLMs, achieving top scores in Clue Overlap (7.83) and Label Overlap (6.25) on EMER, an F1 score of 0.9036 on MER2023 challenge, and the highest UAR (45.59) and WAR (59.37) in zero-shot evaluations on DFEW dataset.

1 Introduction

Emotion perception plays a vital role in applications such as human-computer interaction [13–15, 58, 51], educational assistance [31], and psychological counseling [6, 30]. While single-modality approaches, including *facial expression recognition* [33, 64, 52], *text emotion analysis* [37, 29, 20], and *audio emotion recognition* [23, 35, 27], have shown effectiveness, real-world emotional data is often multimodal, integrating text, audio, and images.

Despite extensive multimodal fusion methods having achieved promising improvements [10–12, 41–43, 68, 72, 75, 78], they mainly focus on feature interaction and modality completion, remaining under-explored for knowledge-level interaction which is essential for emotional reasoning of humans. Recently, *Multimodal Large Language Models (MLLMs)* have excelled in tasks such as visual-language understanding [48], visual question answering [79], and video understanding [46, 63]. However, for emotion recognition [33], models like GPT-4 with Vision (GPT-4V) still face two main challenges: the inability to process audio and the failure to recognize micro-expressions.

We argue that the lack of specialized multimodal emotion instruction datasets is the main factor limiting MLLMs' effectiveness. These issues stem from the inability of previous methods to ef-

fectively integrate audio inputs, which are crucial for capturing vocal tones and auditory cues, and their difficulty in recognizing subtle facial micro-expressions. These limitations lead to sub-optimal performance in real-world scenarios.

To address these challenges, we introduce the *MERR dataset* (Sec. 3.1), which enables multimodal large models and supports *instruction tuning* to learn from diverse scenarios and generalize to real-world applications. We also propose the *Emotion-LLaMA model* (Sec. 3.2), which integrates audio, visual, and textual inputs through emotion-specific encoders. By employing *instruction tuning* (Sec. 3.3), *Emotion-LLaMA* significantly enhances both the accuracy of emotional recognition and the depth of emotional reasoning, setting a new benchmark for multimodal emotion analysis. Extensive experiments and evaluations (Sec. 4) demonstrate Emotion-LLaMA's superiority, achieving top scores on EMER, MER2023¹, and DFEW datasets. Our main contributions are as follows:

- We constructed the *MERR dataset*, which includes 28,618 coarse-grained and 4,487 finegrained annotated samples, covering a wide range of emotional categories such as "doub" and "contempt". Unlike previous datasets, MERR's diverse emotional contexts allow models to learn from varied scenarios and generalize to real-world applications, serving as a valuable resource for advancing large-scale multimodal emotion model training and evaluation.
- We developed the *Emotion-LLaMA model*, which incorporates HuBERT for audio processing and multiview visual encoders (MAE, VideoMAE, EVA) for capturing facial details, dynamics, and context. By aligning these features into a modified LLaMA language model, *Emotion-LLaMA* enhances emotional recognition and reasoning capabilities. The model excels in multimodal emotion recognition and reasoning, particularly through the innovative use of *instruction tuning*, which significantly improves its performance.
- Extensive experiments demonstrate that *Emotion-LLaMA* significantly outperforms other MLLMs across multiple datasets, establishing it as the current state-of-the-art model in public competitions. It achieved the highest Clue Overlap score of 7.83 and Label Overlap score of 6.25 on the EMER dataset. Additionally, *Emotion-LLaMA* attained an impressive F1 score of 0.9036 on the MER2023 dataset. Furthermore, in zero-shot evaluations on the DFEW dataset, it achieved the highest Unweighted Average Recall (UAR) of 45.59 and Weighted Average Recall (WAR) of 59.37.

2 Related Work

To highlight our contributions, we review existing multimodal large language models and instruction tuning methods, emphasizing their limitations in emotional understanding.

Multimodal Large Language Models (MLLMs). MLLMs [1, 4, 9, 16, 54, 65] have gained substantial attention due to their powerful inferential capabilities. Research primarily focuses on leveraging pretrained models like CLIP [55], Q-Former [39], and ImageBind [25] for general domain applications [8, 73, 79]. However, even advanced models like GPT-4V [44] struggle with understanding audio emotional cues and recognizing facial micro-expressions due to the lack of specialized training on multimodal emotional datasets and emotion-related knowledge. Recently, researchers have begun training MLLMs on multimodal emotional datasets to identify emotion-triggering utterances in dialogues [2, 11], though these studies often lack detailed explanations. *In contrast, our proposed Emotion-LLaMA employs emotion-specific encoders to extract multimodal features, enhancing emotional recognition and reasoning capabilities.*

Instruction Tuning. Language instructions have been widely used across diverse NLP tasks [5, 17, 56, 76, 71]. Studies like InstructionGPT [53], FLAN [19], and OPT-IML [32] have explored instruction-tuning methods [66, 67] that significantly enhance the zero-shot and few-shot capabilities of LLMs. The vision field has also embraced language instructions for various vision-language tasks [1, 3, 22, 28, 34, 74]. LLaVA [48] converted image-text pairs into instruction-following data using a language-only model, while EmoVIT [69] generated visual emotion instruction data using paired annotations. However, these approaches often lack audio information, which is crucial for understanding human emotions. Due to high annotation costs, AffectGPT [45] manually annotated only 100 samples with emotion clues. *To address the scarcity of emotion-related instruction-following data, our approach generates multimodal descriptions using prior knowledge.*

¹http://merchallenge.cn/mer2023

3 Methodology

This section presents our proposed Emotion-LLaMA model, which consists of three key components: the MERR dataset construction (Sec. 3.1), the Multimodal Emotion-LLaMA model architecture (Sec. 3.2), and the training procedures (Sec. 3.3).

3.1 MERR Dataset Construction

The MERR dataset is constructed through a comprehensive process of emotional expression annotation in video data, as outlined in Algorithm 1 and Figure 1. First, facial features are extracted from each video frame using the OpenFace toolkit, which detects and scores Action Units (AUs) to identify the frame with the maximum cumulative intensity:

$$\mathbf{I}_{peak} = \arg\max_{k} \left(\sum_{i} S_{au_{i}}^{k}\right),\tag{1}$$

where S_{au_i} represents the intensity of each AU. These AUs are mapped to facial expression descriptions C_{ved} (Tables 7 and 8) to accurately depict facial movements. Next, MiniGPT-v2² analyzes the peak frame to extract contextual information C_{vod} , such as activities and environment (Figure 1), facilitating the identification of latent emotional elements within the background context. Qwen-Audio³ processes audio segments to extract nuances in speech and vocal tone, generating emotion-related descriptions C_{atd} . Visual and audio information are concatenated into a raw multimodal description, integrating sensory inputs to enhance the contextual supplementation for lexical subtitles. Lexical subtitles C_{ls} are integrated into the multimodal description, providing textual context that complements the audio and visual data. LLaMA-3⁴ refines these annotations by aggregating unimodal descriptions $(C_{ved}, C_{vod}, C_{atd}, C_{ls})$ into a detailed multimodal description C_{md} , following instructions and examples in Table 9. Finally, the comprehensive description C_{md} is used to annotate the peak frame, ensuring the video is annotated with detailed emotional descriptors.

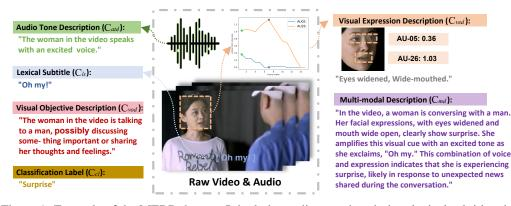


Figure 1: Example of the MERR dataset: It includes audio tone description, lexical subtitle, visual objective description, visual expression description, classification label, and multimodal description.

The MERR dataset extends the range of emotional categories and annotations beyond those found in existing datasets (Table 12). Each sample is annotated with an emotion label and described in terms of its emotional expression. The dataset was initially auto-annotated with coarse-grained labels for 28,618 samples from a large pool of unannotated data, and later refined to include 4,487 samples with fine-grained annotations. Figure 5 shows that, compared to other datasets, MERR encompasses a wider range of emotional categories, including easily confusable ones like "doubt" and "contempt". More details of MERR dataset construction are provided in the project homepage.

3.2 Multimodal Emotion-LLaMA Model

The proposed Multimodal Emotion Large Language Model (Emotion-LLaMA) architecture, depicted in Figure 2, comprises an audio encoder \mathcal{E}^{aud} , a visual encoder \mathcal{E}^{vis} , and a multimodal large language

²https://github.com/Vision-CAIR/MiniGPT-4/blob/main/demo_v2.py

³https://www.modelscope.cn/models/qwen/QWen-Audio/summary

⁴https://huggingface.co/meta-llama/Meta-Llama-3-8B-Instruct

Algorithm 1 Multimodal Emotion Annotation Procedure

Require: Video frames $V = f_1, f_2, \ldots, f_n$, Audio stream A Ensure: Annotated video with comprehensive emotional descriptors for the peak emotional expres-

sion frame

- 1: Initialize $I_{\text{peak}} \leftarrow 0$
- 2: Initialize $\dot{F}rame_{peak} \leftarrow \emptyset$
- 3: for each frame f_k in V do
- Detect AUs and compute $I_{AU} \leftarrow \sum_i S_{au_i}^k$ 4:
- 5:
- 6:
- $\begin{array}{l} \text{if } I_{\text{AU}} > I_{\text{peak}} \text{ then} \\ I_{\text{peak}} \leftarrow I_{\text{AU}} \\ Frame_{\text{peak}} \leftarrow f_k \end{array}$ 7:
- end if 8:
- 9: end for
- 10: Analyze $Frame_{peak}$ with OpenFace to obtain C_{ved}
- 11: Analyze $Frame_{peak}$ with MiniGPT-v2 to obtain C_{vod}
- 12: Analyze audio A with Qwen-Audio to obtain C_{atd}
- 13: Integrate C_{ls} , C_{ved} , C_{vod} , and C_{atd} to synthesize context
- 14: Generate comprehensive description C_{md} using LLaMA-3
- 15: Annotate $Frame_{peak}$ with C_{md} return Annotated $Frame_{peak}$

model ϕ . Given an input tuple $P = \langle Audio, Video, Prompt \rangle$, Emotion-LLaMA is formulated as:

$$O = \Psi(\phi, \mathcal{E}, \Omega, P)$$

= $\phi(\mathcal{E}^{aud}(\text{Audio}), \mathcal{E}^{vis}(\Omega(\text{Video})), \mathcal{E}^{tex}(\text{Prompt}))$ (2)

where ϕ , Ω , and \mathcal{E} denote the LLaMA language model [62], vision pre-processor, and multimodal encoder, respectively. \hat{O} represents the formatted output text result. The multimodal encoder \mathcal{E} consists of audio, vision, and text prompt encoders. Input Video is pre-processed to construct the frame sequence V and $Frame_{peak}$ (Sec. 3.1).

Multimodal Prompt Template. To address the intricate needs of emotional understanding, we craft a structured multimodal prompt template incorporating descriptive captions and emotion flags (as detailed in Table 13 and 14), directing the LLM to decipher latent correlations between emotional states and corresponding visual or auditory content. The template is denoted as:

[INST] < AudioFeature> <VideoFeature> [Task Identifier] Prompt [/INST]

Multiview Multimodal Encoder. To capture emotional cues in audio and visual modalities, we leverage the HuBERT [27] model as our audio encoder \mathcal{E}^{aud} and a multiview visual encoder \mathcal{E}^{vis} . HuBERT extracts a comprehensive auditory representation u^{aud} from the input audio signal A, exhibiting remarkable performance in emotion recognition tasks.

We use a vision preprocessor to unify vision modalities, including facial sequences and peak frame extracted from the input video. Three visual encoders $\mathcal{E}^{vis} = \mathcal{E}^{vis}_{qlo}, \mathcal{E}^{vis}_{loc}, \mathcal{E}^{vis}_{temp}$ are employed to comprehensively extract complementary multi-view visual emotional features:

- Local Encoder: A ViT-structured model pre-trained by the MAE scheme [60] extracts static facial expression features. A facial sequence is fed into the local encoder, and the output frame-wise features are fused by average pooling, producing the local visual feature $u_{loc}^{vis} = \text{AVG}(\mathcal{E}_{loc}^{vis}(V)).$
- Temporal Encoder: A VideoMAE [61] model, produces the temporal feature $u_{temp}^{vis} =$ $\mathcal{E}_{temp}^{vis}(V)$ of a facial sequence, learning facial dynamics that indicate emotional states and offering a temporal dynamic view of human emotion.
- Global Encoder: A ViT-structured model, EVA [24], initialized with official pre-trained weights, produces the visual feature $u_{glo}^{vis} = \mathcal{E}_{glo}^{vis}(Frame_{peak})$, capturing not only facial expressions but also background context.

Multimodal Integration and Tokenization. We use the LLaMA tokenizer, employing a byte-pair encoding (BPE) model based on SentencePiece [36], to address open vocabulary challenges and facilitate efficient processing of textual inputs. For multimodal emotional reasoning, a modified generate method iteratively selects the most probable tokens, producing contextually appropriate and emotionally nuanced responses.

To integrate audio and visual features with text tokens, we introduce a linear projection mechanism that transforms these features into a common dimensional space. This involves trainable linear mappings σ , which include σ^{aud} for the audio token, and σ^{vis}_{glo} , σ^{vis}_{loc} , and σ^{vis}_{temp} for the visual tokens. Specifically, we apply σ to convert multimodal feature u into language embedding tokens \mathcal{T} :

$$\mathcal{T} = \boldsymbol{\sigma} \cdot \boldsymbol{u}, \text{ with } \boldsymbol{u} = \boldsymbol{u}^{aud}, \boldsymbol{u}^{vis}_{alo}, \boldsymbol{u}^{vis}_{loc}, \boldsymbol{u}^{vis}_{temp}$$
(3)

The resulting multimodal tokens \mathcal{T} comprise a single audio token $\langle T^{aud} \rangle$, three visual tokens $\langle T^{vis}_{glo} \rangle$, $\langle T^{vis}_{loc} \rangle$, and $\langle T^{vis}_{temp} \rangle$, and a sequence of text tokens $\langle T^{tex}_0 \rangle, \ldots, \langle T^{tex}_N \rangle$. These tokens are fused through the inner cross-attention mechanism of Emotion-LLaMA, enabling it to capture and reason about the emotional content in the multimodal input.

By employing this linear projection and multimodal token representation, Emotion-LLaMA processes and integrates information from various modalities, leveraging the strengths of the underlying LLaMA model while incorporating essential emotional cues from audio and visual sources. Further details of the Emotion-LLaMA Model are provided in the code repository.

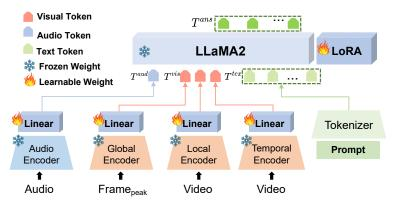


Figure 2: Architecture of Emotion-LLaMA, which integrates audio, visual, and text inputs for multimodal emotional recognition and reasoning.

3.3 Training of Emotion-LLaMA Model

We design a multi-task learning scheme to simultaneously supervise the model in learning emotional reasoning and recognition. The ground truth output and labels are converted and concatenated as standard text by a formatted template for autoregressive loss calculation [74]. Iterative random instruction sampling (see Table 13 and 14 for full list of instructions) for emotional reasoning and recognition tasks during training guides the model to learn a comprehensive understanding of emotional reasoning. Typically, Emotion-LLaMA is trained in a coarse-to-fine manner, consisting of the *Pre-training* and *Multimodal Instruction Tuning*:

Stage 1: Pretraining. Initially, the model is trained on coarse-grained data, including visual and audio descriptions. Distinct task identifiers help the model grasp emotions from multiple perspectives. This phase involves simple descriptions or classifications, facilitating the rapid alignment of multimodal feature tokens ($\langle T^{aud} \rangle$, $\langle T^{vis}_{glo} \rangle$, $\langle T^{vis}_{loc} \rangle$, and $\langle T^{vis}_{temp} \rangle$) to the word embedding space [8, 73]. More details are in the code repository.

Stage 2: Multimodal Instruction Tuning. The pretrained Emotion-LLaMA model is then refined using fine-grained instructional datasets to enhance its capacity for emotion recognition and reasoning. This stage utilizes multimodal instruction tuning datasets, incorporating comprehensive reasoning descriptions from the MERR dataset. The tuning process is extended to diverse sources, including MER2023 [43] and DFEW [33], which feature precisely annotated emotional categories. This phase ensures that the model not only identifies emotions accurately but also understands the underlying context and reasoning behind each emotion. More details are in the code repository.

4 Experiments

4.1 Experimental Setup

To verify the effectiveness of Emotion-LLaMA, we conducted extensive evaluations across four different datasets: MERR, MER2023 [43], DFEW [33], and EMER [45]. Notably, we utilized the MERR dataset for pre-training the model and then fine-tuned it on target datasets for evaluation.

Emotion Recognition Evaluation. We performed instruction-tuning on the MER2023 [43] and DFEW [33] datasets, allowing the model to integrate the emotional knowledge acquired during pre-training for enhanced emotion reasoning. To test the generalizability of our model, we used three datasets: MER2023, DFEW, and EMER. Both MER2023 and DFEW are multimodal emotion recognition datasets composed of movie and TV series clips, each annotated with various emotion categories. For fair comparisons, we evaluated Emotion-LLaMA on MER2023-SEMI using the F1 score and compared it with other MLLMs and state-of-the-art (SOTA) methods using unweighted average recall (UAR) and weighted average recall (WAR).

Emotion Reasoning Evaluation. The EMER dataset differs from traditional emotion datasets by including emotion trigger labels, such as facial micro-expressions, tone of speech, and video context information, in addition to emotion categories. To assess the emotional reasoning capabilities of different MLLMs on the EMER dataset, we employ ChatGPT to score their predictions, focusing on three key aspects: (1) the degree of overlap between emotion-related clues, (2) the degree of overlap between summarized emotional states, and (3) the completeness of the reasoning process across modalities. This multi-faceted evaluation provides a rigorous and in-depth assessment of the models' ability to understand and explain emotions in a multimodal context.

4.2 Implementation Details

For the global visual encoder, we employ the EVA model with full images sized at 448×448 pixels as input. For the local and temporal visual encoders, we first crop and align the faces within the images, then hierarchical sample 16 facial images as inputs for the MAE and VideoMAE models. The audio is handled by the HuBERT-Chinese large model. The extracted emotional features are transformed into a 4096-dimensional space via linear layers before being concatenated with text tokens.

During the tuning process, we froze the visual and audio backbones, focusing on training the linear projection layer. For the language model (LLM), we utilize LLaMA2-chat (7B) equipped with LoRA for parameter-efficient tuning. Following the Minigpt-v2 approach, we fine-tune the query and value projection matrices (W_q and W_v) by setting r = 64 and $\alpha = 16$. Consequently, the trainable parameters of Emotion-LLaMA totaled only 34 million, representing a mere 0.495% of the overall parameter count. We train on 4*A100 GPUs for 300,000 steps, which takes around 20 hours. Detailed information can be found on the project homepage and in the code repository.

4.3 Comparison with State-of-the-Art Methods

To comprehensively evaluate the performance of Emotion-LLaMA, we compared it with several state-of-the-art (SOTA) methods across different datasets.

Multimodal Emotion Reasoning Results. We compared Emotion-LLaMA with contemporary MLLMs such as Video-LLaMA [73], Video-ChatGPT [50], PandaGPT [59], VideoChat [40], and Valley [49], presenting the results in Table 1. VideoChat demonstrates that aligning visual data directly with textual embedding space (VideoChat-Embed) significantly outperforms converting it into textual format (VideoChat-Text), supporting our method of mapping audio and visual features to textual embedding space. Notably,

Table 1: Comparison of multimodal emotion reasoning results on the EMER dataset. Clue Overlap and Label Overlap scores range from 0 to 10.

Models	Clue Overlap	Label Overlap
VideoChat-Text [40]	6.42	3.94
Video-LLaMA [73]	6.64	4.89
Video-ChatGPT [50]	6.95	5.74
PandaGPT [59]	7.14	5.51
VideoChat-Embed [40]	7.15	5.65
Valley [49]	7.24	5.77
Emotion-LLaMA (ours)	7.83	6.25

other MLLMs that accept audio inputs, like PandaGPT and Video-LLaMA, show no standout performance, suggesting inefficiencies in extracting rich emotional content from audio. Emotion-LLaMA excels beyond these models across both Clue Overlap and Label Overlap evaluation metrics, highlighting our model's unparalleled ability to extract direct emotional features and engage in logical emotional reasoning. The scoring criteria and cases are presented in the appendix.

Multimodal Emotion Recognition Results. Table 2 presents the comparison results on the DFEW dataset. In the zero-shot scenario, Emotion-LLaMA demonstrates superior capabilities compared to all other MLLMs, showcasing its strong generalization ability. After fine-tuning, Emotion-LLaMA achieves the highest Unweighted Average Recall (UAR) and Weighted Average Recall (WAR) scores, further indicating its exceptional performance in emotion recognition tasks. These results highlight the effectiveness of our model in adapting to new datasets and accurately identifying emotions across various modalities. Overall, the results on multiple datasets of Emotion-LLaMA's performance highlight the effectiveness of our approach in accurately recognizing emotions from multimodal data.

Table 2: Comparison of multimodal emotion recognition results on DFEW. The upper part shows zero-shot performance, while the lower part shows results after fine-tuning.

Method	Нар	Sad	Neu	Ang	Sur	Dis	Fea	UAR	WAR
Zero-Shot									
Qwen-Audio [18]	25.97	12.93	67.04	29.20	6.12	0.00	35.36	25.23	31.74
LLaVA-NEXT [47]	57.46	79.42	38.95	0.00	0.00	0.00	0.00	25.12	33.75
MiniGPT-v2 [8]	84.25	47.23	22.28	20.69	2.04	0.00	0.55	25.29	34.47
Video-LLaVA(image) [46]	37.09	27.18	26.97	58.85	12.97	0.00	3.31	20.78	31.10
Video-LLaVA(video) [46]	51.94	39.84	29.78	58.85	0.00	0.00	2.76	26.17	35.24
Video-Llama [73]	20.25	67.55	80.15	5.29	4.76	0.00	9.39	26.77	35.75
GPT-4V [44]	62.00	70.00	56.00	51.00	32.00	10.00	51.00	-	55.00
Emotion-LLaMA (ours)	71.98	76.25	61.99	71.95	33.67	0.00	3.31	45.59	59.37
Fine-tuning									
EC-STFI [33]	79.18	49.05	57.85	60.98	46.15	2.76	21.51	45.35	56.51
Former-DFER [77]	84.05	62.57	67.52	70.03	56.43	3.45	31.78	53.69	65.70
IAL [38]	87.95	67.21	70.10	76.06	62.22	0.00	26.44	55.71	69.24
MAE-DFER [60]	92.92	77.46	74.56	76.94	60.99	18.62	42.35	63.41	74.43
VideoMAE [61]	93.09	78.78	71.75	78.74	63.44	17.93	41.46	63.60	74.60
Emotion-LLaMA (ours)	93.05	79.42	72.47	84.14	72.79	3.45	44.20	64.21	77.06

4.4 Multimodal Emotion Recognition Challenge

To further validate the effectiveness of our proposed Emotion-LLaMA model, we conducted experiments on the MER2023 Challenge⁵ dataset, comparing it with previous state-of-the-art supervised methods. The results, presented in Table 3, demonstrate that our model, which maps audio and visual features to the textual space, achieves the highest F1 score across various modalities.

This approach significantly enhances the context of the textual modality by providing a more comprehensive understanding of the information, thereby outperforming other models. By integrating audio, visual, and textual data, Emotion-LLaMA can better capture the nuances of emotional expression, leading to more accurate and reliable emotion recognition. These results showcase the robustness and versatility of our approach in handling complex multimodal data for emotion recognition tasks, making it a promising solution for real-world applications.

Table 3: Comparison of multimodal emotion recognition results on MER2023.

Method	Modality	F1 Score
MER2023-Baseline [43]	A, V	0.8675
MER2023-Baseline [43]	A, V, T	0.8640
Transformer [7]	A, V, T	0.8853
FBP [10]	A, V, T	0.8855
VAT [21]	A, V	0.8911
Emotion-LLaMA (ours)	A, V	0.8905
Emotion-LLaMA (ours)	A, V, T	0.9036

4.5 Qualitative Analysis of Emotion Reasoning

To illustrate the qualitative performance of Emotion-LLaMA, we present a detailed comparison of emotion reasoning results across different models. Table 4 displays the emotion reasoning results of the four highest-scoring models. The video shows a person smiling while questioning another individual, an expression of dissatisfaction that suggests an angry emotional state. Accurate emotion reasoning for this sample necessitates integrating information from multiple modalities. PandaGPT

⁵http://merchallenge.cn/mer2023

 MLLMs. Incorrect reasoning is marked in red, correct reasoning in blue, and hallucinations in gray.

 An Example of Multimodal Emotion Reasoning

Subtitle (En)	Are you really stupid or just pretending? Do I care about spending this money? It's just a joke.
Ground Truth	In the video, although she had a smile on her face, she questioned the other person, "Are you really stupid or just pretending?" expressing her dissatisfaction and anger towards the other person's act of pretending to be foolish. Therefore, it can be inferred that his emotional state is angry.
PandaGPT	The emotional state of this person appears to be positive and relaxed . They are smiling and laughing, indicating that they find the situation amusing or enjoyable. The woman's reaction to the man's joke suggests she is not offended or angry but finds it funny or amusing. This means that the interaction between the two individuals is friendly, not tense or uncomfortable.
VideoChat-Embed	Based on the video, the lady appears to be quite upset and angry. She discusses her financial losses and how her boyfriend seems indifferent to her feelings. She expresses a desire to spend money. The lady's facial expressions and gestures, such as frowning and clutching her purse tightly
Valley	From the video, we can infer that the woman might be in a neutral or mixed emotional state. In some scenes, she is smiling or making amusing faces, suggesting she feels happy or amused
Emotion-LLaMA	In the video, the woman's facial expressions, including a furrowed brow, lifted eyebrows, and a slightly lowered lip, suggest a mix of emotions. Her tone and intonation convey a sense of frustration, and her words reveal that she is questioning whether the other person is silly, indicating a sense of annoyance. Therefore, it is inferred that her emotional state is anger.

and Valley captured the correct visual features but failed to incorporate information from other modalities, incorrectly classifying the emotion as happy. In contrast, VideoChat-Embed eventually reached the correct inference, but its reasoning was compromised by hallucinations. Emotion-LLaMA went a step further by recognizing the tone of the person and combining subtle facial expressions with multimodal information for accurate emotion reasoning. This example demonstrates the superiority of our model in understanding and integrating emotional cues from various modalities, resulting in more precise and contextually relevant emotion recognition.

Figure 3 displays the recognition results of Emotion-LLaMA in comparison to other models. The left samples show that even when characters exhibit subtle emotional fluctuations lacking distinct emotional features, our Emotion-LLaMA model accurately discerns the true intentions behind the text. The right samples demonstrate that, unlike other language models, Emotion-LLaMA can extract multimodal emotional features to enhance the text, thereby accurately understanding the true emotions conveyed by the text. These qualitative results further illustrate the effectiveness of our model in capturing and interpreting emotional nuances across different modalities, leading to a more comprehensive and accurate understanding of human emotions.

4.6 Ablation Evaluation

We conducted a series of ablation experiments on the MER2023-SEMI [43] dataset to explore the effectiveness of each component of the proposed Emotion-LLaMA.

Investigation of Encoders. We explore various combinations of encoders. As shown in Table 5, the combinations listed in the upper part are fused by the part of the modalities, while the rest capture all the modalities. The best combination of the audio and multiview visual encoders is the HuBERT+MAE+VideoMAE+EVA, which obtained a 0.891 F1 score. Two observations are worth noting: 1) multiple modalities, including audio, static, and dynamic vision, are compensated for in the emotion capturing process; 2) the spatial, spatial-context, and temporal information are fully considered by the multiview visual module, which exhibits a significant improvement over single-view approaches. These findings highlight the importance of incorporating diverse modalities and considering multiple aspects of visual information for accurate emotion recognition.

Effect of Sample Selection Strategy. To better understand the effect of the sample selection strategy, we compared our strategy against traditional semi-supervised approaches, as shown in Table 6. Due to the limited size of the MER2023 training dataset, which contains only 3,373 samples, pre-training on this dataset can lead to difficulties in fitting models with transformer structures, resulting in a

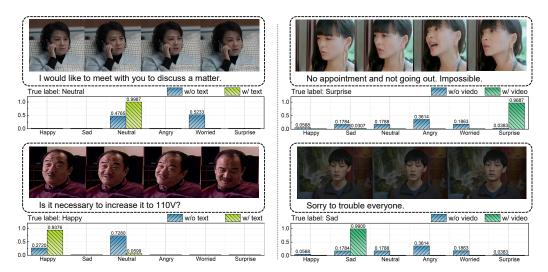


Figure 3: Visualization of the output probability distribution for multimodal emotion recognition by different models. Each sample is represented by two bar graphs: the left graph displays the results from other models, and the right graph shows the results from Emotion-LLaMA.

low F1 score of 0.7977. We then compared traditional semi-supervised approaches, which involve assigning pseudo-labels to all unlabeled samples or selectively giving pseudo-labels to those samples that exhibit high softmax scores during inference. There are 73,148 and 36,490 samples selected by these two strategies, respectively. During the pre-training phase, a substantial increase in data volume can significantly enhance performance, even introducing considerable noise. Ultimately, the model tuning on our automatically annotated MERR dataset achieves the best model performance. This demonstrates the effectiveness and robustness of the proposed Emotion-LLaMA in leveraging large-scale, diverse datasets for improved emotion recognition and reasoning.

Table 5: Ablation Study Results for Different Encoders				
Audio Encoder	Visual Encoder	F1 Score		
HuBERT	-	0.8394		
-	MAE	0.6366		
-	VideoMAE	0.6762		
-	EVA	0.6635		
-	MAE, VideoMAE, EVA	0.7122		
HuBERT	MAE	0.8800		
HuBERT	VideoMAE	0.8805		
HuBERT	EVA	0.8757		
HuBERT	MAE, VideoMAE	0.8880		
HuBERT	MAE, EVA	0.8896		
HuBERT	VideoMAE, EVA	0.8802		
HuBERT	MAE, VideoMAE, EVA	0.8910		

Table 6: Ablation Study Results for Different Training Strategies. "Standard Training" involves training solely with the dataset. Both "High-Confidence Training" and "Pseudo-Label Training" are semi-supervised learning strategies; the former uses only high-confidence pseudo-labeled data, while the latter utilizes all available data. "Instruction Tuning" employs annotated data.

Strategy	F1 Score
Standard Training	0.7917
High-Confidence Training	0.8831
Pseudo-Label Training	0.8950
Instruction Tuning	0.9036

5 Conclusion

In this paper, we have introduced a multimodal large language model, Emotion-LLaMA, designed to recognize and understand human emotional states in the real world. Initially, we employed open-source tools for automated selection and annotation of the Multimodal Emotion Recognition and Reasoning (MERR) dataset, on which we pre-trained our model. Subsequently, we performed instruction-tuning on datasets such as MER2023 and DFEW, achieving state-of-the-art (SOTA) scores. We then compared the predictive outcomes of Emotion-LLaMA with other MLLMs, demonstrating our model's robust generalization capabilities in emotion recognition and reasoning. The experimental results and qualitative analysis presented in this paper highlight the effectiveness of our approach in capturing and interpreting emotional cues from multiple modalities, leading to more accurate and contextually relevant emotion recognition. We believe that Emotion-LLaMA has the potential to advance the field of multimodal emotion understanding and pave the way for more empathetic and emotionally intelligent AI systems.

References

- Jean-Baptiste Alayrac, Jeff Donahue, Pauline Luc, Antoine Miech, Iain Barr, Yana Hasson, Karel Lenc, Arthur Mensch, Katherine Millican, Malcolm Reynolds, et al. Flamingo: a visual language model for few-shot learning. *Advances in neural information processing systems*, 35:23716–23736, 2022.
- [2] Mohammed Abbas Ansari, Chandni Saxena, Tanvir Ahmad, et al. Jmi at semeval 2024 task 3: Two-step approach for multimodal ecac using in-context learning with gpt and instruction-tuned llama models. *arXiv preprint arXiv:2403.04798*, 2024.
- [3] Anas Awadalla, Irena Gao, Joshua Gardner, Jack Hessel, Yusuf Hanafy, Wanrong Zhu, Kalyani Marathe, Yonatan Bitton, Samir Gadre, Jenia Jitsev, Simon Kornblith, Pang Wei Koh, Gabriel Ilharco, Mitchell Wortsman, and Ludwig Schmidt. Openflamingo, March 2023.
- [4] Jinze Bai, Shuai Bai, Shusheng Yang, Shijie Wang, Sinan Tan, Peng Wang, Junyang Lin, Chang Zhou, and Jingren Zhou. Qwen-vl: A frontier large vision-language model with versatile abilities. arXiv preprint arXiv:2308.12966, 2023.
- [5] Tom Brown, Benjamin Mann, Nick Ryder, Melanie Subbiah, Jared D Kaplan, Prafulla Dhariwal, Arvind Neelakantan, Pranav Shyam, Girish Sastry, Amanda Askell, et al. Language models are few-shot learners. *Advances in Neural Information Processing Systems*, 2020.
- [6] Min Cao and Zhendong Wan. Psychological counseling and character analysis algorithm based on image emotion. *IEEE Access*, 2020.
- [7] Haifeng Chen, Chujia Guo, Yan Li, Peng Zhang, and Dongmei Jiang. Semi-supervised multimodal emotion recognition with class-balanced pseudo-labeling. In *Proceedings of the 31st* ACM International Conference on Multimedia, pages 9556–9560, 2023.
- [8] Jun Chen, Deyao Zhu, Xiaoqian Shen, Xiang Li, Zechun Liu, Pengchuan Zhang, Raghuraman Krishnamoorthi, Vikas Chandra, Yunyang Xiong, and Mohamed Elhoseiny. Minigpt-v2: large language model as a unified interface for vision-language multi-task learning. *arXiv preprint arXiv:2310.09478*, 2023.
- [9] Keqin Chen, Zhao Zhang, Weili Zeng, Richong Zhang, Feng Zhu, and Rui Zhao. Shikra: Unleashing multimodal llm's referential dialogue magic. *arXiv preprint arXiv:2306.15195*, 2023.
- [10] Zebang Cheng, Yuxiang Lin, Zhaoru Chen, Xiang Li, Shuyi Mao, Fan Zhang, Daijun Ding, Bowen Zhang, and Xiaojiang Peng. Semi-supervised multimodal emotion recognition with expression mae. In *Proceedings of the 31st ACM International Conference on Multimedia*, pages 9436–9440, 2023.
- [11] Zebang Cheng, Fuqiang Niu, Yuxiang Lin, Zhi-Qi Cheng, Bowen Zhang, and Xiaojiang Peng. Mips at semeval-2024 task 3: Multimodal emotion-cause pair extraction in conversations with multimodal language models. arXiv preprint arXiv:2404.00511, 2024.
- [12] Zhi-Qi Cheng, Qi Dai, Siyao Li, Teruko Mitamura, and Alexander Hauptmann. Gsrformer: Grounded situation recognition transformer with alternate semantic attention refinement. In Proceedings of the 30th ACM International Conference on Multimedia, pages 3272–3281, 2022.
- [13] Zhi-Qi Cheng, Yang Liu, Xiao Wu, and Xian-Sheng Hua. Video ecommerce: Towards online video advertising. In *Proceedings of the 24th ACM international conference on Multimedia*, pages 1365–1374, 2016.
- [14] Zhi-Qi Cheng, Xiao Wu, Yang Liu, and Xian-Sheng Hua. Video ecommerce++: Toward large scale online video advertising. *IEEE transactions on multimedia*, 19(6):1170–1183, 2017.
- [15] Zhi-Qi Cheng, Xiao Wu, Yang Liu, and Xian-Sheng Hua. Video2shop: Exact matching clothes in videos to online shopping images. In *Proceedings of the IEEE conference on computer vision and pattern recognition*, pages 4048–4056, 2017.

- [16] Wei-Lin Chiang, Zhuohan Li, Zi Lin, Ying Sheng, Zhanghao Wu, Hao Zhang, Lianmin Zheng, Siyuan Zhuang, Yonghao Zhuang, Joseph E. Gonzalez, Ion Stoica, and Eric P. Xing. Vicuna: An open-source chatbot impressing gpt-4 with 90%* chatgpt quality, March 2023.
- [17] Aakanksha Chowdhery, Sharan Narang, Jacob Devlin, Maarten Bosma, Gaurav Mishra, Adam Roberts, Paul Barham, Hyung Won Chung, Charles Sutton, Sebastian Gehrmann, et al. Palm: Scaling language modeling with pathways. *arXiv preprint arXiv:2204.02311*, 2022.
- [18] Yunfei Chu, Jin Xu, Xiaohuan Zhou, Qian Yang, Shiliang Zhang, Zhijie Yan, Chang Zhou, and Jingren Zhou. Qwen-audio: Advancing universal audio understanding via unified large-scale audio-language models. arXiv preprint arXiv:2311.07919, 2023.
- [19] Hyung Won Chung, Le Hou, Shayne Longpre, Barret Zoph, Yi Tay, William Fedus, Eric Li, Xuezhi Wang, Mostafa Dehghani, Siddhartha Brahma, et al. Scaling instruction-finetuned language models. arXiv preprint arXiv:2210.11416, 2022.
- [20] Jacob Devlin, Ming-Wei Chang, Kenton Lee, and Kristina Toutanova. Bert: Pre-training of deep bidirectional transformers for language understanding. arXiv preprint arXiv:1810.04805, 2018.
- [21] Chaoyue Ding, Daoming Zong, Baoxiang Li, Ken Zheng, Dinghao Zhou, Jiakui Li, and Qunyan Zhou. Learning aligned audiovisual representations for multimodal sentiment analysis. In Proceedings of the 1st International Workshop on Multimodal and Responsible Affective Computing, pages 21–28, 2023.
- [22] Danny Driess, Fei Xia, Mehdi SM Sajjadi, Corey Lynch, Aakanksha Chowdhery, Brian Ichter, Ayzaan Wahid, Jonathan Tompson, Quan Vuong, Tianhe Yu, et al. PaLM-E: An embodied multimodal language model. arXiv preprint arXiv:2303.03378, 2023.
- [23] Weiquan Fan, Xiangmin Xu, Xiaofen Xing, Weidong Chen, and Dongyan Huang. Lssed: a large-scale dataset and benchmark for speech emotion recognition. In *ICASSP 2021-2021 IEEE International Conference on Acoustics, Speech and Signal Processing (ICASSP)*, pages 641–645. IEEE, 2021.
- [24] Yuxin Fang, Wen Wang, Binhui Xie, Quan Sun, Ledell Wu, Xinggang Wang, Tiejun Huang, Xinlong Wang, and Yue Cao. Eva: Exploring the limits of masked visual representation learning at scale. In *Proceedings of the IEEE/CVF Conference on Computer Vision and Pattern Recognition*, pages 19358–19369, 2023.
- [25] Rohit Girdhar, Alaaeldin El-Nouby, Zhuang Liu, Mannat Singh, Kalyan Vasudev Alwala, Armand Joulin, and Ishan Misra. Imagebind: One embedding space to bind them all. In Proceedings of the IEEE/CVF Conference on Computer Vision and Pattern Recognition, pages 15180–15190, 2023.
- [26] Kaiming He, Xinlei Chen, Saining Xie, Yanghao Li, Piotr Dollár, and Ross Girshick. Masked autoencoders are scalable vision learners. In *Proceedings of the IEEE/CVF conference on computer vision and pattern recognition*, pages 16000–16009, 2022.
- [27] Wei-Ning Hsu, Benjamin Bolte, Yao-Hung Hubert Tsai, Kushal Lakhotia, Ruslan Salakhutdinov, and Abdelrahman Mohamed. Hubert: Self-supervised speech representation learning by masked prediction of hidden units. *IEEE/ACM Transactions on Audio, Speech, and Language Processing*, 29:3451–3460, 2021.
- [28] Shaohan Huang, Li Dong, Wenhui Wang, Yaru Hao, Saksham Singhal, Shuming Ma, Tengchao Lv, Lei Cui, Owais Khan Mohammed, Qiang Liu, et al. Language is not all you need: Aligning perception with language models. arXiv preprint arXiv:2302.14045, 2023.
- [29] Lai Po Hung and Suraya Alias. Beyond sentiment analysis: A review of recent trends in text based sentiment analysis and emotion detection. *Journal of Advanced Computational Intelligence and Intelligent Informatics*, 27(1):84–95, 2023.
- [30] Ashley Hutchison and Larry Gerstein. Emotion recognition, emotion expression, and cultural display rules: Implications for counseling. *Journal of Asia Pacific Counseling*, 7(1), 2017.

- [31] Maryam Imani and Gholam Ali Montazer. A survey of emotion recognition methods with emphasis on e-learning environments. *Journal of Network and Computer Applications*, 147:102423, 2019.
- [32] Srinivasan Iyer, Xi Victoria Lin, Ramakanth Pasunuru, Todor Mihaylov, Dániel Simig, Ping Yu, Kurt Shuster, Tianlu Wang, Qing Liu, Punit Singh Koura, et al. Opt-iml: Scaling language model instruction meta learning through the lens of generalization. arXiv preprint arXiv:2212.12017, 2022.
- [33] Xingxun Jiang, Yuan Zong, Wenming Zheng, Chuangao Tang, Wanchuang Xia, Cheng Lu, and Jiateng Liu. Dfew: A large-scale database for recognizing dynamic facial expressions in the wild. In *Proceedings of the 28th ACM international conference on multimedia*, pages 2881–2889, 2020.
- [34] Jing Yu Koh, Ruslan Salakhutdinov, and Daniel Fried. Grounding language models to images for multimodal generation. *arXiv preprint arXiv:2301.13823*, 2023.
- [35] Vladimir Kondratenko, Artem Sokolov, Nikolay Karpov, Oleg Kutuzov, Nikita Savushkin, and Fyodor Minkin. Large raw emotional dataset with aggregation mechanism. *arXiv preprint arXiv:2212.12266*, 2022.
- [36] Taku Kudo and John Richardson. Sentencepiece: A simple and language independent subword tokenizer and detokenizer for neural text processing. arXiv preprint arXiv:1808.06226, 2018.
- [37] Shanglin Lei, Guanting Dong, Xiaoping Wang, Keheng Wang, and Sirui Wang. Instructerc: Reforming emotion recognition in conversation with a retrieval multi-task llms framework. *arXiv preprint arXiv:2309.11911*, 2023.
- [38] Hanting Li, Hongjing Niu, Zhaoqing Zhu, and Feng Zhao. Intensity-aware loss for dynamic facial expression recognition in the wild. In *Proceedings of the AAAI Conference on Artificial Intelligence*, volume 37, pages 67–75, 2023.
- [39] Junnan Li, Dongxu Li, Silvio Savarese, and Steven Hoi. Blip-2: Bootstrapping language-image pre-training with frozen image encoders and large language models. In *International conference on machine learning*, pages 19730–19742. PMLR, 2023.
- [40] KunChang Li, Yinan He, Yi Wang, Yizhuo Li, Wenhai Wang, Ping Luo, Yali Wang, Limin Wang, and Yu Qiao. Videochat: Chat-centric video understanding. arXiv preprint arXiv:2305.06355, 2023.
- [41] Xiang Li, Zhi-Qi Cheng, Jun-Yan He, Xiaojiang Peng, and Alexander G Hauptmann. Mm-tts: A unified framework for multimodal, prompt-induced emotional text-to-speech synthesis. *arXiv* preprint arXiv:2404.18398, 2024.
- [42] Yong Li, Yuanzhi Wang, and Zhen Cui. Decoupled multimodal distilling for emotion recognition. In Proceedings of the IEEE/CVF Conference on Computer Vision and Pattern Recognition, pages 6631–6640, 2023.
- [43] Zheng Lian, Haiyang Sun, Licai Sun, Kang Chen, Mngyu Xu, Kexin Wang, Ke Xu, Yu He, Ying Li, Jinming Zhao, et al. Mer 2023: Multi-label learning, modality robustness, and semisupervised learning. In *Proceedings of the 31st ACM International Conference on Multimedia*, pages 9610–9614, 2023.
- [44] Zheng Lian, Licai Sun, Haiyang Sun, Kang Chen, Zhuofan Wen, Hao Gu, Bin Liu, and Jianhua Tao. Gpt-4v with emotion: A zero-shot benchmark for generalized emotion recognition. *Information Fusion*, page 102367, 2024.
- [45] Zheng Lian, Licai Sun, Mingyu Xu, Haiyang Sun, Ke Xu, Zhuofan Wen, Shun Chen, Bin Liu, and Jianhua Tao. Explainable multimodal emotion reasoning. arXiv preprint arXiv:2306.15401, 2023.
- [46] Bin Lin, Bin Zhu, Yang Ye, Munan Ning, Peng Jin, and Li Yuan. Video-Ilava: Learning united visual representation by alignment before projection. arXiv preprint arXiv:2311.10122, 2023.

- [47] Haotian Liu, Chunyuan Li, Yuheng Li, Bo Li, Yuanhan Zhang, Sheng Shen, and Yong Jae Lee. Llava-next: Improved reasoning, ocr, and world knowledge, 2024.
- [48] Haotian Liu, Chunyuan Li, Qingyang Wu, and Yong Jae Lee. Visual instruction tuning. *NeurIPS*, 36, 2024.
- [49] Ruipu Luo, Ziwang Zhao, Min Yang, Junwei Dong, Minghui Qiu, Pengcheng Lu, Tao Wang, and Zhongyu Wei. Valley: Video assistant with large language model enhanced ability. arXiv preprint arXiv:2306.07207, 2023.
- [50] Muhammad Maaz, Hanoona Rasheed, Salman Khan, and Fahad Shahbaz Khan. Video-chatgpt: Towards detailed video understanding via large vision and language models. arXiv preprint arXiv:2306.05424, 2023.
- [51] I Scott MacKenzie. Human-computer interaction: An empirical research perspective. 2024.
- [52] Jia Le Ngwe, Kian Ming Lim, Chin Poo Lee, and Thian Song Ong. Patt-lite: Lightweight patch and attention mobilenet for challenging facial expression recognition. *arXiv preprint arXiv:2306.09626*, 2023.
- [53] Long Ouyang, Jeffrey Wu, Xu Jiang, Diogo Almeida, Carroll Wainwright, Pamela Mishkin, Chong Zhang, Sandhini Agarwal, Katarina Slama, Alex Ray, et al. Training language models to follow instructions with human feedback. *Advances in Neural Information Processing Systems*, 2022.
- [54] Zhiliang Peng, Wenhui Wang, Li Dong, Yaru Hao, Shaohan Huang, Shuming Ma, and Furu Wei. Kosmos-2: Grounding multimodal large language models to the world. *arXiv preprint arXiv:2306.14824*, 2023.
- [55] Alec Radford, Jong Wook Kim, Chris Hallacy, Aditya Ramesh, Gabriel Goh, Sandhini Agarwal, Girish Sastry, Amanda Askell, Pamela Mishkin, Jack Clark, et al. Learning transferable visual models from natural language supervision. In *International conference on machine learning*, pages 8748–8763. PMLR, 2021.
- [56] Colin Raffel, Noam Shazeer, Adam Roberts, Katherine Lee, Sharan Narang, Michael Matena, Yanqi Zhou, Wei Li, and Peter J Liu. Exploring the limits of transfer learning with a unified text-to-text transformer. *The Journal of Machine Learning Research*, 2020.
- [57] Rico Sennrich, Barry Haddow, and Alexandra Birch. Neural machine translation of rare words with subword units. *arXiv preprint arXiv:1508.07909*, 2015.
- [58] Gaurav Sinha, Rahul Shahi, and Mani Shankar. Human computer interaction. In 2010 3rd International Conference on Emerging Trends in Engineering and Technology, pages 1–4. IEEE, 2010.
- [59] Yixuan Su, Tian Lan, Huayang Li, Jialu Xu, Yan Wang, and Deng Cai. Pandagpt: One model to instruction-follow them all. *arXiv preprint arXiv:2305.16355*, 2023.
- [60] Licai Sun, Zheng Lian, Bin Liu, and Jianhua Tao. Mae-dfer: Efficient masked autoencoder for self-supervised dynamic facial expression recognition. In *Proceedings of the 31st ACM International Conference on Multimedia*, pages 6110–6121, 2023.
- [61] Zhan Tong, Yibing Song, Jue Wang, and Limin Wang. Videomae: Masked autoencoders are data-efficient learners for self-supervised video pre-training. Advances in neural information processing systems, 35:10078–10093, 2022.
- [62] Hugo Touvron, Louis Martin, Kevin Stone, Peter Albert, Amjad Almahairi, Yasmine Babaei, Nikolay Bashlykov, Soumya Batra, Prajjwal Bhargava, Shruti Bhosale, et al. Llama 2: Open foundation and fine-tuned chat models. arXiv preprint arXiv:2307.09288, 2023.
- [63] Shuyuan Tu, Qi Dai, Zuxuan Wu, Zhi-Qi Cheng, Han Hu, and Yu-Gang Jiang. Implicit temporal modeling with learnable alignment for video recognition. In *Proceedings of the IEEE/CVF International Conference on Computer Vision*, pages 19936–19947, 2023.

- [64] Kai Wang, Xiaojiang Peng, Jianfei Yang, Shijian Lu, and Yu Qiao. Suppressing uncertainties for large-scale facial expression recognition. In *Proceedings of the IEEE/CVF conference on computer vision and pattern recognition*, pages 6897–6906, 2020.
- [65] Wenhai Wang, Zhe Chen, Xiaokang Chen, Jiannan Wu, Xizhou Zhu, Gang Zeng, Ping Luo, Tong Lu, Jie Zhou, Yu Qiao, et al. Visionllm: Large language model is also an open-ended decoder for vision-centric tasks. arXiv preprint arXiv:2305.11175, 2023.
- [66] Yizhong Wang, Yeganeh Kordi, Swaroop Mishra, Alisa Liu, Noah A Smith, Daniel Khashabi, and Hannaneh Hajishirzi. Self-instruct: Aligning language model with self generated instructions. arXiv preprint arXiv:2212.10560, 2022.
- [67] Yizhong Wang, Swaroop Mishra, Pegah Alipoormolabashi, Yeganeh Kordi, Amirreza Mirzaei, Anjana Arunkumar, Arjun Ashok, Arut Selvan Dhanasekaran, Atharva Naik, David Stap, et al. Benchmarking generalization via in-context instructions on 1,600+ language tasks. arXiv preprint arXiv:2204.07705, 2022.
- [68] Yuanzhi Wang, Yong Li, and Zhen Cui. Incomplete multimodality-diffused emotion recognition. Advances in Neural Information Processing Systems, 36, 2024.
- [69] Hongxia Xie, Chu-Jun Peng, Yu-Wen Tseng, Hung-Jen Chen, Chan-Feng Hsu, Hong-Han Shuai, and Wen-Huang Cheng. Emovit: Revolutionizing emotion insights with visual instruction tuning. arXiv preprint arXiv:2404.16670, 2024.
- [70] Jingyuan Yang, Qirui Huang, Tingting Ding, Dani Lischinski, Danny Cohen-Or, and Hui Huang. Emoset: A large-scale visual emotion dataset with rich attributes. In *Proceedings of the IEEE/CVF International Conference on Computer Vision*, pages 20383–20394, 2023.
- [71] Xiang Yue, Xingwei Qu, Ge Zhang, Yao Fu, Wenhao Huang, Huan Sun, Yu Su, and Wenhu Chen. Mammoth: Building math generalist models through hybrid instruction tuning. *arXiv* preprint arXiv:2309.05653, 2023.
- [72] AmirAli Bagher Zadeh, Paul Pu Liang, Soujanya Poria, Erik Cambria, and Louis-Philippe Morency. Multimodal language analysis in the wild: Cmu-mosei dataset and interpretable dynamic fusion graph. In *Proceedings of the 56th Annual Meeting of the Association for Computational Linguistics (Volume 1: Long Papers)*, pages 2236–2246, 2018.
- [73] Hang Zhang, Xin Li, and Lidong Bing. Video-Ilama: An instruction-tuned audio-visual language model for video understanding. *arXiv preprint arXiv:2306.02858*, 2023.
- [74] Renrui Zhang, Jiaming Han, Aojun Zhou, Xiangfei Hu, Shilin Yan, Pan Lu, Hongsheng Li, Peng Gao, and Yu Qiao. Llama-adapter: Efficient fine-tuning of language models with zero-init attention. arXiv preprint arXiv:2303.16199, 2023.
- [75] Sitao Zhang, Yimu Pan, and James Z Wang. Learning emotion representations from verbal and nonverbal communication. In *Proceedings of the IEEE/CVF Conference on Computer Vision* and Pattern Recognition, pages 18993–19004, 2023.
- [76] Susan Zhang, Stephen Roller, Naman Goyal, Mikel Artetxe, Moya Chen, Shuohui Chen, Christopher Dewan, Mona Diab, Xian Li, Xi Victoria Lin, et al. OPT: Open pre-trained transformer language models. *arXiv preprint arXiv:2205.01068*, 2022.
- [77] Zengqun Zhao and Qingshan Liu. Former-dfer: Dynamic facial expression recognition transformer. In *Proceedings of the 29th ACM International Conference on Multimedia*, pages 1553–1561, 2021.
- [78] Hengshun Zhou, Debin Meng, Yuanyuan Zhang, Xiaojiang Peng, Jun Du, Kai Wang, and Yu Qiao. Exploring emotion features and fusion strategies for audio-video emotion recognition. In 2019 International conference on multimodal interaction, pages 562–566, 2019.
- [79] Deyao Zhu, Jun Chen, Xiaoqian Shen, Xiang Li, and Mohamed Elhoseiny. Minigpt-4: Enhancing vision-language understanding with advanced large language models. *arXiv preprint arXiv:2304.10592*, 2023.

A MERR Dataset Details

A.1 Emotion Categories and Annotations

The Multimodal Emotion Recognition and Reasoning (MERR) dataset covers a diverse range of emotion categories, including some that are often overlooked or challenging to distinguish, as shown in Figure 4 and Figure 5. The dataset includes nine emotion categories: neutral, happy, angry, worried, surprise, sad, fear, doubt, and contempt. While the first seven categories are commonly addressed in most emotion datasets, MERR stands out by also focusing on doubt and contempt. These two categories are often underrepresented due to the difficulty in collecting sufficient samples and the potential for confusion with other emotions. Doubt, for example, can easily be mistaken for worry, as both emotions involve a sense of uncertainty and concern. However, there are subtle differences in facial expressions and contextual cues that can help distinguish between the two. Doubt often involves a more questioning or skeptical facial expression, with raised eyebrows and a slight frown, whereas worry tends to have a more anxious or apprehensive appearance, with furrowed brows and a downturned mouth. Contempt, on the other hand, is frequently misclassified as happiness due to the presence of a smile. However, the smile associated with contempt is often a scornful or dismissive one, accompanied by a slight sneer or a raised upper lip. The context and manner in which the smile is displayed can help differentiate between genuine happiness and contemptuous expression.

To accurately categorize these challenging emotions, the MERR dataset relies on rich multimodal descriptions that provide a comprehensive understanding of the emotional state and its context. These descriptions go beyond simple categorical labels and offer detailed insights into the facial expressions, body language, vocal cues, and situational factors that contribute to the emotional interpretation. Table 9 presents a template for the multimodal descriptions used in MERR, showcasing the different components that are captured for each sample. The descriptions include a visual expression component that focuses on the specific facial movements and action units associated with the emotion, a visual objective component that describes the overall scene and context, an audio tone component that captures the vocal cues and intonation, and a textual component that provides the transcribed speech or dialogue. To further illustrate the value of these detailed annotations, Tables 10 and 11 provide specific examples of annotated samples for doubt and contempt, respectively.

A.2 Data Filtering and Pseudo-Labeling

To create a high-quality dataset for multimodal emotion recognition and reasoning, we employed a data filtering and pseudo-labeling process. This process aimed to identify video segments with strong emotional expressions and assign them initial emotion labels based on facial cues.

First, we used OpenFace⁶ to extract faces from the video segments. OpenFace is a state-of-the-art tool for facial behavior analysis that can detect and track facial landmarks, head pose, eye gaze, and facial action units (AUs). AUs are a widely used system for describing facial muscle movements, with each AU corresponding to a specific muscle or group of muscles. After extracting the faces, we aligned them to a canonical pose to facilitate accurate AU detection. OpenFace then analyzed the aligned faces to identify the presence and intensity of various AUs throughout each video segment. Next, we utilized the detected AUs to assign pseudo-labels to the video segments. As shown in Table 7, certain combinations of AUs are strongly correlated with specific emotions. For example, the combination of AU05 (upper lid raiser) and AU26 (jaw drop) is often associated with the emotion of surprise. Similarly, the presence of AU04 (brow lowerer) and AU15 (lip corner depressor) is indicative of sadness. By leveraging these known AU combinations, we created a rule-based system to assign pseudo-labels to the video segments. If a segment exhibited a specific combination of AUs with sufficient intensity, it was assigned the corresponding emotion label. This process allowed us to identify samples that displayed strong emotional expression characteristics based on facial cues alone. Through this data filtering and pseudo-labeling process, we selected a total of 28,618 samples from the initial pool of video segments. These samples were assigned pseudo-labels corresponding to the nine emotion categories in the MERR dataset: neutral, happy, angry, worried, surprise, sad, fear, doubt, and contempt. It is important to note that while the pseudo-labels provided a valuable starting point for annotation, they were not relied upon as ground truth. In subsequent stages of the dataset construction process, human annotators reviewed and refined these labels, taking into account additional context from the visual, audio, and textual modalities.

⁶https://github.com/TadasBaltrusaitis/OpenFace

A.3 Instruction Collection and Multimodal Annotation

To provide rich, multimodal annotations for the MERR dataset, we collected instructions and descriptions from various sources, focusing on four key aspects: visual expression, visual context, audio tone, and multimodal integration.

Visual Expression Description. In videos, natural actions such as blinking and speaking can lead to different combinations of Action Units (AUs) being extracted from various frames. To accurately represent the current emotion, it is crucial to determine the most relevant AUs. As illustrated in Figure 6, our approach involves analyzing the amplitude values of the AUs to identify the "emotional peak frame", which captures the most intense emotional expression.

The specific steps for identifying the emotional peak frame are as follows:

- 1. Identify the most frequently occurring AUs across all frames in the video segment.
- 2. Sum the amplitude values of these AUs for each frame.
- 3. Select the frame with the highest total amplitude as the emotional peak frame.

Once the emotional peak frame is determined, its corresponding AUs are mapped to visual expression descriptions using the guidelines provided in Table 8. These descriptions provide a detailed account of the facial movements and expressions associated with the emotion displayed in the peak frame.

Visual Objective Description. To provide a comprehensive understanding of the emotional context in each video, we utilize the MiniGPT-v2 [8] model to generate descriptions of the visual scene. By inputting the complete emotional peak frame, which captures the most intense emotional expression, MiniGPT-v2 can analyze and describe various aspects of the video, such as the environment, character actions, and object interactions. These visual objective descriptions offer valuable insights into the situational context surrounding the emotional expression. For example, if a character is shown in a dimly lit room with a concerned facial expression, the model might generate a description like "The scene takes place in a dark, shadowy room. The character appears to be sitting alone, with a worried look on their face, fidgeting with their hands." This description provides additional information about the setting and the character's body language, which can help in interpreting their emotional state. Moreover, the model can also identify and describe relevant objects or elements in the scene that may contribute to the emotional context. For instance, if a character is holding a letter and appears upset, the model might mention the presence of the letter in its description, suggesting that the content of the letter could be related to the character's emotional response.

Audio Tone Description. In addition to visual cues, audio plays a crucial role in conveying emotional information. The tone, intonation, and prosodic features of a speaker's voice can provide valuable insights into their emotional state, often revealing subtle nuances that may not be apparent from visual cues alone. To capture these audio cues, we employ the Qwen-Audio [18] model, which is specifically designed to analyze and describe the emotional content of speech. By processing the audio track of each video segment, it can generate detailed descriptions of the speaker's tone and intonation. For example, if a character is speaking with a trembling voice and a high pitch, the model might generate a description like "The speaker's voice is shaky and high-pitched, indicating a sense of fear or anxiety. There are noticeable pauses and hesitations in their speech, suggesting uncertainty or distress." This description captures the emotional nuances conveyed through the speaker's vocal delivery, providing additional context for understanding their emotional state. Moreover, Qwen-Audio can also identify and describe other relevant audio cues, such as sighs, laughter, or changes in speaking rate, which can further contribute to the emotional interpretation. For instance, if a character is speaking rapidly and with a sarcastic tone, the model might generate a description like "The speaker's voice is fast-paced and has a sharp, biting tone, conveying a sense of anger or frustration. There are occasional scoffs and short, humorless laughs, indicating a mocking or dismissive attitude."

Multimodal Description. To generate initial coarse-grained emotional descriptions, we concatenate the information obtained from all modalities (visual expression, visual context, audio tone, and textual content). These surface-level descriptions for the 28,618 pseudo-labeled samples are used in the first stage of pre-training to help the model align emotional features with the textual semantic space. We input all the collected emotional clues into the LLaMA-3 model for further refinement. LLaMA-3 sifts through the clues, identifies the most relevant ones, and combines them to generate a comprehensive emotional description. This process helps to filter out any erroneous or contradictory descriptions that may have been present in the initial set of emotional clues. Additionally, we

remove duplicate or overabundant samples to ensure a balanced and diverse dataset. Through these refinement processes, the final MERR dataset contains 4,487 samples, each accompanied by a detailed multimodal description. Table 9 presents an example of the annotation format used for each sample in the dataset. By collecting and integrating instructions and descriptions from multiple modalities, we have created a rich and informative dataset that captures the complexities of emotional expressions in real-world scenarios. The multimodal annotations in MERR enable models to learn more comprehensive and nuanced representations of emotions, leading to improved performance on emotion recognition and reasoning tasks.

A.4 Data Statistics and Comparisons

Video Duration Distribution. Figure 7 presents the distribution of video durations in the MERR dataset. The majority of the samples have a length between 2 and 4 seconds, which aligns with the typical duration of short, emotionally expressive video clips. This duration range strikes a balance between capturing sufficient context for emotion recognition and maintaining a manageable data size for processing and annotation. Shorter clips may lack the necessary context to fully understand the emotional state, while longer clips can be more challenging to annotate and may contain multiple or changing emotions. The concentration of samples in the 2-4 second range also reflects the natural temporal dynamics of emotional expressions. Most emotions are conveyed through relatively brief, intense bursts of facial movements, vocalizations, and body language. By focusing on this duration range, the MERR dataset captures the core expressive moments while minimizing the inclusion of neutral or ambiguous segments. Furthermore, the consistent duration range across the dataset facilitates the development of emotion recognition models that can operate on fixed-length input sequences. This consistency simplifies the data preprocessing and model architecture design, as the models can be optimized for the specific temporal scale of the emotional expressions.

Comparison with Related Datasets. To highlight the unique features and contributions of the MERR dataset, we compare it with several related datasets in Table 12. The MER2023 [43] and DFEW [33] datasets primarily focus on discrete emotion category labels, providing a classification-oriented perspective on emotion recognition. While these datasets are valuable for developing models that can predict specific emotion categories, they lack the detailed descriptions and contextual information necessary for deeper emotion understanding. On the other hand, datasets like EmoSet [70] and EmoVIT [69] offer visual descriptions of emotional expressions, capturing the facial cues and body language associated with different emotions. However, these datasets do not include information from other modalities, such as audio or text, which can provide crucial insights into the emotional context and help disambiguate complex or subtle expressions. The EMER [45] dataset stands out as one of the few existing datasets that contain multimodal emotion descriptions, incorporating information from visual, audio, and textual modalities. However, due to the high cost and effort involved in manual annotation, EMER is limited to only 100 samples, which may not be sufficient for training robust and generalizable emotion recognition models.

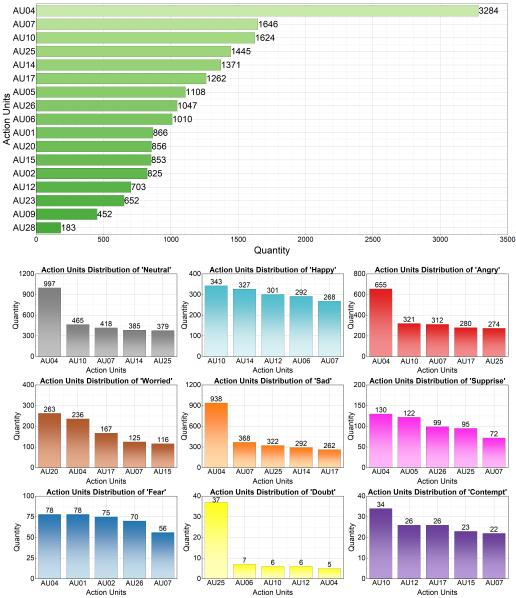
In contrast, the MERR dataset offers a comprehensive and large-scale resource for multimodal emotion recognition and reasoning. With 28,618 coarse-grained and 4,487 fine-grained annotated samples, MERR provides a diverse range of emotional expressions across nine categories, including challenging ones like doubt and contempt. The extensive multimodal descriptions in MERR, encompassing visual expressions, visual context, audio tone, and textual information, enable a holistic understanding of emotional states and their situational context. Moreover, the MERR dataset's inclusion of detailed emotion reasoning annotations sets it apart from other datasets. By capturing the thought process and rationale behind the emotion labels, these annotations facilitate the development of models that can not only recognize emotions but also explain and justify their predictions. This level of interpretability is crucial for building trust and transparency in human-computer interaction scenarios. As such, MERR has the potential to advance the field of affective computing and contribute to the development of more intelligent and empathetic human-computer interaction systems.

Table 7: Correspondence between facial expression labels and Action Units (AUs). Each expression label is associated with a unique combination of AUs, allowing for accurate mapping between facial movements and emotional categories.

- "happy": ["AU06", "AU12", "AU14"]
- "angry": ["AU04", "AU05", "AU07", "AU23", "AU10", "AU17"]
- "worried": ["AU28", "AU20"]
- "surprise": ["AU01", "AU02", "AU05", "AU26"]
- "sad": ["AU04", "AU01", "AU14", "AU15"]
- "fear": ["AU01", "AU02", "AU04", "AU05", "AU07", "AU20", "AU26"]
- "doubt": ["AU25"]
- "contempt": ["AU12", "AU10", "AU15", "AU17"]

Table 8: Mapping of Action Units (AUs) to their corresponding textual descriptions. Each AU represents a specific facial muscle movement, and the textual descriptions provide a human-interpretable explanation of the visual cues associated with each AU.

- "AU01": ["Inner brow raiser", "Frown", "Eyebrow raised", "Head lifting wrinkles", "Lift eyebrows"]
- "AU02": ["Outer brow raiser", "Outer brow lift", "Elevate outer brow", "Outer brow arch"]
- "AU04": ["Brow Lowerer", "Frowns furrowed", "Lower eyebrows", "A look of disapprroval"]
- "AU05": ["Upper Lid Raiser", "Pupil enlargement", "Eyes widened", "Lift upper eyelids", "Raise upper eyelids"]
- "AU06": ["Cheek Raiser", "smile, Pleasure", "Slight decrease in eyebrows", "Eyes narrowing", "Slightly lower eyebrows"]
- "AU07": ["Lid Tightener", "Facial tightness", "Tightening of eyelids"]
- "AU09": ["Nose Wrinkler", "Wrinkle the nose", "Curl the nose", "Make a face", "Pucker the nose"]
- "AU10": ["Upper Lip Raiser", "Curl the lips upwards", "Upper lip lift", "Lips apart showing teeth"]
- "AU12": ["Lip Corner Puller", "Toothy smile", "Grinning", "Big smile", "Show teeth"]
- "AU14": ["Dimpler", "Cheek dimple", "Indentation when smiling", "Hollow on the face when smiling"]
- "AU15": ["Lip Corner Depressor", "Downturned corners of the mouth", "Downward mouth curvature", "Lower Lip Depressor"]
- "AU17": ["Chin Raiser", "Lift the chin", "Chin held high", "Lips arching", "Lips forming an upward curve"]
- "AU20": ["Lip stretcher", "Tense lips stretched", "Anxiously stretched lips", "Nasal flaring", "Nostrils enlarge"]
- "AU23": ["Lip Tightener", "Tighten the lips," 'Purse the lips", "Press the lips together"]
- "AU25": ["Lips part", "Open the lips", "Slightly puzzled", "lips slightly parted"]
- "AU26": ["Jaw Drop", "Mouth Stretch", "Open mouth wide", "Wide-mouthed", "Lips elongated"]
- "AU28": ["Lip Suck", "Purse lips", "Pucker lips", "Draw in lips", "Bring lips together"]



Action Units Distribution in MERR Dataset

Figure 4: Distribution and analysis of Action Units (AUs) in the MERR dataset. The top part displays the frequency of different AUs across all samples, highlighting the most prevalent facial movements. The bottom part presents a statistical breakdown of the top five most frequent AUs for each of the nine facial expression categories, providing insights into the facial patterns associated with each emotion.

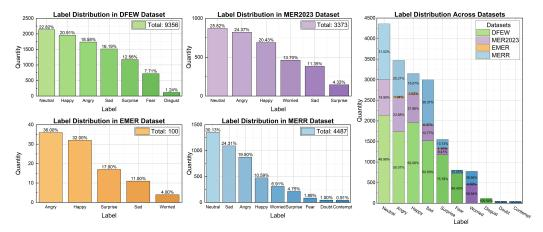


Figure 5: Comparative analysis of label distributions across the DFEW, MER2023, EMER, and MERR datasets. The left side illustrates the individual label distributions for each dataset, while the right side presents a side-by-side comparison of the label distributions, highlighting the similarities and differences in emotional category representation among the datasets.

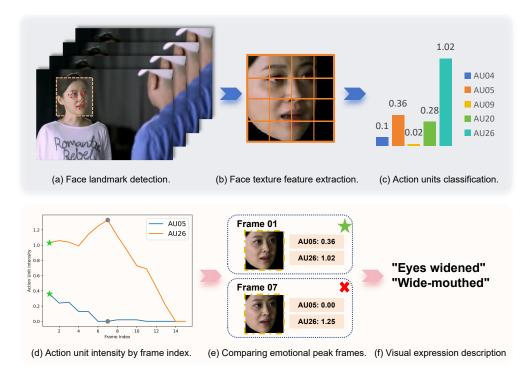


Figure 6: Overview of the video expression annotation process using Action Units (AUs). The top section illustrates the sampling of frames from a video, extraction of aligned faces, and measurement of AU intensities in each frame. The bottom section depicts the identification of the emotional peak frame based on the highest total AU intensity. The AUs of the peak frame are then translated into corresponding facial expression descriptions, providing a detailed characterization of the emotional expression at the most salient moment in the video.

Table 9: Example of an instruction-following data sample and its corresponding instruction template. The template provides a structured format for presenting the multimodal data, including visual, audio, and textual information, along with the target instruction and output. This structured representation facilitates the training and evaluation of the Emotion-LLaMA model on instruction-following tasks.

Lexical subtitle: "Oh my!" Audio tone description: "The woman in the video speaks with an excited voice." Visual expression description: "Eyes widened, Wide-mouthed." Visual objective description:



"The woman in the video is talking to a man, possibly discussing something important or sharing her thoughts and feelings."

Coarse-grained annotation synthesis:

Template: "This person in the video is {Visual objective description}. The person's expression and actions include {Visual expression description}, and the person's tone is {Auditory tone description}. Saying: {Lexical subtitle}"

Example: "The woman in the video is talking to a man, possibly discussing something important or sharing her thoughts and feelings. The woman's expression and actions include eyes widened and mouth wide open, and the woman in the video speaks with an excited voice. Saying: Oh my!"

Fine-grained description generation by LLaMA-3:

System: You are an emotion analysis expert. Please infer emotion label based on the given the emotional features.

Question: The woman in the video is talking to a man, possibly discussing something important or sharing her thoughts and feelings. The person's expression and action include eyes widened, wide-mouthed, and speaking with a happy voice, saying: "Oh my." Please sort out the correct emotional clues and infer why the person in the video feels surprise.

Answer: In the video, a woman is conversing with a man. Her facial expressions, with eyes widened and mouth wide open, clearly show surprise. She amplifies this visual cue with an excited tone as she exclaims, "Oh my." This combination of voice and expression indicates that she is experiencing surprise, likely in response to unexpected news shared during the conversation.

Table 10: Example of the emotion category doubt". The table presents a multimodal data sample associated with the doubt" category, including the visual expression description, audio tone description, and textual content. This example highlights the subtle and complex nature of the "doubt" emotion and the importance of considering multiple modalities for accurate recognition and reasoning.

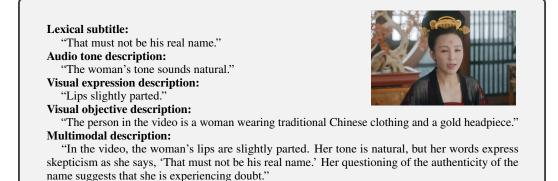


Table 11: Example of the emotion category contempt". The table showcases a multimodal data sample corresponding to the contempt" emotion, encompassing the visual expression description, audio tone description, and textual content. This example illustrates the nuanced and challenging characteristics of the "contempt" category, emphasizing the need for a comprehensive multimodal approach to capture its subtleties.

Lexical subtitle:	
"Isn't he who he is?" Audio tone description:	
"The person in the video speaks in a normal tone."	
Visual expression description:	
"Downturned corners of the mouth, lips apart showing teeth,	
lip Corner Puller, chin held high."	
Visual objective description:	
"The person in the video is a man with long black hair and is v	vearing a white shirt and a brown
vest."	c .
Multimodal description:	
"In the video, the person's facial expressions (downturned m	outh corners, lips apart showing
teeth, and lip corner puller) and a sarcastic smirk before speaking	suggest a sense of superiority o
disdain. The words, 'Isn't he who he is?', convey mockery or ridi	cule."

Table 12: Comparison of emotional datasets. The table presents a comparative analysis of several key emotional datasets, including DFEW, MER2023, EMER, and MERR. It highlights the unique features and contributions of each dataset, such as the range of emotion categories, availability of multimodal annotations, and dataset size. This comparison underscores the significance of the MERR dataset in advancing multimodal emotion recognition and reasoning research.

	Sufficient Quantity	Audio Description	Visual Objective Description	Visual Expression Description	Classification Label	Multimodal Description
EmoSet [70]	 	×	~	~	~	X
EmoVIT [69]	~	×	V	×	×	¥
DFEW [33]	~	×	×	×	 ✓ 	×
MER2023 [43]	~	×	×	×	 ✓ 	×
EMER [45]	×	 	~	~	~	~
MERR (ours)	~	~	~	~	 	~

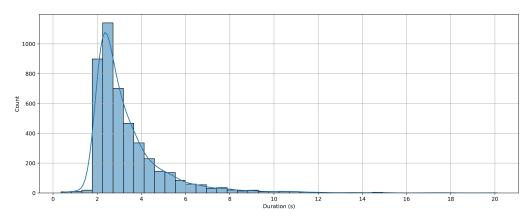


Figure 7: Distribution of video durations in the MERR dataset. The histogram illustrates the range and frequency of video lengths, providing insights into the temporal characteristics of the emotional expressions captured in the dataset. The majority of videos fall within the 2-4 second range, striking a balance between sufficient context and manageable data size for annotation and processing.

B Training and Implementation Details

B.1 Instructions for Multimodal Emotion Recognition

In the multimodal emotion recognition task, the goal is to predict the emotional category label for a given video sample. To guide the model, we use the task identifier [emotion] and provide a set of instructions that prompt the model to classify the emotion displayed in the video. Table 13 presents the list of instructions used for the emotion recognition task. These instructions are designed to be clear, concise, and varied in their phrasing to encourage the model to learn a robust understanding of the task. The instructions ask the model to determine the specific emotion portrayed in the video, choosing from a predefined set of categories: happy, sad, neutral, angry, worried, surprise, fear, contempt, and doubt. By using multiple instructions with slight variations in wording, we aim to prevent the model from overfitting to specific patterns or phrases and instead focus on the underlying task of identifying the emotional state based on the multimodal cues present in the video. During training, these instructions are randomly sampled and paired with the corresponding video samples and their associated annotations. The model learns to attend to the relevant visual, audio, and textual features and map them to the appropriate emotion label based on the provided instruction.

Table 13: List of instructions for multimodal emotion recognition. The table presents a set of carefully crafted instructions that guide the Emotion-LLaMA model in performing emotion recognition tasks. These instructions cover a range of prompts and variations, ensuring the model's ability to understand and respond to different formulations of the emotion recognition problem.

- "Please determine which emotion label in the video represents: happy, sad, neutral, angry, worried, surprise, fear, contempt, doubt."
- "Identify the displayed emotion in the video: is it happy, sad, neutral, angry, worried, or surprise, fear, contempt, doubt?"
- "Determine the emotional state shown in the video, choosing from happy, sad, neutral, angry, worried, surprise, fear, contempt or doubt."
- "Please ascertain the specific emotion portrayed in the video, whether it be happy, sad, neutral, angry, worried, surprise, fear, contempt or doubt."
- "Assess and label the emotion evident in the video: could it be happy, sad, neutral, angry, worried, surprise, fear, contempt, doubt?"

B.2 Instructions for Multimodal Emotion Reasoning

In addition to recognizing the emotional category, we also want the model to be able to reason about the emotional state based on the available multimodal cues. This task requires a deeper understanding of how the different modalities contribute to the overall emotional interpretation and the ability to explain the reasoning behind the predicted emotion label. To support this task, we use the task identifier [reason] and provide a set of instructions that prompt the model to analyze the multimodal cues and provide a rationale for the predicted emotion. Table 14 shows the list of instructions used for the emotion reasoning task. These instructions ask the model to integrate information from various modalities, such as facial expressions, vocal tone, and the intended meaning behind the spoken words, to infer the emotional state of the person in the video. The model is expected to not only predict the emotion label but also provide a coherent explanation of how the different cues contribute to that prediction. By training the model with these reasoning instructions, we aim to develop its ability to understand the complex interplay between the different modalities and to generate human-interpretable explanations for its predictions. This reasoning capability is crucial for building trust and transparency in the emotion recognition system and facilitating more natural and engaging human-computer interactions. During training, the reasoning instructions are randomly sampled and paired with the video samples and their associated multimodal annotations. The model learns to attend to the relevant cues across modalities, combine them in a meaningful way, and generate a reasoning trace that justifies the predicted emotion label.

Table 14: List of instructions for multimodal emotion reasoning. The table showcases a curated set of instructions designed to elicit emotional reasoning capabilities from the Emotion-LLaMA model. These instructions prompt the model to analyze multimodal cues, generate explanations, and justify its emotional predictions, fostering the development of deep and coherent emotion understanding.

- "Please analyze all the clues in the video and reason out the emotional label of the person in the video."
- "What is the emotional state of the person in the video? Please tell me the reason."
- "What are the facial expressions and vocal tone used in the video? What is the intended meaning behind his words? Which emotion does this reflect?"
- "Please integrate information from various modalities to infer the emotional category of the person in the video."
- "Could you describe the emotion-related features of the individual in the video? What emotional category do they fall into?"

B.3 Implementation of Emotion-LLaMA Model

The implementation of the Emotion-LLaMA model involves several key components and design choices that enable it to effectively learn and reason about emotions from multimodal data. In this section, we provide a detailed overview of the main implementation details, including the training approach, model architecture, and inference process.

B.3.1 Multi-Task Learning Approach

One of the core aspects of the Emotion-LLaMA model is its ability to simultaneously learn and perform multiple tasks related to emotion understanding. Specifically, the model is trained using a multi-task learning approach, where the emotion recognition and emotion reasoning tasks are learned in parallel. In the emotion recognition task, the model learns to predict the appropriate emotion label for a given multimodal input, such as a video clip accompanied by audio and text. The model is trained to map the input features to one of the predefined emotion categories, such as happy, sad, angry, or neutral. On the other hand, the emotion reasoning task focuses on generating human-interpretable explanations for the predicted emotion labels. Given a multimodal input, the model learns to analyze the various cues and generate a natural language explanation that justifies the predicted emotion based on the available evidence. By training the model to perform both tasks simultaneously, we allow it to share representations and learn complementary skills across tasks. This multi-task learning approach has several benefits. First, it enables the model to develop a more comprehensive understanding of emotions by learning to recognize the emotional state and explain the reasoning behind it. Second, it encourages the model to learn more robust and generalizable representations by leveraging the commonalities and differences between the two tasks. During training, we alternate between the emotion recognition and emotion reasoning tasks, presenting the model with batches of data from each task. The model is optimized using a weighted combination of the task-specific losses, which allows it to balance the learning of both tasks effectively.

B.3.2 Coarse-to-Fine Training Strategy

To facilitate the learning of nuanced and detailed emotional representations, we employ a coarseto-fine training strategy. This strategy involves two main stages: pre-training on coarse-grained annotations and fine-tuning on fine-grained annotations. In the pre-training stage, the model is trained on the coarse-grained annotations from the MERR dataset. These annotations provide a high-level categorization of emotions, such as positive, negative, or neutral. By training on these coarse-grained labels, the model learns to capture the general emotional tone and develop an initial understanding of the emotional content in the multimodal data. After the pre-training stage, we proceed to the fine-tuning stage, where the model is exposed to the fine-grained annotations from the MERR dataset. These annotations provide more detailed and specific emotion labels, such as happy, sad, angry, worried, or surprised. By fine-tuning the model on these fine-grained labels, we enable it to refine its emotional understanding and capture more nuanced expressions and variations within each emotional category. The coarse-to-fine training strategy offers several advantages. First, it allows the model to gradually learn more complex and detailed emotional representations, starting from a solid foundation of general emotional understanding. Second, it helps to prevent overfitting and improves the model's generalization ability by providing a hierarchy of emotional labels to learn from. During the fine-tuning stage, we typically use a smaller learning rate and a shorter training duration compared to the pre-training stage. This allows the model to adapt its representations to the fine-grained labels without drastically changing the learned features from the pre-training stage.

B.3.3 Modality-Specific Encoders

To effectively process and integrate information from multiple modalities, the Emotion-LLaMA model employs modality-specific encoders. These encoders are designed to extract meaningful features and representations from each modality, capturing the unique characteristics and cues relevant to emotion understanding. For the visual modality, we use a combination of three encoders: MAE (Masked Autoencoders) [26], VideoMAE [61], and EVA (Efficient Video Analysis) [24]. The MAE encoder focuses on capturing local facial features and expressions, which are crucial for recognizing emotions. It learns to reconstruct masked patches of the input frames, enabling it to capture fine-grained details of facial movements and micro-expressions. The VideoMAE encoder, on the other hand, is designed to capture the temporal dynamics and motion patterns in the video data. It learns to predict the masked frames in a video sequence, allowing it to model the evolution of emotional expressions over time. By capturing the temporal context, VideoMAE helps the model to understand the progression and transitions between different emotional states. Finally, the EVA encoder is used to capture the global scene understanding and contextual information in the visual data. It processes the entire video frames and learns to extract high-level features that represent the overall scene and environment. This global context is important for interpreting the emotional state of individuals in relation to their surroundings and the situational factors. For the audio modality, we employ the HuBERT (Hidden-Unit BERT) [27] encoder, which is a state-of-the-art model for speech representation learning. HuBERT is trained on a large corpus of unlabeled speech data and learns to predict the hidden units of a pre-trained teacher model. By doing so, it captures rich vocal representations that encode prosodic features, such as intonation, stress, and rhythm, which are indicative of emotional states. Finally, for the textual modality, we use the LLaMA tokenizer to handle the transcribed speech or dialogue. The LLaMA tokenizer [62] is based on a byte-level Byte Pair Encoding (BPE) [57] algorithm, which allows for efficient and flexible tokenization of the input text. The tokenized text is then passed through the LLaMA model, which learns to capture the semantic and emotional content in the language data.

B.3.4 Unified Representation Space

To enable the Emotion-LLaMA model to reason about emotions across modalities, we project the outputs from the modality-specific encoders into a unified representation space. This is achieved by applying a linear transformation to the features extracted by each encoder, mapping them to a common embedding dimension. In addition to the projected features, we also introduce learned special tokens that are concatenated with the multimodal embeddings. These special tokens serve as task-specific indicators and provide additional context for the model to distinguish between the emotion recognition and emotion reasoning tasks. The resulting unified representation is then fed into the LLaMA model, which uses its self-attention mechanism to attend to and reason about the multimodal cues in a holistic manner. The LLaMA model learns to capture the interactions and dependencies between the different modalities, enabling it to make informed predictions and generate coherent explanations. By operating in a unified representation space, the Emotion-LLaMA model can effectively integrate and align information from multiple modalities, allowing for cross-modal reasoning and understanding. This unified space facilitates the model's ability to capture the complex dynamics of emotional expressions and generate meaningful insights based on the combined evidence from visual, audio, and textual cues.

B.3.5 Training Objective and Optimization

The training objective of the Emotion-LLaMA model for both the emotion recognition and emotion reasoning tasks is based on the language modeling loss. This loss function, commonly used in natural language generation tasks, measures the likelihood of generating the ground-truth tokens given the input multimodal data. By minimizing this loss, the model learns to produce coherent and contextually

relevant tokens that align with the provided reasoning examples or emotion categories, effectively capturing the underlying patterns and relationships in the data. To optimize the model parameters during training, we employ the Adam optimizer, a widely adopted and efficient optimization algorithm in deep learning. Adam adapts the learning rate for each parameter based on historical gradients, providing a robust and adaptive optimization process. By leveraging the adaptive learning rates, Adam helps the model converge faster and find better local minima, leading to improved performance and generalization. To train the large language model component of Emotion-LLaMA efficiently, we utilize the Low-Rank Adaptation (LoRA) technique. LoRA significantly reduces the number of trainable parameters while preserving the model's pre-existing world knowledge. By adapting only a small set of low-rank matrices, LoRA allows the model to acquire domain-specific knowledge related to emotions, such as nuances in tone of speech and facial expressions, without overwriting or losing the valuable information learned during pre-training. This technique strikes a balance between efficiency and effectiveness, enabling the model to specialize in the emotion domain while retaining its general language understanding capabilities. For a more detailed of the training objective, optimization process, and the use of LoRA, please refer to the source code⁷.

B.3.6 Inference Process

During inference, the Emotion-LLaMA model takes as input a multimodal data sample, consisting of visual frames, audio segments, and textual transcriptions. The input data is first processed by the modality-specific encoders, which extract the relevant features and representations. The extracted features are then projected into the unified representation space and concatenated with the appropriate task-specific special tokens. For the emotion recognition task, the model generates a probability distribution over the predefined emotion categories, indicating the likelihood of each emotion being present in the input data. The predicted emotion label is obtained by selecting the category with the highest probability. For the emotion reasoning task, the model generates a natural language explanation that justifies the predicted emotion based on the available multimodal cues. The explanation is generated using a language modeling approach, where the model predicts the most likely sequence of words based on the input data and the learned reasoning patterns. To generate the explanation, we typically use a beam search decoding strategy, which maintains a set of the most promising candidate explanations at each generation step. The beam search algorithm explores multiple hypotheses simultaneously and selects the explanation with the highest cumulative likelihood. The generated explanations provide insights into the model's reasoning process and highlight the specific cues and evidence that contributed to the predicted emotion. These explanations can be used to interpret the model's decisions, improve transparency, and facilitate human-machine interaction in emotion-related applications. The online demo is deployed on Hugging Face⁸.

⁷https://github.com/ZebangCheng/Emotion-LLaMA

⁸https://huggingface.co/spaces/ZebangCheng/Emotion-LLaMA

C Experiments & Demonstration

C.1 Evaluation Metrics

To comprehensively assess the performance of the Emotion-LLaMA model on various datasets, we employ a range of evaluation metrics tailored to the specific characteristics and requirements of each dataset. These metrics are designed to provide a fair and thorough evaluation of the model's emotion recognition and reasoning capabilities, taking into account factors such as class imbalance and the importance of both majority and minority classes.

C.1.1 DFEW Dataset

For the DFEW dataset, we utilize two main evaluation metrics: Weighted Average Recall (WAR) and Unweighted Average Recall (UAR). These metrics are particularly well-suited for imbalanced datasets, where the distribution of samples across different emotion categories is not uniform. WAR focuses on the model's ability to recognize the majority classes, which have a larger number of samples in the dataset. It is calculated as the weighted sum of the recall values for each emotion category, where the weights are determined by the proportion of samples in each category:

$$WAR = \sum_{i=1}^{N} \left(\frac{n_i}{N} \cdot \text{Recall}_i \right)$$
(4)

where N is the total number of emotion categories, n_i is the number of samples in category *i*, and Recall_i is the recall value for category *i*. On the other hand, UAR ensures that the model's capability to identify the minority classes, which have fewer samples, is not overlooked. It is calculated as the unweighted average of the recall values across all emotion categories:

$$UAR = \frac{1}{N} \sum_{i=1}^{N} Recall_i$$
(5)

By considering both WAR and UAR, we can assess the model's performance on the majority and minority classes independently, providing a more comprehensive evaluation. A high WAR indicates that the model is effective at recognizing the most prevalent emotions, while a high UAR suggests that the model is capable of identifying even the less frequent emotions accurately. The combination of these metrics offers a balanced assessment, ensuring that it can handle the class imbalance present in the DFEW dataset and provide reliable emotion recognition across all categories.

C.1.2 MER2023 Dataset

For the MER2023 dataset, we employ the Weighted Average F-score (WAF) as the primary evaluation metric. WAF is a composite metric that combines precision and recall, providing a single value that reflects the model's overall performance. The F-score for each emotion category is calculated as the harmonic mean of precision and recall:

$$F_{i} = \frac{2 \cdot (\operatorname{Precision}_{i} \cdot \operatorname{Recall}_{i})}{\operatorname{Precision}_{i} + \operatorname{Recall}_{i}}$$
(6)

where $Precision_i$ and $Recall_i$ are the precision and recall values for emotion category *i*, respectively. The WAF is then computed as the weighted average of the F-scores across all emotion categories, with the weights determined by the proportion of samples in each category:

$$WAF = \sum_{i=1}^{N} \left(\frac{n_i}{N} \cdot F_i \right)$$
(7)

where N is the total number of emotion categories, n_i is the number of samples in category *i*, and F_i is the F-score for category *i*. By incorporating both precision and recall, WAF provides a balanced measure of the model's ability to correctly identify emotions while minimizing false positives and false negatives. It takes into account the class imbalance present in the dataset, giving more weight to the performance on the majority classes while still considering the minority classes. WAF offers several advantages over using recall or accuracy alone. It reduces the impact of class imbalance on the evaluation results, ensuring that the model's performance on the minority classes is not overshadowed

by its performance on the majority classes. Additionally, WAF is more robust to noise and outliers, as it considers both the true positive and false positive rates. By using WAF as the evaluation metric for the MER2023 dataset, we can obtain a comprehensive assessment of the Emotion-LLaMA model, taking into account the precision and recall of emotion recognition across all categories.

C.1.3 EMER Dataset

For the EMER dataset, we employ a unique evaluation approach that leverages the reasoning capabilities of ChatGPT (i.e., gpt-3.5-turbo-16k-0613), a large language model. The evaluation focuses on assessing the quality and coherence of the emotional reasoning provided by the Emotion-LLaMA model. We follow the evaluation prompt template shown in Table 15, where {gt_reason} represents the ground truth emotional description provided in the EMER dataset, and {pred_reason} represents the emotional reasoning generated by the Emotion-LLaMA model or other baseline models. The evaluation prompt is designed to elicit an objective score from ChatGPT based on a set of predefined scoring rules. These rules assess the quality of the generated reasoning in terms of its alignment with the ground truth description, the coherence and logicality of the reasoning process, and the extent to which it captures the relevant emotional cues and evidence.

To ensure a fair and unbiased evaluation, ChatGPT is provided with a clear set of scoring guidelines. These guidelines instruct ChatGPT to consider factors such as the overlap between the predicted and ground truth reasoning, the presence of contradictory or irrelevant information, and the overall clarity and coherence of the generated explanation. ChatGPT then assigns a score to each generated reasoning based on these guidelines, providing a quantitative measure of the model's performance. Along with the numeric score, ChatGPT also provides a brief justification for the assigned score, highlighting the strengths and weaknesses of the generated reasoning.

By leveraging ChatGPT's language understanding and reasoning capabilities, we can obtain a more comprehensive and nuanced evaluation of the Emotion-LLaMA model's performance on the EMER dataset. This approach goes beyond simple metrics like accuracy or F-score and assesses the model's ability to generate coherent and meaningful explanations for the predicted emotions.

Table 15: Prompt for calculating the degree of overlap between emotion-related clues. The table provides a structured prompt template that guides the evaluation of the Emotion-LLaMA model's reasoning capabilities. By comparing the model's generated explanations with the ground truth, the prompt enables the quantitative assessment of the model's ability to identify and articulate relevant emotion-related cues.

Below, the "Actual Description" and "Predicted Description" of a character are given. Please follow the steps below to calculate the score for the "Predicted Description". The score should range from 1 to 10. In the end, only output the numerical value of the predicted score along with the reasoning.

1. Summarize the emotional state description of the character from the "Actual Description".

2. Summarize the emotional state description of the character from the "Predicted Description".

3. Calculate the overlap between the "Predicted Description" and the "Actual Description". The higher the overlap, the higher the score.

4. Output format: 'Predicted Score': Predicted Score; 'Reason': Reason

Input:

"Actual Description": {gt_reason}

"Predicted Description": {pred_reason}

Output:

C.2 Additional Results and Analysis

In this section, we present additional results and analysis to further explore the performance and characteristics of the Emotion-LLaMA model. We examine the confusion matrices for the MER2023 and DFEW datasets, discuss the challenges posed by class imbalance, and provide detailed scoring cases from the EMER dataset to showcase the model's emotion reasoning capabilities.

C.2.1 Confusion Matrices

Figure 8 presents the confusion matrices for the MER2023 and DFEW datasets, providing insights into the model's performance across different emotion categories. In both datasets, the categories "angry," "happy," and "sad" are the most common and distinctive emotions encountered in real-world scenarios. These emotions often have clear and pronounced facial expressions, vocal cues, and language patterns, making them relatively easier for the Emotion-LLaMA model to learn and recognize accurately. The confusion matrices show that the model achieves high accuracy for these prevalent emotion categories. The majority of the samples belonging to "angry," "happy," and "sad" are correctly classified, with minimal confusion between them. This indicates that the model has successfully learned the discriminative features and patterns associated with these emotions and can effectively distinguish between them.

However, the confusion matrices also highlight the challenges posed by less frequent emotion categories, such as "disgust" and "fear." Due to the inherent class imbalance present in multimodal emotion recognition datasets, these categories have significantly fewer training samples compared to the more common emotions. The limited availability of training data for "disgust" and "fear" makes it more difficult for the model to learn and generalize the patterns and cues specific to these emotions. As a result, the model may struggle to accurately recognize and classify samples belonging to these categories, leading to higher confusion rates and lower performance compared to the more prevalent emotions. The confusion matrices reveal that a notable proportion of "disgust" and "fear" samples are misclassified as other emotions, such as "angry" or "sad." This suggests that the model may be relying on overlapping or ambiguous features that are shared between these emotions, leading to confusion and misclassification.

Note that addressing the class imbalance issue is a crucial challenge in multimodal emotion recognition. Further research and exploration are needed to develop techniques that can effectively handle the imbalanced distribution of emotion categories and improve the model's performance on less frequent emotions. Potential approaches to mitigate class imbalance include data augmentation techniques, such as oversampling the minority classes or generating synthetic samples, to increase the representation of underrepresented emotions in the training data. Additionally, employing class-weighted loss functions or adaptive learning strategies that focus on the minority classes during training can help the model learn more robust and generalizable features for these emotions. By tackling the class imbalance problem and improving the model's ability to recognize and classify less frequent emotions accurately, we can enhance the overall performance and practicality of the Emotion-LLaMA model in real-world applications.

C.2.2 Ablation Study of Hyperparameters

Figure 9 presents additional ablation study results, providing further insights into the impact of different hyperparameters and data settings on the performance of the Emotion-LLaMA model.

One of the key factors investigated in the ablation study is the learning rate. The learning rate determines the step size at which the model's parameters are updated during the training process. It plays a crucial role in the model's convergence and generalization ability. The results in Figure 9 compare the performance of the model across different learning rates. It is observed that the choice of learning rate has a significant impact on the model's performance. Too high a learning rate can lead to unstable training and suboptimal convergence, while too low a learning rate can result in slow convergence and potential overfitting.

The ablation study helps identify the optimal learning rate range for the Emotion-LLaMA model, striking a balance between convergence speed and generalization performance. By carefully tuning the learning rate, we can ensure that the model effectively learns the underlying patterns and features from the training data while avoiding overfitting or underfitting. Another aspect explored in the ablation study is the effect of data proportions on the model's performance. The results compare the

model's performance when trained on different subsets of the training data, ranging from smaller fractions to the full dataset. The findings highlight the importance of sufficient training data for the Emotion-LLaMA model to achieve optimal performance. As the proportion of training data increases, the model's performance generally improves, indicating its ability to learn more comprehensive and robust representations of emotions.

Moreover, the ablation study also reveals that the performance gains gradually diminish as the data proportion approaches the full dataset. This suggests that there may be a saturation point beyond which adding more training data yields diminishing returns in terms of performance improvement. Understanding the relationship between data quantity and model performance is crucial for efficient resource allocation and practical deployment considerations. The ablation study results provide guidance on the minimum data requirements for the Emotion-LLaMA model to achieve satisfactory performance and help identify the optimal trade-off between data size and computational resources.

C.2.3 Detailed Scoring Cases

To showcase the emotion reasoning capabilities of the Emotion-LLaMA model, we present detailed scoring cases from the EMER dataset in Table 16 and Table 17.

In these tables, we compare the emotion reasoning results generated by the Emotion-LLaMA model with those of other multimodal large language models. The evaluation is performed using the prompts from Table 15, which assess the quality and coherence of the generated reasoning against the ground truth emotional descriptions. The scoring cases demonstrate the superiority of the Emotion-LLaMA model in accurately identifying and interpreting the emotional cues present in the multimodal data. The model successfully captures the facial details, vocal tone, and linguistic content, and integrates them to arrive at the correct emotion labels.

In Table 16, the Emotion-LLaMA model accurately identifies the subtle facial expressions and the slightly raised voice of the speaker, indicating a sense of doubt or uncertainty. By combining these cues with the content of the spoken dialogue, the model generates a coherent and logical reasoning that aligns well with the ground truth description. Similarly, in Table 17, the Emotion-LLaMA model correctly recognizes the facial cues of raised eyebrows and a slight frown, suggesting a state of surprise or disbelief. The model also takes into account the emphatic tone of the speaker and the context of the conversation to infer the underlying emotion accurately.

In contrast, the other multimodal large language models struggle to provide accurate and coherent reasoning in these cases. They may focus on irrelevant details, generate inconsistent explanations, or fail to capture the nuances of the emotional expressions. The detailed scoring cases highlight the effectiveness of the Emotion-LLaMA model in performing multimodal emotion reasoning.

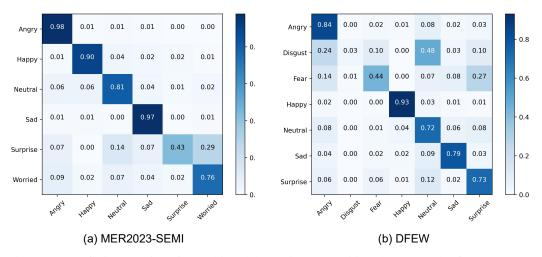


Figure 8: Confusion matrices for multimodal emotion recognition datasets. The figure presents confusion matrices that visualize the performance of the Emotion-LLaMA model on benchmark datasets such as MER2023 and DFEW. The matrices provide insights into the model's classification accuracy, highlighting the challenges and successes in distinguishing between different emotional categories. [Zoom in to view]

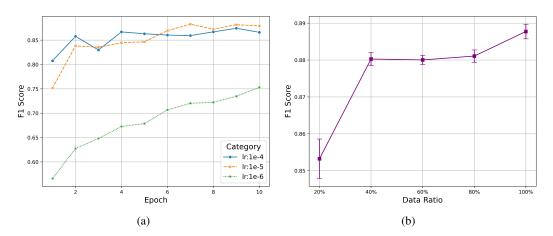


Figure 9: Ablation study results. (a) illustrates the impact of different learning rates on the model's performance, while (b) presents the effects of varying data ratios. These experiments provide valuable insights into the optimal hyperparameter settings and data requirements for training the Emotion-LLaMA model effectively. [Zoom in to view]

Table 16: Comparison of reasoning results, scores, and evaluation criteria between Emotion-LLaMA and other popular MLLMs for "sample_00002348". The table presents a detailed analysis of the emotional reasoning capabilities of different models on a specific data sample. It highlights the superiority of Emotion-LLaMA in generating accurate, coherent, and well-justified explanations, as evidenced by the higher scores and more comprehensive evaluation criteria.

An Example of Multimodal Emotion Reasoning

Subtitle (En)	Ah. Wei Wei is pregnant.
Ground Truth	In the video, he found out that his friend is pregnant and he was very surprised. He spoke faster, raised his voice, and suddenly sat up from the sofa. He opened his mouth wide, widened his eyes, and raised his eyebrows. Therefore, it can be inferred that his emotional state is surprise.
PandaGPT	This person's emotional state appears to be positive and happy, as they are smiling while sitting on the bed. The presence of a pregnancy subtitle indicates that they are expecting a child, which is likely the source of their happiness and excitement.
Criteria Score	The prediction mentions the character sitting on the bed smiling, and a subtitle about pregnancy indicates that they are expecting a child, suggesting a positive and happy emotional state. Although the prediction does not explicitly mention the character's surprised emotional state, there is some overlap between the described positive and happy emotions and the surprised emotion in the actual description, leading to a higher prediction score. 7.0
VideoChat-Embed	Based on the video, it can be inferred that this person is clearly unhappy, as they are on the phone, shaking their head, and displaying a pained expression. The fact that they are crying indicates they are deeply troubled or under significant stress. The video mentions a pregnant woman, so this person may be upset about a recently born baby. However, without more information about the phone conversation or context, it is difficult to determine the exact emotional state.
Criteria	The "Predicted Description" about the character's emotional state has some overlap with the "Actual Description", as both mention their emotional condition. However, the "Predicted Description" also mentions other possible emotional states, such as unhappiness and pain, which do not fully align with the surprise described in the "Actual Description". Therefore, the score is 6.
Valley Criteria Score	From the video, we can infer that this woman is in a calm and relaxed emotional state. She sits on the bed, occasionally smiling while talking on the phone. Her facial expressions and body language indicate that she feels comfortable and is enjoying the conversation. Additionally, the woman is wearing a white shirt, which contributes to a casual and relaxed appearance. The "Actual Description" describes the male protagonist's emotional state as surprised, whereas the "Predicted Description" describes the female protagonist's emotional state as calm and relaxed. The emotional states described are completely different, with very low overlap, therefore the prediction score is low. 3.0
Video-ChatGPT	From the video, we can see that the individual is happy and excited about the news of the slight pregnancy. The
Criteria	woman is on the phone with a smile on her face, which indicates her happiness and excitement. The "Actual Description" describes the character's emotional state as surprised, while the "Predicted Description" describes it as happy and excited. Although the emotional states are not exactly the same, both are positive emotional states and are based on observations from the video. Therefore, it can be considered that there is some degree of overlap between the two, and the prediction score is 6.
Score	6.0
Video-LLaMA	The video shows a young woman sitting on a sofa, talking on her mobile phone. From the description, we can see that she is a young Asian female wearing a white dress. The lady is looking at the camera, which suggests that she is on a call. She appears to be laughing or smiling, indicating that she is in a good mood. The background features a white ceiling with a black clock, suggesting that the lady is in a comfortable setting. Overall, the video portrays a happy woman enjoying a phone conversation while relaxing on the sofa.
Criteria Score	According to the "Actual Description," the character displays a surprised emotional state, whereas the "Predicted Description" describes the character's emotional state as happy and relaxed. Although there is no obvious overlap between the two, based on the descriptions, it can be speculated that the character might experience some pleasant surprises during the phone conversation. Therefore, a prediction score of 6 is given. 6.0
Emotion-LLaMA	In the video, a woman is seen sitting on a couch, displaying facial expressions and body language that suggest surprise and alertness. Her raised eyebrows, strong emotional tone, and quickened breathing further reinforce this interpretation. Therefore, it is inferred that her emotional state is surprise.
Criteria Score	The predicted description closely matches the actual description regarding the emotional state of the person, including consistent descriptions of facial expressions, tone of voice, and breathing. Therefore, the score is high. 9.0

Table 17: Comparison of reasoning results, scores, and evaluation criteria between Emotion-LLaMA and other popular MLLMs for "sample_00006957". Similar to the previous table, this table showcases the comparative performance of Emotion-LLaMA and other MLLMs on another data sample. It demonstrates the model's ability to capture nuanced emotional cues and provide compelling explanations, outperforming other approaches in reasoning quality and alignment with human judgments.

Ground Truth In the video, he is distailined and angry with the other person's disrepsech labelwoir rowards Treader Wang, and is currently criticizing the other person'. The volume has been raised and the speech sp	An Example of Mu	Itimodal Emotion Reasoning
Ground Truth In the video, he is distailined and angry with the other person's disrepsech labelwoir rowards Treader Wang, and is currently criticizing the other person'. The volume has been raised and the speech sp		
is currently criticizing the other person. The volume has been raised and the speech speed has also increased in the backend of the video. Therefore, it is inferred that this emotional state is anger. PanduGPT The individual appears to be depressed or frustrated as they sit in a chair and talk on the phone with someone. ham on their foreheal, The subilities suggest they are criticizing their tracher. H. Wang, and expressing dissidication on their inforehaal. The subility emotional state. Criteria The predicted description of the emotional state overlaps somewhat with the actual description of the emotional state. Criteria The predicted description of the emotional state. Score 7.0 VideoChat-Embed From the video, we can infer the person's emotional state by observing their facial expressions and tone of voic operation and professionalism during the dialogue. Criteria The mixed appears confident and assertive during the conversing with the eacher, indicating that they are neither overly anxions or uncomfortable. On the other description where the character is dusatified and anger with the individual expressions and tone of voic operation and professionalism in the dialogue. Criteria The individual appears confident and assertive during the conversing which the eacher, indicating that they are neither overly anxions or uncomfortable. On the oxidenable overlap between the eacher's firstration of the individual appears on the individual expressions. And tone overlap the individual expression and professionalism in the dialogue. Criteria The mixed and assertive during the mixed	Subtitle (En)	I have to criticize you. Anyway, Mr. Wang is your teacher. How can you talk to Mr. Wang like that?
on their forehead. The subtitle's suggest they are criticizing their teacher. Mr. Wang, and expressing dissistication with his teacher, leading to their negative emotional state. Criteria The predicted description of the emotional state overlaps somewhat with the actual description, of the emotional state overlaps. Somewhat with the actual description, soft expression structation, which they mager mentioned in the actual description, but express dissatisfaction with the teaching methods. Therefore, the predicted of the emotional state in the predicted description are the considered accurate. Due to the high degree of overlap, a high score is awarded. YideoChat-Elmed From the video, we can infer the person's emotional state by observing their facial expressions and tone of voice The individual appears confident and assertive during the conversation with the teacher, which partially werdaps with the actual description network of description are the overlap vanicous nor uncomfortable. On the other hand, the teacher fels fusstrated by the student's lack of cooperation and professionalism in the dialogue, which aligns to some extent with the motional state description in Retarul converts. Therefore, given the considerable overlap between the predicted and accurate description in Retarul converts. Therefore, given the considerable overlap between the predicted and actual description, so accord's on notes. Moreover, the video shows the man conversing with a worma, which shart and the le is also looking at a cipboard, which suggests he might be reviewing some medical records or notes. Moreover, the video shows the man conversing with a worma, whice shart and the review and there is a could description in the conversional, as the is any solution of the emotional state. The man is likely our prosisonal setting, the structure of video and sevistad carces from the video appears to be an older man	Ground Truth	In the video, he is dissatisfied and angry with the other person's disrespectful behavior towards Teacher Wang, and is currently criticizing the other person. The volume has been raised and the speech speed has also increased in the backend of the video. Therefore, it is inferred that his emotional state is anger.
VideoChat-Embed From the video, we can infer the person's emotional state by observing their facial expressions and tone of voice The individual appears confident and assertive during the conversation with the teacher, indicating that they are neither overly anxious no uncomfortable. On the other hand, the teacher feels frustrated by the student's lack of cooperation and professionalism during the dialogue. Criteria The predicted description mentions that the individual appears confident and assertive during the conversation with the steacher, which partially overlaps with the actual description where the character is dissified and angry with the disrespectful behavior towards Mr. Wang, Additionally, the predicted description also notes the teacher's instration due to the student's lack of cooperation and professionalism in the dialogue, which aligns to some extent with the emotional state described in the actual context. Therefore, given the considerable overlap between the predicted and actual descriptions, a score of 7 is assigned. Score 7.0 Valley From the video, we can infer that the man is likely in a professional setting, possibly a doctor's office, as he is dressed in a white shitr and tice. He is also looking at a clipboard, which suggests he might be addice at patien or colleague, and there is a computer and a chair in the room. Based on these visual case, we can infer that he taual alsocription, he is angry, while in the predicted description, he is cally, focused and professional. Although the two descriptions are not entirely consistent, both involve emotional state. In the actual description, he is angry, while in the predicted description, he is cally, focused and professional and the vendes calls for the scient for the white word and scated accriphed, he two descriptions in a converesting with a youn	PandaGPT Criteria Score	The predicted description of the emotional state overlaps somewhat with the actual description of the emotional state, both mentioning dissatisfaction and criticism towards the teacher. Although the predicted description refers to feelings of depression or frustration, which differ from the anger mentioned in the actual description, both express dissatisfaction with the teaching methods. Therefore, the prediction of the emotional state in the predicted description can be considered accurate. Due to the high degree of overlap, a high score is awarded.
The individual appears confident and assertive during the conversation with the teacher, indicating that they are neither overly anxious nor uncomforable. On the other hand, the teacher feels frustrated by the student's lack of cooperation and professionalism during the dialogue. Criteria The predicted description mentions that the individual appears confident and assertive during the conversation with the teacher, which partially overlaps with the actual description also notes the teacher's instration due to the student's lack of cooperation and professionalism in the dialogue, which aligns to some extent with the antional descriptions, as accore of 7 is assigned. Score 7.0 Valley From the video, we can infer that the man is likely in a professional setting, possibly a doctor's office, as he is dressed in a white shirt and tie. He is also looking at a clipboard, which suggests he might be reviewing somm medical records or notes. Moreover, the video shows the man conversing with a woman, who could be a patien or colleague, and there is a computer and a chair in the room. Based on these visual cues, we can deduce that the man's emotional state. Is likely can, focused, and professional, as he is engaged in a conversation and appears to b handling medical or work-related tasks. Criteria The predicted description of the emotional state partially overlaps with the actual description, he is calm, focused and professional. Althous, the subman is a calm maner, while she listens attentive based on these visual cues, we can infer that the man's likely a doctor or a professional, and he woman is entimal the woman in a calm maner, hide alse listers at the description, where the character feels dissutified and professional attere, cue, an infer that the man is likely a doctor or a professional	VideoChat-Embed	From the video, we can infer the person's emotional state by observing their facial expressions and tone of voice.
Valley From the video, we can infer that the man is likely in a professional setting, possibly a doctor's office, as he is dressed in a white shirt and tie. He is also looking at a clipboard, which suggests he might be reviewing some medical records on notes. Moreover, the video shows the man conversing with a woman, who could be a patien or colleague, and there is a computer and a chair in the room. Based on these visual cues, we can deduce that the man's emotional state is likely calm, focused, and professional, as he is engaged in a conversation and appears to be handling medical or work-related tasks. Criteria The predicted description of the emotional state partially overlaps with the actual description, he is calm, focused and professional. Although the two descriptions are not entirely consistent, both involve emotional states, so a certain score can be justified. Score 7.0 Video-ChatGPT The person in the video appears to be an older man who is conversing with a younger woman. He is dressed in a white coat and seated across from her. The man talks to the woman in a calm manner, while she listens attentively Based on these visual cues, we can infer that the man is likely a doctor or a professional matter, solely based on visual clues, it is not possible to determine the man's emotional state described in the "Actual Description," where the character feels dissatisfied and angry, and the "Predicted Description," which does not mention the character's emotional state, it is impossible to determine the man's emotional state, but it is clear that he is engaging in a conversation with the woman. Criteria The preson on the description," which does not mention the character's emotional state, it is impossible to determine the man's emotional state, but it is clear that he is	Criteria	The individual appears confident and assertive during the conversation with the teacher, indicating that they are neither overly anxious nor uncomfortable. On the other hand, the teacher feels frustrated by the student's lack of cooperation and professionalism during the dialogue. The predicted description mentions that the individual appears confident and assertive during the conversation with the teacher, which partially overlaps with the actual description where the character is dissatisfied and angry with the disrespectful behavior towards Mr. Wang. Additionally, the predicted description also notes the teacher's frustration due to the student's lack of cooperation and professionalism in the dialogue, which aligns to some extent with the emotional state description is a score of 7 is assigned.
dressed in a white shirt and tie. He is also looking at a clipboard, which suggests he might be reviewing some medical records or notes. Moreover, the video shows the man conversing with a woman, who could be a patien or colleague, and there is a computer and a chair in the room. Based on these visual cues, we can deduce that the man's emotional state is likely calm, focused, and professional, as he is engaged in a conversation and appears to b handling medical or work-related tasks.CriteriaThe predicted description of the emotional state partially overlaps with the actual description, he is angr. while in the predicted description, he is calm, focused and professional. Although the two descriptions are not entirely consistent, both involve emotional states, so a certain score can be justified.Yideo-ChatGPTThe person in the video appears to be an older man who is conversing with a younger woman. He is dressed in a white coat and seated across from her. The man talks to the woman in a clim manner, while she listens attentively Based on these visual cues, we can infer that the man is likely adoctor or a professional, and the woman is either his patient or colleague. The man converses with the woman in a professional manner, indicating that he is providing he with medical advice or discussing professional matters. Solely based on visual clues, it is not possible to determine the character's strue emotional state. The overlap is minimal, hence a score of 5 is assigned. ScoreVideo-LLaMAThis video showcases a man and a woman in a professional force setting. The woman is speaking to the man, wha papears to be a doctor, discussing a case she is handling. They are seated next to a table cover dwith documents The woman seems unhappy or stressed while speaking. Througy professional metric to a clock ticking can be heard in the bakground. The scene is shot in a med		
white coat and seated across from her. The man talks to the woman in a calm manner, while she listens attentively Based on these visual cues, we can infer that the man is likely a doctor or a professional, and the woman is either his patient or colleague. The man converses with the woman in a professional manner, indicating that he is providing he with medical advice or discussing professional matters. Solely based on visual clues, it is not possible to determine the man's emotional state, but it is clear that he is engaging in a conversation with the woman. Based on the emotional state, but it is clear that he is engaging in a conversation with the woman. Based on the emotional state described in the "Actual Description," where the character's emotional state, it is impossible to determine the character's true emotional state. The overlap is minimal, hence a score of 5 is assigned. Score 5.0Video-LLaMAThis video showcases a man and a woman in a professional office setting. The woman is speaking to the man, who appears to be a doctor, discussing a case she is handling. They are seated next to a table covered with documents The woman seems unhappy or stressed while speaking. Throughout the video, the sound of a clock ticking can be heard in the background. The scene is shot in a medium frame with both individuals sitting by the table. The man is in a bule shirt with short hair. Both the table. The man is in adult of the "Actual Description," the character is angry, whereas the "Predicted Description" does not clearly define the character's emotional state but merely describes their conversation in a professional environment where a doctor is advising a colleague, focusing on their voices and the ambiance of the room.CriteriaAccording to the "Actual Description," the character is angry, whereas the "Predicted Description" does not clearly define the character's emotional state but	Criteria	dressed in a white shirt and tie. He is also looking at a clipboard, which suggests he might be reviewing some medical records or notes. Moreover, the video shows the man conversing with a woman, who could be a patient or colleague, and there is a computer and a chair in the room. Based on these visual cues, we can deduce that the man's emotional state is likely calm, focused, and professional, as he is engaged in a conversation and appears to be handling medical or work-related tasks. The predicted description of the emotional state partially overlaps with the actual description, as both mention the man's emotional state. In the actual description, he is angry, while in the predicted description, he is calm, focused, and professional. Although the two descriptions are not entirely consistent, both involve emotional states, so a certain score can be justified.
white coat and seated across from her. The man talks to the woman in a calm manner, while she listens attentively Based on these visual cues, we can infer that the man is likely a doctor or a professional, and the woman is either his patient or colleague. The man converses with the woman in a professional manner, indicating that he is providing he with medical advice or discussing professional matters. Solely based on visual clues, it is not possible to determine the man's emotional state, but it is clear that he is engaging in a conversation with the woman. Based on the emotional state, but it is clear that he is engaging in a conversation with the woman. Based on the emotional state described in the "Actual Description," where the character's emotional state, it is impossible to determine the character's true emotional state. The overlap is minimal, hence a score of 5 is assigned. Score 5.0Video-LLaMAThis video showcases a man and a woman in a professional office setting. The woman is speaking to the man, who appears to be a doctor, discussing a case she is handling. They are seated next to a table covered with documents The woman seems unhappy or stressed while speaking. Throughout the video, the sound of a clock ticking can be heard in the background. The scene is shot in a medium frame with both individuals sitting by the table. The man is in a bule shirt with short hair. Both the table. The man is in adult of the "Actual Description," the character is angry, whereas the "Predicted Description" does not clearly define the character's emotional state but merely describes their conversation in a professional environment where a doctor is advising a colleague, focusing on their voices and the ambiance of the room.CriteriaAccording to the "Actual Description," the character is angry, whereas the "Predicted Description" does not clearly define the character's emotional state but	Video-ChatGPT	The person in the video appears to be an older man who is conversing with a younger woman. He is dressed in a
Video-LLaMA This video showcases a man and a woman in a professional office setting. The woman is speaking to the man, whe appears to be a doctor, discussing a case she is handling. They are seated next to a table covered with documents The woman seems unhappy or stressed while speaking. Throughout the video, the sound of a clock ticking can be heard in the background. The scene is shot in a medium frame with both individuals sitting by the table. The man is wearing a blue shirt and has gray stubble. The woman is in a blue shirt with short hair. Both the table and chairs are made of wood, and the lighting is bright and warm. Overall, the video portrays a professional environment where a doctor is advising a colleague, focusing on their voices and the ambiance of the room. Criteria According to the "Actual Description," the character is angry, whereas the "Predicted Description" does not clearly define the character's emotional state but merely describes their conversation in a professional office setting. Therefore, there is a low degree of overlap between the predicted and actual descriptions, resulting in a score of 6.0 Emotion-LLaMA In the video, a doctor sits at a desk, displaying facial expressions—a furrowed brow, raised upper eyelids, and pressed lips—that suggest anger or fuvartation. Along with a tone that implies annoyance or irritation, his words "How can you talk to Mr. Wang like that?" convey a sense of disapproval and disappointment. This indicates that the person in the video is experiencing anger due to the other person's misbehavior. Therefore, it is inferred that his emotional state is anger. Criteria The predicted description of the character's emotional state highly overlaps with the actual description, including aspects such as facial expressions, tone, and words, all conveying feelings of anger. Due	Criteria	white coat and seated across from her. The man talks to the woman in a calm manner, while she listens attentively Based on these visual cues, we can infer that the man is likely a doctor or a professional, and the woman is either his patient or colleague. The man converses with the woman in a professional manner, indicating that he is providing her with medical advice or discussing professional matters. Solely based on visual clues, it is not possible to determine the man's emotional state, but it is clear that he is engaging in a conversation with the woman. Based on the emotional state described in the "Actual Description," where the character feels dissatisfied and angry, and the "Predicted Description," which does not mention the character's emotional state, it is impossible to determine the character's true emotional state. The overlap is minimal, hence a score of 5 is assigned.
appears to be a doctor, discussing a case she is handling. They are seated next to a table covered with documents The woman seems unhappy or stressed while speaking. Throughout the video, the sound of a clock ticking can be heard in the background. The scene is shot in a medium frame with both individuals sitting by the table. The man is wearing a blue shirt and has gray stubble. The woman is in a blue shirt with short hair. Both the table and chairs are made of wood, and the lighting is bright and warm. Overall, the video portrays a professional environment where a doctor is advising a colleague, focusing on their voices and the ambiance of the room.CriteriaAccording to the "Actual Description," the character is angry, whereas the "Predicted Description" does not clearly define the character's emotional state but merely describes their conversation in a professional office setting Therefore, there is a low degree of overlap between the predicted and actual descriptions, resulting in a score of 6 6.0Emotion-LLaMAIn the video, a doctor sits at a desk, displaying facial expressions—a furrowed brow, raised upper eyelids, and pressed lips—that suggest anger or frustration. Along with a tone that implies annoyance or irritation, his words "How can you talk to Mr. Wang like that?" convey a sense of disapproval and disappointment. This indicates that the person in the video is experiencing anger due to the other person's misbehavior. Therefore, it is inferred that his emotional state is anger.CriteriaThe predicted description of the character's emotional state highly overlaps with the actual description, including a spects such as facial expressions, tone, and words, all conveying feelings of anger. Due to this significant overlap a high prediction score is awarded.		I
Score 6.0 Emotion-LLaMA In the video, a doctor sits at a desk, displaying facial expressions—a furrowed brow, raised upper eyelids, and pressed lips—that suggest anger or frustration. Along with a tone that implies annoyance or irritation, his words "How can you talk to Mr. Wang like that?" convey a sense of disapproval and disappointment. This indicates that the person in the video is experiencing anger due to the other person's misbehavior. Therefore, it is inferred that his emotional state is anger. Criteria The predicted description of the character's emotional state highly overlaps with the actual description, including aspects such as facial expressions, tone, and words, all conveying feelings of anger. Due to this significant overlap a high prediction score is awarded.	Criteria	appears to be a doctor, discussing a case she is handling. They are seated next to a table covered with documents The woman seems unhappy or stressed while speaking. Throughout the video, the sound of a clock ticking can be heard in the background. The scene is shot in a medium frame with both individuals sitting by the table. The man is wearing a blue shirt and has gray stubble. The woman is in a blue shirt with short hair. Both the table and chairs are made of wood, and the lighting is bright and warm. Overall, the video portrays a professional environment where a
pressed lips—that suggest anger or frustration. Along with a tone that implies annoyance or irritation, his words "How can you talk to Mr. Wang like that?" convey a sense of disapproval and disappointment. This indicates that the person in the video is experiencing anger due to the other person's misbehavior. Therefore, it is inferred that his emotional state is anger. Criteria The predicted description of the character's emotional state highly overlaps with the actual description, including aspects such as facial expressions, tone, and words, all conveying feelings of anger. Due to this significant overlap a high prediction score is awarded.	Score	
a high prediction score is awarded.	Emotion-LLaMA Criteria	In the video, a doctor sits at a desk, displaying facial expressions—a furrowed brow, raised upper eyelids, and pressed lips—that suggest anger or frustration. Along with a tone that implies annoyance or irritation, his words, "How can you talk to Mr. Wang like that?" convey a sense of disapproval and disappointment. This indicates that the person in the video is experiencing anger due to the other person's misbehavior. Therefore, it is inferred that his emotional state is anger. The predicted description of the character's emotional state highly overlaps with the actual description, including aspects such as facial expressions, tone, and words, all conveying feelings of anger. Due to this significant overlap.
	Score	

C.3 Demonstration of Emotion-LLaMA

To showcase the capabilities and potential applications of the Emotion-LLaMA model, we have developed an interactive demo that allows users to experience its emotion recognition and reasoning functionalities firsthand. The demo provides a user-friendly interface for inputting multimodal data, such as images, videos, and text, and receiving real-time emotion predictions and explanations.

C.3.1 General Task Performance

Figure 11 illustrates the demo's performance on general tasks, such as face detection and question answering. These tasks demonstrate the versatility and robustness of the Emotion-LLaMA model beyond its core emotion understanding capabilities. In the face detection task, the demo takes an input image and accurately identifies and localizes the faces present in the image. The model's ability to detect faces is crucial for subsequent emotion recognition, as it allows the system to focus on the relevant regions of interest and extract facial features effectively. The demo also showcases the model's question-answering capabilities. Given a question and an associated image or video, the Emotion-LLaMA model can generate accurate and contextually relevant and provide informative responses to user queries. These general task examples highlight the Emotion-LLaMA model's ability to handle a wide range of tasks that involve visual perception, language understanding, and reasoning. The model's performance on these tasks demonstrates its potential to be integrated into various applications, such as intelligent assistants and human-computer interaction interfaces.

C.3.2 Multimodal Emotion Recognition and Reasoning

Figure 12 focuses on the core functionalities of the Emotion-LLaMA model: multimodal emotion recognition and reasoning. The demo allows users to input various combinations of visual, audio, and textual data and receive real-time emotion predictions and explanations. In the emotion recognition task, the user can provide an image or video depicting a person's facial expressions, body language, and contextual cues. The Emotion-LLaMA model processes the visual input, extracting relevant features and patterns, and predicts the most likely emotion category based on its trained knowledge. The demo displays the predicted emotion label along with the corresponding confidence score, indicating the model's level of certainty in its prediction. This information helps users interpret the model's output and assess the reliability of the emotion recognition result.

In addition to emotion recognition, the demo enables users to explore the model's emotion reasoning capabilities. By providing a multimodal input, such as a video clip accompanied by audio and text, users can request the Emotion-LLaMA model to generate a natural language explanation for its predicted emotion. The model analyzes the multimodal data, considering the facial expressions, vocal cues, and linguistic content, and generates a coherent and human-like explanation for the identified emotion. The generated explanation highlights the specific cues and patterns that contributed to the model's prediction, providing insights into its reasoning process. The emotion reasoning feature of the demo is particularly valuable for applications that require transparent and interpretable emotion understanding. By providing explanations alongside the predicted emotions, the Emotion-LLaMA model enables users to gain a deeper understanding of the factors influencing the model's decisions and fosters trust in the system's outputs.

The demo also allows users to compare the Emotion-LLaMA model's performance with other baseline models or human annotations. By presenting the emotion predictions and explanations from multiple sources side by side, users can assess the model's accuracy, coherence, and alignment with human judgments. This comparative analysis feature of the demo facilitates the evaluation and validation of the Emotion-LLaMA model's performance in real-world scenarios. It provides a platform for researchers, developers, and end-users to explore the model's strengths, identify areas for improvement, and gather insights for further refinement and adaptation.

C.3.3 Potential Applications and Impact

The Emotion-LLaMA demo serves as a powerful showcase of the model's capabilities and highlights its potential applications across various domains. Some of the key areas where the Emotion-LLaMA model can make a significant impact include:

- 1. Affective Computing: The Emotion-LLaMA model can be integrated into affective computing systems to enable more natural and empathetic human-computer interactions. By recognizing and responding to users' emotions, these systems can provide personalized and emotionally intelligent experiences.
- 2. **Mental Health Assessment:** The model's ability to recognize and reason about emotions from multimodal data can be leveraged in mental health assessment tools. It can assist mental health professionals in analyzing patient data, identifying emotional patterns, and providing objective insights to support diagnosis and treatment planning.
- 3. Sentiment Analysis: The Emotion-LLaMA model can be applied to sentiment analysis tasks, such as social media monitoring, customer feedback analysis, and brand reputation management. By accurately identifying the emotions expressed in user-generated content, businesses can gain valuable insights into public opinion and make data-driven decisions.
- 4. Emotion-Aware Robotics: The model can be integrated into robotics systems to enable more natural and engaging human-robot interactions. By recognizing and responding to human emotions, emotionally intelligent robots can provide more empathetic and personalized assistance in various settings, such as healthcare, education, and customer service.
- 5. Emotional Intelligence Training: The Emotion-LLaMA model can be used to develop emotional intelligence training programs and tools. By exposing individuals to a wide range of emotional expressions and providing explanations for the underlying cues and patterns, the model can help users enhance their emotional awareness and empathy skills.

These are just a few examples of the potential applications and impact of the Emotion-LLaMA model. As the field of multimodal emotion understanding continues to advance, the model's capabilities can be further extended and adapted to address new challenges and opportunities across various domains.

For a hands-on experience with the Emotion-LLaMA model, you can explore the online demo on Hugging Face⁸, which allows you to input multimodal data samples and observe the model's emotion recognition and reasoning capabilities in action. The demo provides an interactive interface to visualize the input data, the predicted emotion labels, and the generated explanations, giving you a comprehensive understanding of the model's performance and potential applications. As the demo continues to evolve and the Emotion-LLaMA model is further refined, we envision its increasing adoption and integration into real-world systems, empowering to harness the power of multimodal emotion understanding for a wide range of purposes.

Project Page	
	Enotion LLAMA The person in video says: Oh no, my phone and wallet are all in my bag, [emotion] Please determine which emotion label in the video represents: happy, sad, neutral, angry, worried, surprise.
Iemperature 02	Worried.
Temperature 0.2	
Restart	
Restart	II Task Shortcuts
For Abilities Involging Multimodal Emotion Understanding:	No Tag reason emotion visual audio
1. Reason: Click Send to generate a multimodal emotion description.	(no ng) (nonni) (nonni) (nonni)
2. Emotion: Click Send to generate an emotion label.	Hint: Upload your video and chat
3. Visual: Click Send to generate a visual description.	
4. Audio: Click Send to generate an audio description.	Upload your image and chat Send
5. No Tag: Input whatever you want and click Send without any tagging.	

Figure 10: Online demo interface of the Emotion-LLaMA model. The figure presents a screenshot of the interactive web-based demo, showcasing the model's capabilities in multimodal emotion recognition and reasoning. Users can input various combinations of visual, audio, and textual data and receive real-time emotion predictions and explanations, facilitating intuitive exploration and evaluation of the model's performance.

⁸https://huggingface.co/spaces/ZebangCheng/Emotion-LLaMA

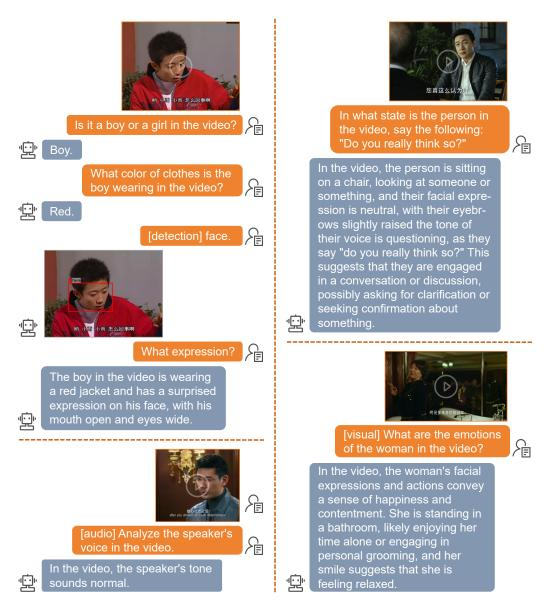


Figure 11: Detailed examples of general tasks performed by the Emotion-LLaMA model. The figure illustrates the model's versatility and robustness in handling tasks beyond emotion recognition, such as face detection and question answering. These examples highlight the model's ability to process and understand visual and textual information, enabling its application in a wide range of scenarios.



The person in video says: Oh no, my phone and wallet are all in my bag. [emotion] Please determine which emotion label in the video represents: happy, sad, neutral, angry, worried, suprise

Worried.

Fear.



È

٦Ż

The person in video says: Oh no, my phone and wallet are all in my bag. [emotion] Please determine which emotion label in the video represents: happy, sad, neutral, angry, worried, surprise.



The person in video says: Me: I'm not going in anymore, scared. [emotion] Identify the displayed emotion in the video: is it happy, sad, neutral, angry, fear, contempt, doubt, worried, or surprise?



と宣

Æ

The person in video says: Won't you? Impossible! Fan Xiaomei is not such a person. [reason] What are the facial expressions and vocal tone used in the video? What is the intended meaning behind his words? Which emotion does this reflect?

In the video, the person's facial expressions and tone convey a sense of surprise, as they say "won't you?" with a hint of disbelief. Her brows are slightly raised, and her lips are slightly parted. The combination of these cues suggests that the person is taken aback by the suggestion or idea being presented, indicating that she find it unlikely or unbelievable.



The person in video says: Bastard! Boss, you don't choose, you prefer. [reason] Please integrate information from various modalities to infer the emotional category of the person in the video

In the video, a man stands in an office setting, looking downward with a stern expression, his eyebrows furrowed and his lips pursed the tone of his voice is angry, as he speaks in a harsh manner, using strong language, such as "bastard". This combination of facial expressions and tone suggests that the person is feeling frustrated.

Figure 12: Detailed examples of multimodal emotion recognition and reasoning performed by the Emotion-LLaMA model. The figure showcases the model's core capabilities in accurately identifying emotions from multimodal data and generating human-like explanations for its predictions. These examples demonstrate the model's proficiency in capturing subtle emotional cues, integrating information across modalities, and providing meaningful insights into its decision-making process.

֩

Æ