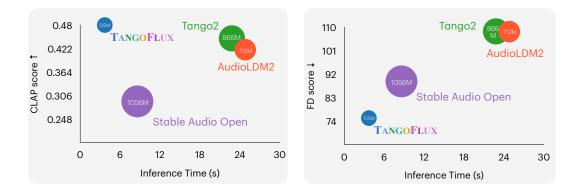
TANGOFLUX: Super Fast and Faithful Text to Audio Generation with Flow Matching and Clap-Ranked Preference Optimization

Chia-Yu Hung¹ Navonil Majumder¹ Zhifeng Kong² Ambuj Mehrish¹ Amir Ali Bagherzadeh³ Chuan Li³ Rafael Valle² Bryan Catanzaro² Soujanya Poria¹

¹Singapore University of Technology and Design (SUTD)
 ²NVIDIA
 ³Lambda Labs

{chiayu_hung, navonil_majumder, ambuj_mehrish, sporia}@sutd.edu.sg
{zkong, rafaelvalle, bcatanzaro}@nvidia.com
{amirali.zadeh, c}@lambdal.com



Comparing our model, TANGOFLUX, with other state-of-the-art text-to-audio generation models: TangoFlux achieves better quality audio (measured by CLAP and FD scores) while being approximately 2x faster b than the next fastest model, all with fewer trainable parameters!

TANGOFLUX Resources

Website → https://tangoflux.github.io Code Repository → https://github.com/declare-lab/TangoFlux Pretrained Model → https://huggingface.co/declare-lab/TangoFlux Dataset Fork → https://huggingface.co/datasets/declare-lab/CRPO Interactive Demo → https://huggingface.co/spaces/declare-lab/TangoFlux

ABSTRACT

We introduce **TANGOFLUX**, an efficient Text-to-Audio (TTA) generative model with 515M parameters, capable of generating up to 30 seconds of 44.1kHz audio in just 3.7 seconds on a A40 GPU. A key challenge in aligning TTA models lies in creating preference pairs, as TTA lacks structured mechanisms like verifiable rewards or gold-standard answers available for Large Language Models (LLMs).

To address this, we propose CLAP-Ranked Preference Optimization (CRPO), a novel framework that iteratively generates and optimizes preference data to enhance TTA alignment. We show that the audio preference dataset generated using CRPO outperforms existing alternatives. With this framework, **TANGOFLUX** achieves state-of-the-art performance across both objective and subjective benchmarks.

1 INTRODUCTION

Audio plays a vital role in daily life and creative industries, from enhancing communication and storytelling to enriching experiences in music, sound effects, and podcasts. However, creating highquality audio, such as foley effects or music compositions, demands significant effort, expertise, and time. Recent advancements in text-to-audio (TTA) generation (Majumder et al., 2024; Ghosal et al., 2023; Liu et al., 2023; 2024b; Xue et al., 2024; Vyas et al., 2023; Huang et al., 2023b;a) offer a transformative approach, enabling the automatic creation of diverse and expressive audio content directly from textual descriptions. This technology holds immense potential to streamline audio production workflows and unlock new possibilities in multimedia content creation. However, many existing models face challenges with controllability, occasionally struggling to fully capture the details in the input prompts, especially when the prompts are complex. This sometimes results in audios that omit certain events or diverges from the user intent. At times, the generated audio may even contain input-adjacent, but unmentioned and unintended, events, that could be characterized as hallucinations.

In contrast, the recent advancements in Large Language Models (LLMs) (Ouyang et al., 2022) have been significantly driven by the alignment stage after pre-training and supervised fine-tuning. Alignment often leverages reinforcement learning from human feedback (RLHF) or other reward-based optimization methods to endow the generated outputs with human preferences, ethical considerations, and task-specific requirements (Ouyang et al., 2022). Until recently (Majumder et al., 2024), alignment, that could mitigate the aforementioned issues with audio outputs, has not been a mainstay in TTA model training.

One critical challenge in implementing alignment for TTA lies in the creation of preference pairs. Unlike LLM alignment, where off-the-shelf reward models (Lambert et al., 2024a;b) and human feedback data or verifiable gold answers are available, TTA domain as yet lacks such tooling. For instance, for LLM safety alignment, tools exist for categorizing specific safety risks (Inan et al., 2023).

While audio language models (Chu et al., 2024; 2023; Tang et al., 2024) can take audio inputs and generate textual outputs, they usually produce noisy feedback, unfit for preference pair creation for audio. BATON (Liao et al., 2024) employs human annotators to assign a binary label 0/1 to each audio sample based on its alignment with a given prompt. However, such labor-intensive manual approach is often impractical at a large scale.

To address these issues, we propose CLAP-Ranked Preference Optimization (CRPO), a simple yet effective approach to generate audio preference data and perform preference optimization on rectified flows. As shown in Fig. 1, CRPO consists of iterative cycles of data sampling, generating preference pairs, and performing preference optimization, resembling a self-improvement algorithm. A key aspect of our approach is its ability to evolve by generating its own training dataset, dynamically aligning itself over multiple iterations. We first demonstrate that the CLAP model (Wu* et al., 2023) can serve as a proxy reward model for ranking generated audios by alignment with the text description. Using this ranking, we construct an audio preference dataset that post alignment yields superior performance to other static audio preference datasets, such as, BATON and Audio-Alpaca (Majumder et al., 2024).

Many TTA models are trained on proprietary data (Evans et al., 2024b;a; Copet et al., 2024), with closed weights and accessible only via private APIs, hindering public use and foundational research. Moreover, the diffusion-based TTA models (Ghosal et al., 2023; Majumder et al., 2024; Liu et al., 2024b) are known to require too many denoising steps for a decent output, consuming much compute and time.

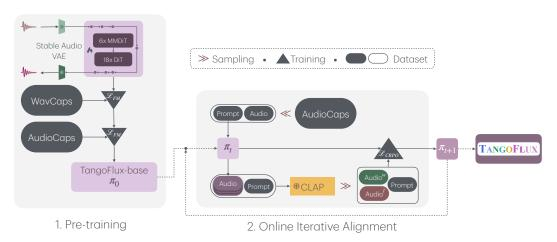


Figure 1: A depiction of the overall training pipeline of TANGOFLUX.

To address this, we introduce **TANGOFLUX**, trained on completely non-proprietary data, achieving *state-of-the-art* performance on benchmarks and out-of-distribution human evaluation, despite its smaller size. **TANGOFLUX** also supports variable-duration audio generation up to 30 seconds with an inference time of 3.7 seconds on an A40 GPU. This is achieved using a transformer (Vaswani et al., 2023) backbone that undergoes pretraining, fine-tuning, and preference optimization with rectified flow matching training objective—yielding quality audio from much fewer sampling steps.

Our contributions:

- (i) We introduce TANGOFLUX, a small and fast TTA model based on rectified flow with *state-of-the-art* performance for fully non-proprietary training data.
- (ii) We propose CRPO, a simple yet effective strategy for dynamically generating audio preference data and aligning rectified flows. By iteratively refining the preference data, CRPO continuously improves itself, outperforming static audio preference datasets.
- (iii) We conduct extensive experiments and highlight the importance of each component of CRPO in aligning rectified flows for improving scores on benchmarks.
- (iv) We plan to release the code and model weights.

2 Method

TANGOFLUX consists of FluxTransformer blocks which are Diffusion Transformer (DiT) (Peebles & Xie, 2023) and Multimodal Diffusion Transformer (MMDiT) (Esser et al., 2024), conditioned on textual prompt and duration embedding to generate audio at 44.1kHz up to 30 seconds. **TANGOFLUX** learns a rectified flow trajectory to audio latent representation encoded by a variational autoencoder (VAE) (Kingma & Welling, 2022). As shown in Fig. 1, the training pipeline consists of two stages: pre-training and fine-tuning with alignment. **TANGOFLUX** is aligned via CRPO which iteratively generates new synthetic data and constructs preference pairs for preference optimization.

2.1 AUDIO ENCODING

We use the VAE from Stable Audio Open (Evans et al., 2024c), which is capable of encoding 44.1kHz stereo audio waveforms into latent representations. Given a stereo audio $X \in \mathbb{R}^{2 \times d \times sr}$ with d as the duration and sr as the sampling rate, the VAE encodes X into a latent representation $Z \in \mathbb{R}^{L \times C}$, with L, C being the latent sequence length and channel size, respectively. The VAE decodes the latent representation Z into the original stereo audio X. The entire VAE is kept frozen during TANGOFLUX training.

2.2 MODEL CONDITIONING

To control the generation of audio of varying lengths, we employ (i) text conditioning to control the content of the generated audio and (ii) duration conditioning to dictate the output audio length, up to a maximum of 30 seconds.

Text Conditioning. We obtain an encoding c_{text} of the given textual description from a pretrained text-encoder. Given the strong performance of FLAN-T5 (Chung et al., 2022; Raffel et al., 2023) as conditioning in text-to-audio generation (Majumder et al., 2024; Ghosal et al., 2023), we select FLAN-T5 as our text encoder.

Duration Encoding. Inspired by the recent works (Evans et al., 2024c;a;b), to generate audios with variable length, we use a small neural network to encode the audio duration into a duration embedding c_{dur} that is concatenated with the text encoding c_{text} and fed into TANGOFLUX to control the duration of audio output.

2.3 MODEL ARCHITECTURE

Following the recent success of FLUX models in image generation¹, we adopt a hybrid MMDiT and DiT architecture as the backbone for TANGOFLUX. While MMDiT blocks demonstrated a strong performance, simplifying some of them into single DiT block improved scalability and parameter efficiency². These lead us to select a model architecture with 6 blocks of MMDiT, followed by 18 blocks of DiT. Each block has 8 attention heads of 128 width, totaling a width of 1024. This setting amounts to 515M parameters.

2.4 FLOW MATCHING

Several generative models have been successfully trained under the diffusion framework (Ho et al., 2020; Song et al., 2022; Liu et al., 2022). However, this approach is known to be sensitive to the choice of noise scheduler, which may significantly affect performance. In contrast, the flow matching (FM) framework (Lipman et al., 2023; Albergo & Vanden-Eijnden, 2023) has been shown to be more robust to the choice of noise scheduler, making it a preferred choice in many applications, including text-to-audio (TTA) and text-to-speech (TTS) tasks (Liu et al., 2024a; Le et al., 2023; Vyas et al., 2023).

Flow matching builds upon the continuous normalizing flows framework (Onken et al., 2021). It generates samples from a target distribution by learning a time-dependent vector field that maps samples from a simple prior distribution (e.g., Gaussian) to a complex target distribution. Prior work in TTA, such as AudioBox (Vyas et al., 2023) and Voicebox (Le et al., 2023), has predominantly adopted the Optimal Transport conditional path proposed by (Lipman et al., 2023). However, we utilize rectified flows (Liu et al., 2022) instead, which is a straight line path from noise to distribution, corresponding to the shortest path.

Rectified Flows. Given a latent representation of an audio sample x_1 , a noise sample $x_0 \sim \mathcal{N}(\mathbf{0}, \mathbf{I})$, time-step $t \in [0, 1]$, we can construct a training sample x_t where the model learns to predict a velocity $v_t = \frac{dx_t}{dt}$ that guides x_t to x_1 . While there exist several methods of constructing transport path x_t , we used rectified flows (RFs) (Liu et al., 2022), in which the forward process are straight paths between target distribution and noise distribution, defined in Eq. (1). It is empirically shown that rectified flows are more sample efficient and degrade less than other formulations, while consuming fewer sampling steps (Esser et al., 2024). The model $u(\mathbf{x}_t, t; \theta)$ directly regresses the ground truth velocity \mathbf{v}_t using the flow matching loss in Eq. (2).

$$x_t = (1-t)x_1 + t\tilde{x}_0, v_t = \frac{dx_t}{dt} = \tilde{x}_0 - x_1,$$
(1)

$$\mathcal{L}_{\rm FM} = \mathbb{E}_{x_1, x_0, t} \, \| u(x_t, t; \theta) - v_t \|^2 \,. \tag{2}$$

Inference. For inference, we sample a noise $\tilde{x}_0 \sim \mathcal{N}(\mathbf{0}, \mathbf{I})$ and use Euler solver to compute x_1 , based on the model-predicted velocity $u(\cdot; \theta)$ at each time step t.

https://blackforestlabs.ai/

²https://blog.fal.ai/auraflow/

2.5 CLAP-RANKED PREFERENCE OPTIMIZATION (CRPO)

CLAP-Ranked Preference Optimization (CRPO) leverages a text-audio joint-embedding model like CLAP (Wu* et al., 2023) as a proxy reward model to rank the generated audios by similarity with the input description and subsequently construct the preference pairs.

We set π_0 to a pre-trained checkpoint **TANGOFLUX**-base to align. Thereafter, CRPO iteratively aligns checkpoint $\pi_k := u(\cdot; \theta_k)$ into checkpoint π_{k+1} , starting from k = 0. Each alignment iteration consists of three steps: (i) batched online data generation, (ii) reward estimation and preference dataset creation, and (iii) fine-tuning π_k into π_{k+1} via direct preference optimization. This alignment process allows the model to continuously self-improve by generating and leveraging its own preference data.

This approach of alignment is inspired by a few LLM alignment approaches (Zelikman et al., 2022; Kim et al., 2024a; Yuan et al., 2024; Pang et al., 2024). However, there are key distinctions to our work: (i) we align rectified flows for audio generation, rather than autoregressive language models; (ii) while LLM alignment benefits from numerous off-the-shelf reward models (Lambert et al., 2024b), which ease the construction of preference datasets based on reward scores, LLM judged outputs, or programmatically verifiable answers, the audio domain lacks such models or method for evaluating audio. We demonstrate that the CLAP model can serve as an effective proxy audio reward model, enabling the creation of preference datasets (see Section 4.3). Finally, we highlight the necessity of generating online data at every iteration, as iterative optimization on offline data leads to quicker performance saturation and subsequent degradation.

2.5.1 CLAP AS A REWARD MODEL

CLAP reward score is calculated as the cosine similarity between textual and audio embeddings encoded by the model. Thus, we assume that CLAP can serve as a reasonable proxy reward model for evaluating audio outputs against the textual description. In Section 4.3, we demonstrate that using CLAP as a judge to choose the best-of-N inferred policies improves performance in terms of objective metrics.

2.5.2 BATCHED ONLINE DATA GENERATION

To construct a preference dataset at iteration k, we first sample a set of prompts M_k from a larger pool B. Subsequently, we generate N audios for each prompt $y_i \in M_k$ using π_k and use CLAP³ (Wu* et al., 2023) to rank those audios by similarity with y_i . For each prompt y_i , we select the highest-rewarded or -ranking audio x_i^w as the winner and the lowest-rewarded audio x_i^l as the loser, yielding a preference dataset $\mathcal{D}_k = \{(x_i^w, x_i^l, y_i) \mid y_i \in M_k\}$.

2.5.3 PREFERENCE OPTIMIZATION

Direct preference optimization (DPO) (Rafailov et al., 2024c) is shown to be effective at instilling human preferences in LLMs (Ouyang et al., 2022). Consequently, DPO is successfully translated into DPO-Diffusion (Wallace et al., 2023) for alignment of diffusion models. The DPO-diffusion loss is defined as

$$L_{\text{DPO-Diff}} = -\mathbb{E}_{n,\epsilon^{w},\epsilon^{l}} \log \sigma \Big(-\beta \Big[\\ \|\epsilon_{n}^{w} - \epsilon_{\theta}(x_{n}^{w})\|_{2}^{2} - \|\epsilon_{n}^{w} - \epsilon_{\text{ref}}(x_{n}^{w})\|_{2}^{2} \\ - \big(\|\epsilon_{n}^{l} - \epsilon_{\theta}(x_{n}^{l})\|_{2}^{2} - \|\epsilon_{n}^{l} - \epsilon_{\text{ref}}(x_{n}^{l})\|_{2}^{2} \big) \Big] \Big).$$
(3)

 $n \sim U(0,T)$ is a diffusion step among T steps; x_n^l and x_n^w represent the losing and winning audios, with $\epsilon \sim \mathcal{N}(0, \mathbf{I})$.

Following Esser et al. (2024), DPO-Diffusion loss is applicable to rectified flow through the equivalence (Lipman et al., 2023) between ϵ_{θ} and $u(\cdot; \theta)$, thereby the noise matching loss terms can be

³https://huggingface.co/lukewys/laion_clap/blob/main/

⁶³⁰k-audioset-best.pt

substituted with flow matching terms:

$$L_{\text{DPO-FM}} = -\mathbb{E}_{t \sim \mathcal{U}(0,1), x^w, x^l} \log \sigma \Big(-\beta \Big[\underbrace{\|u(x_t^w, t; \theta) - v_t^w\|_2^2}_{\text{Winning loss}} - \underbrace{\|u(x_t^l, t; \theta) - v_t^l\|_2^2}_{\text{Losing loss}} - \Big(\underbrace{\|u(x_t^w, t; \theta_{\text{ref}}) - v_t^w\|_2^2}_{\text{Winning reference loss}} - \underbrace{\|u(x_t^l, t; \theta_{\text{ref}}) - v_t^l\|_2^2}_{\text{Losing reference loss}} \Big) \Big] \Big), \tag{4}$$

where t is the flow matching timestep and x_t^l and x_t^w represent losing and winning audio, respectively.

The DPO loss for LLMs models the relative likelihood of the winner and loser responses, allowing minimization of the loss by increasing their margin, even if both log-likelihoods decrease (Pal et al., 2024). As DPO optimizes the relative likelihood of the winning responses over the losing ones, not their absolute values, convergence actually requires both likelihoods to decrease despite being counterintuitive (Rafailov et al., 2024b). The decrease in likelihood does not necessarily decrease performance, but required for improvement (Rafailov et al., 2024a). However, in the context of rectified flows, this behavior is less clear due to the challenges in estimating the likelihood of generating samples with classifier-free guidance (CFG). A closer look at \mathcal{L}_{DPO-FM} (Eq. (4)) reveals that it can similarly be minimized by increasing the margin between the winning and losing losses, even if both losses increase. In Section 4.5, we demonstrate that preference optimization of rectified flows via \mathcal{L}_{DPO-FM} suffer from this phenomenon as well.

To remedy this, we directly add the winning loss to the optimization objective to prevent *winning loss* from increasing:

$$\mathcal{L}_{CRPO} \coloneqq \mathcal{L}_{DPO-FM} + \mathcal{L}_{FM},$$

where \mathcal{L}_{FM} is the flow matching loss computed on the winning audio as shown in Eq. (2). While the DPO loss is effective at improving preference rankings between chosen and rejected audio, relying on it alone can lead to overoptimization. This can distort the semantic and structural fidelity of the winning audio, causing the model's outputs to drift from the desired distribution. Adding the \mathcal{L}_{FM} component mitigates this risk by anchoring the model to the high-quality attributes of the chosen data. This regularization stabilizes training and preserves the essential properties of the winning examples, ensuring a balanced and robust optimization process. Our empirical results demonstrates \mathcal{L}_{CRPO} outperform \mathcal{L}_{DPO-FM} as shown in Section 4.5.

3 EXPERIMENTS

3.1 MODEL TRAINING

We pretrained TANGOFLUX on Wavcaps (Mei et al., 2024) for 80 epochs with the AdamW (Loshchilov & Hutter, 2019), $\beta_1 = 0.9, \beta_2 = 0.95$, a max learning rate of 5×10^{-4} . We used a linear learning rate scheduler for 2000 steps. We used five A40 GPUs with a batch size of 16 on each device, resulting in an overall batch size of 80. After pretraining, TANGOFLUX was finetuned on the *AudioCaps* training set for 65 additional epochs. Several works find that sampling timesteps t from the middle of its range [0, 1] leads to superior results (Hang et al., 2024; Kim et al., 2024b; Karras et al., 2022), thus, we sampled t from a logit-normal distribution with a mean of 0 and variance of 1, following the approach in (Esser et al., 2024). We name this version as TANGOFLUX-base.

During the alignment phase, we used the same optimizer, but an overall batch size of 48, a maximum learning rate of 10^{-5} , and a linear warmup of 100 steps. For each iteration of CRPO, we train for 8 epochs and select the last epoch checkpoint to perform batched online data generation. We performed 5 iterations of CRPO due to the manifestation of performance saturation.

3.2 DATASETS

Training dataset. We use complete open source data which consists of approximately 400k audios from *Wavcaps* (Mei et al., 2024) and 45k audios from the training set of *AudioCaps*. (Kim et al.,

2019). Audios shorter than 30 seconds are padded with silence to 30s. Longer than 30 second audios are center cropped to 30 seconds. Since the audio files are mono, we duplicated the channel to create pseudostereo audios for compatibility with the VAE.

CRPO dataset. We initialize the prompt bank as the prompts of *AudioCaps* training set, with a total of 45k prompts. At the start of each iteration of CRPO, we randomly sample 20k prompts from the prompt bank and generate 5 audios per prompt, and use the CLAP model to construct 20k preference pairs.

Evaluation dataset. For the main results, we evaluated **TANGOFLUX** on the *AudioCaps* test set, using the same 886-sample split as (Majumder et al., 2024). Objective metrics are reported on this subset. Additionally, we categorized *AudioCaps* prompts using GPT-4 to identify those with multiple distinct events, such as "Birds chirping and thunder strikes," which includes "sound of birds chirping" and "sound of thunder." Results on these multi-event captions are reported separately. Subjective evaluation was conducted on an out-of-distribution dataset with 50 challenging prompts.

3.3 OBJECTIVE EVALUATION

Baselines. We compare **TANGOFLUX** to three existing strong text-to-audio generation baselines: Tango 2, AudioLDM 2, and Stable Audio Open, including the previous SOTA models. Across the baselines, we use the default recommended classifier free guidance (CFG) scale (Ho & Salimans, 2022) and the number of steps. For **TANGOFLUX**, we use a CFG scale of 4.5 and 50 steps for inference. Since **TANGOFLUX** and Stable Audio Open allow variable audio generation length, we set the duration conditioning to 10 seconds and use the first 10 seconds of generated audio to perform the evaluation. We also report the effect of CFG scale in the appendix A.1.

Evaluation metrics. We evaluate **TANGOFLUX** using both objective and subjective metrics. Following (Evans et al., 2024a), we report the four objective metrics: Fréchet Distance (FD_{open13}) (Cramer et al., 2019), Kullback–Leibler divergence (KL_{passt}), CLAP_{score}, and Inception Score (IS) (Salimans et al., 2016). These metrics allow high-quality audio evaluation up to 48kHz. FD_{open13} evaluates the similarity between the statistics of a generated audio set and another reference audio set in the feature space. A low FD_{open13} indicates a realistic audio that closely resembles the reference audio. KL_{passt} computes the KL divergence over the probabilities of the labels between the generated and the reference audio given the state-of-the-art audio tagger PaSST. A low KL_{passt} signifies the generated and reference audio share similar semantics tags. CLAP_{score} is a reference-free metric that measures the cosine similarity between the audio and the text prompt. High $CLAP_{score}$ score denotes the generated audio aligns with the textual prompt. IS measures the specificity and coverage of a set of samples. A high IS score represents the diversity in the generated audio. We use stable-audio-metrics (Evans et al., 2024a) to compute FDopen13, KLpasst, CLAPscore and AudioLDM evaluation toolkit (Liu et al., 2023) to compute IS. Note that we use different CLAP checkpoints to create our preference dataset (630k-audioset-best) and to perform evaluation (630k-audioset-fusion*best*)⁴. These results are indicated in Tables 1 and 2 as $CLAP_{score}$.

3.4 HUMAN EVALUATION

Following prior studies (Ghosal et al., 2023; Majumder et al., 2024), our subjective evaluation covers two key attributes of the generated audio: overall audio quality (OVL) and relevance to the text input (REL). OVL captures the general sound quality, including clarity and naturalness, ignoring the alignment with the input prompt. In contrast, REL quantifies the alignment of the generated audio with the provided text input. At least four annotators rate each audio sample on a scale from 0 (worst) to 100 (best) on both OVL and REL. This evaluation is performed on 50 GPT40-generated and human-vetted prompts and reported in terms of three metrics: *z*-score, Ranking, and Elo score. The evaluation instructions, annotators, and metrics are in Appendix A.3.

⁴https://huggingface.co/lukewys/laion_clap/blob/main/ 630k-audioset-fusion-best

Model	#Params.	Duration	Steps	$\mathrm{FD}_{\mathrm{openl3}}\downarrow$	$KL_{passt}\downarrow$	$\text{CLAP}_{\text{score}} \uparrow$	IS↑	Inference Time (s)
AudioLDM 2-large	712M	10 sec	200	108.3	1.81	0.419	7.9	24.8
Stable Audio Open	1056M	47 sec	100	89.2	2.58	0.291	9.9	8.6
Tango 2	866M	10 sec	200	108.4	1.11	0.447	9.0	22.8
TANGOFLUX-base	515M	30 sec	50	80.2	1.22	0.431	11.7	3.7
TANGOFLUX	515M	30 sec	50	75.1	1.15	0.480	12.2	3.7

Table 1: Comparison of text-to-audio models. Output length represents the duration of the generated audio. Objective metrics include FD_{open13} for Fréchet Distance, KL_{passt} for KL divergence, and $CLAP_{score}$ for alignment. All inferences are performed on the same A40 GPU. We report the trainable parameters in the #Params column.

Model	#Params.	Duration	$FD_{openl3}\downarrow$	$KL_{passt}\downarrow$	$\text{CLAP}_{\text{score}} \uparrow$	IS↑
AudioLDM 2-large	712M	10 sec	107.9	1.83	0.415	7.3
Stable Audio Open	1056M	47 sec	88.5	2.67	0.286	9.3
Tango 2	866M	10 sec	108.3	1.14	0.452	8.4
TANGOFLUX-base	515M	30 sec	79.7	1.23	0.438	10.7
TANGOFLUX	515M	30 sec	75.2	1.20	0.488	11.1

Table 2: Comparison of text-to-audio models on multi-event inputs.

4 RESULTS

4.1 MAIN RESULTS

Table 1 objectively compares **TANGOFLUX** with prior text-to-audio generation models on *Audio-Caps*. Performances on the prompts with more than one event, namely *multi-event* prompts, are reported in Table 2. These results suggest that **TANGOFLUX** consistently outperforms the prior works on all objective metrics, except Tango 2 on KL_{passt}. Interestingly, the margin on CLAP_{score} between **TANGOFLUX** and baselines is higher for *multi-event* prompts, indicating the superiority of **TANGOFLUX** at grasping complex instructions with multiple events and effectively capturing their nuanced details and relationships in the generated audio.

4.2 BATCHED ONLINE DATA GENERATION IS NECESSARY

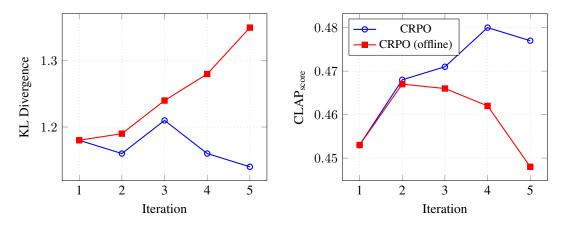


Figure 2: The trajectory of CLAP score and KL divergence across the training iterations. This plot shows the stark difference between online and offline training. Offline training clearly peaks early, by the second iteration, indicated by the peaking CLAP score and increasing KL. In contrast, the CLAP score of online training continues to increase until iteration 4, while the KL divergence has a clear downward trend throughout.

In Fig. 2, we present the results of five training iterations of CRPO, both with and without generating new data at each iteration. Our findings suggest that training on the same dataset over multiple

Dataset	$FD_{openl3}\downarrow$	$KL_{passt}\downarrow$	$\text{CLAP}_{\text{score}} \uparrow$
BATON	80.5	1.20	0.437
Audio Alpaca	80.0	1.20	0.448
CRPO	79.1	1.18	0.453

Table 3: Comparison of **TANGOFLUX** checkpoints aligned with three preference datasets. FD_{openl3} := Fréchet Distance and KL_{passt} := KL divergence.

iterations leads to quick performance saturation and eventual degradation. Specifically, for offline CRPO, the CLAP score decreases after the second iteration, while the KL increases significantly. By the final iteration, the performance degradation is evident from CLAP score and KL being worse than first iteration, emphasizing the limitations of offline data. In contrast, the online CRPO with data generation before each iteration outperforms the offline CRPO in terms of CLAP score and KL.

This performance degradation could be ascribed to reward over-optimization (Rafailov et al., 2024a; Gao et al., 2022). Kim et al. (2024a) showed that the reference model serves as a regularizer in DPO training for language models. Several iterations of updating the reference model with the same dataset thus may hamper the due regularization of the loss. In Section 4.5, we show the paradoxical performance degradation with loss minimization, indicating over-optimization.

4.3 CLAP AS REWARD MODEL

To validate CLAP as a proxy reward model for evaluating audio output, we further evaluate **TANGOFLUX** under a CLAP-driven Best-of-N policy, where $N \in \{1, 5, 10, 15\}$. We use CLAP 630k-audioset-best.pt checkpoint to rank the generated audios. The results in Table 4 suggest that increasing N yield better CLAP_{score} and KL_{passt} while FD_{openl3} remains about the same. This indicates that the CLAP can identify well-aligned audio outputs that better represent the textual descriptions, without compromising diversity or quality, as implied by the lower KL_{passt} and similar FD_{openl3}.

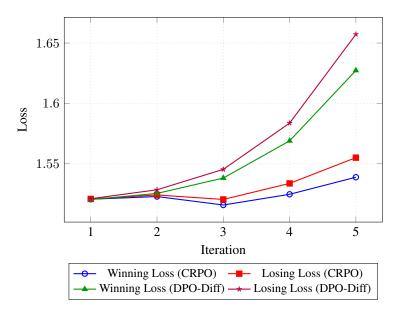


Figure 3: Winning and Losing losses of $\mathcal{L}_{\text{DPO-FM}}$ and $\mathcal{L}_{\text{CRPO}}$ at each iteration. Winning and Losing losses increase each iteration, as well as their margin.

4.4 CRPO SURPASSES STATIC AUDIO PREFERENCE DATASETS

To show the superiority of CRPO, we compare its performance with two other static audio preference datasets: Audio-Alpaca (Majumder et al., 2024) and BATON (Liao et al., 2024) (see Appendix A.4 for details).

We apply preference optimization to **TANGOFLUX**-base, lasting only one iteration since Audio-Alpaca and BATON are fixed datasets. Table 3 reports objective metrics FDopen13, KLpasst, and CLAPscore, demonstrating that preference optimization with the CRPO dataset outperforms the other two audio preference datasets across all metrics. Despite its simplicity, CRPO proves highly effective for constructing audio preference datasets for optimization.

Model	Ν	$FD_{open13}\downarrow$	$KL_{passt}\downarrow$	$\text{CLAP}_{\text{score}} \uparrow$
	1	75.0	1.15	0.480
TANGOLUW	5	74.3	1.14	0.494
TANGOFLUX	10	75.8	1.08	0.499
	15	75.1	1.11	0.502
	1	108.4	1.11	0.447
Tamara	5	108.8	1.05	0.467
Tango 2	10	108.4	1.08	0.474
	15	108.7	1.06	0.473

Table 4: Best-of-N FD, KL, and CLAP scores.

4.5 \mathcal{L}_{CRPO} VS \mathcal{L}_{DPO-FM}

To study the relationship between the winning and losing losses of \mathcal{L}_{CRPO} and \mathcal{L}_{DPO-FM} (see Eq. (4)), we calculate the average winning and losing losses of the final checkpoint (epoch 8) of each iteration on the training set. The losses are plotted in Fig. 3. Simultaneously in Fig. 4, we present the benchmark performances of the checkpoints by \mathcal{L}_{CRPO} and \mathcal{L}_{DPO-FM} on *AudioCaps* training set. Here, we only use fixed preference data by TANGOFLUX-base.

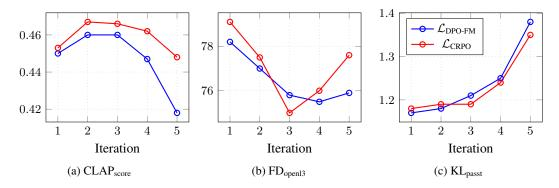


Figure 4: Comparison between \mathcal{L}_{DPO-FM} and \mathcal{L}_{CRPO} w.r.t. (a) CLAP_{score}, (b) FD_{open13}, and (c) KL_{passt} across iterations.

As shown in Fig. 3, the winning and losing losses of both \mathcal{L}_{CRPO} and \mathcal{L}_{DPO-FM} increase with each iteration, along with their difference/margin. Despite the increase in losses, Fig. 4 shows that benchmark performance improves, with \mathcal{L}_{CRPO} achieving superior results in CLAP_{score} while maintaining similar KL_{passt} and FD_{openl3} across all iterations. We observe a notable acceleration in loss growth from \mathcal{L}_{DPO-FM} after iteration 3, which may indicate performance saturation or degradation. In contrast, \mathcal{L}_{CRPO} exhibits a more gradual and stable increase in loss, maintaining a smaller margin and more controlled growth, leading to less performance degradation as compared to \mathcal{L}_{DPO-FM} . This highlights the role of the *winning loss* as a regularizer of the optimization dynamics by preventing the increase in margin at the cost of unmitigated increase of both *winning loss* and *losing loss*.

Our findings of increase in winning and losing losses in tandem with the margin is consistent with aligning LLMs with DPO (Rafailov et al., 2024b). This paradoxical performance improvement from both \mathcal{L}_{CRPO} and \mathcal{L}_{DPO-FM} is also noted by Rafailov et al. (2024a) in the context of LLMs.

TL;DR

1. Model Comparison:

- **TANGOFLUX** outperforms prior works in almost all objective metrics on *AudioCaps*, especially for prompts with multiple events.
- It achieves superior performance in FD_{open13}, CLAP_{score}, and Inception Score (IS), with notable efficiency gains (lowest inference time).
- Only Tango 2 marginally surpasses TANGOFLUX in KLpasst.

2. Multi-Event Prompts:

• The margin in CLAP_{score} between TANGOFLUX and baselines is larger for multi-event inputs, demonstrating its capability to handle complex and nuanced scenarios.

3. Training Strategies:

- Online batched data generation significantly outperforms offline strategies, preventing performance degradation caused by over-optimization.
- Online training maintains consistent improvement across CLAP_{score} and KL_{passt} over iterations.

4. Preference Optimization:

- CRPO dataset leads to better results than other preference datasets like BATON and Audio-Alpaca across all metrics.
- Larger N in the Best-of-N policy enhances $CLAP_{score}$ and KL_{passt} , validating CLAP as an effective reward model.

5. Optimization Techniques:

- \mathcal{L}_{CRPO} demonstrates more stable and effective optimization than \mathcal{L}_{DPO-FM} , with reduced performance saturation and better benchmark results.
- The controlled growth in optimization metrics with \mathcal{L}_{CRPO} highlights its robustness for rectified training processes.

6. Inference Time:

- While delivering superior performance, **TANGOFLUX** also boasts a much lower inference time, resulting in greater efficiency compared to other models.
- **TANGOFLUX** shows less performance decline compared to other models when sampling at fewer steps.

4.6 HUMAN EVALUATION RESULTS

The results of the human evaluation are presented in Table 5, with detailed comparisons of the models across the evaluated metrics: z-scores, rankings, and Elo scores for both overall audio quality (OVL) and relevance to the text input (REL).

z-scores: z-score mitigates individual scoring biases by normalization into a standard normal variable with zero mean and one standard deviation. **TANGOFLUX** demonstrated the highest performance across both metrics, with z-scores of 0.2486 for OVL and 0.6919 for REL. This indicates its superior quality and strong alignment with the input prompts. Conversely, AudioLDM 2 scored the lowest with z-scores of -0.3020 (OVL) and -0.4936 (REL), suggesting both lower sound quality and weaker adherence to textual inputs as compared to the other models.

Ranking: Rankings provide an ordinal measure of performance, complementing z-score findings. **TANGOFLUX** achieved the best rankings with a mean rank of 1.7 (OVL) and 1.1 (REL), and mode ranks of 2 (OVL) and 1 (REL), affirming its superiority in subjective evaluations. In contrast, AudioLDM 2 consistently ranked lowest, with mean ranks of 3.5 (OVL) and 3.7 (REL), and mode ranks of 4 for both metrics. StableAudio and Tango 2 had similar mean ranks for OVL

(2.4), but Tango 2 outperformed StableAudio on REL (mean ranks: 1.9 vs. 3.3). Notably, StableAudio's bimodal OVL ranks (modes 1 and 3) suggest polarized annotator perceptions, likely due to misalignment between prompts and outputs, as reflected in its REL rankings (mean 3.3, mode 3).

Elo Scores: Elo scores provide a probabilistic measure of model performance, by accounting for pairwise relative performance. Here, **TANGOFLUX** again excelled, achieving the highest Elo scores for both OVL (1,501) and REL (1,628). The Elo results highlight the robustness of **TANGOFLUX**, as it consistently outperformed other models in pairwise comparisons. Tango 2 emerged as the second-best performer, with Elo scores of 1,419 (OVL) and 1,507 (REL). StableAudio follows, showing competitive performance in OVL (1,444), but a weaker REL score (1,268). Like other metrics, AudioLDM 2 ranked last with the least Elo scores (1,236 for OVL and 1,196 for REL).

TL;DR

1. TANGOFLUX consistently demonstrated superior performance across all metrics, highlighting its strength in generating high-quality, text-relevant audio. This is particularly evident in its significant lead in the REL metrics, showcasing its robust capability to align with complex, multi-event prompts.

2. Tango 2 performed strongly in REL, reflecting its alignment capability. However, it slightly lagged behind TangoFlux in OVL, indicating potential room for improvement in audio clarity and naturalness.

3. Stable Audio Open displayed competitive performance in OVL, but its REL scores suggest limitations in accurately and faithfully representing complex text inputs.

4. AudioLDM2 consistently underperformed across all metrics, reflecting challenges in both audio quality and relevance to complex prompts. This positions it as the least preferred model in this evaluation.

z-scores			Ranking				Elo	
Model	OVL	REL	OVL		REL		OVL	REL
			Mean	Mode	Mean	Mode		
AudioLDM 2	-0.3020	-0.4936	3.5	4	3.7	4	1,236	1,196
SA Open	0.0723	-0.3584	2.4	1, 3	3.3	3	1,444	1,268
Tango 2	-0.019	0.1602	2.4	2	1.9	2	1,419	1,507
TANGOFLUX	0.2486	0.6919	1.7	2	1.1	1	1,501	1,628

Table 5: Human evaluation results on OVL (quality) and REL (relevance); SA Open := Stable Audio Open.

4.7 INFERENCE TIME VS PERFORMANCE

TANGOFLUX beats the other models in terms of performance per unit of inference time, measured w.r.t. CLAP and FD score. See Appendix A.2 for more details.

5 RELATED WORKS

Text-To-Audio Generation. TTA Generation has lately drawn attention due to AudioLDM (Liu et al., 2024b; 2023), Tango (Majumder et al., 2024; Ghosal et al., 2023; Kong et al., 2024), and Stable Audio (Evans et al., 2024a;c;b) series of models. These adopt the diffusion framework (Song & Ermon, 2020; Rombach et al., 2022; Song et al., 2022; Ho et al., 2020), which trains a latent diffusion model conditioned on textual embedding. Another common framework for TTA generation is flow matching which was employed in models such as VoiceBox (Le et al., 2023), AudioBox (Vyas et al., 2023), FlashAudio (Liu et al., 2024c).

Alignment Method. Preference optimization is the standard approach for aligning LLMs, achieved either by training a reward model to capture human preferences (Ouyang et al., 2022) or by using the LLM itself as the reward model (Rafailov et al., 2024c). Recent advances improve this process through iterative alignment, leveraging human annotators to construct preference pairs or utilizing pre-trained reward models. (Kim et al., 2024a; Chen et al., 2024; Gulcehre et al., 2023; Yuan et al., 2024). Verifiable answers can enhance the construction of preference pairs. For diffusion and flow-based models, Diffusion-DPO shows that these models can be aligned similarly (Wallace et al., 2023). However, constructing preference pairs for TTA is challenging due to the absence of "gold" audio for given text prompts and the subjective nature of audio. BATON (Liao et al., 2024) relies on human annotations, which is not scalable.

6 CONCLUSION

We introduce TANGOFLUX, a fast flow-based text-to-audio model aligned using synthetic preference data generated online during training. Objective and human evaluations show that TANGOFLUX produces audio more representative of user prompts than existing diffusion-based models, achieving state-of-the-art performance with significantly fewer parameters. Additionally, TANGOFLUX demonstrates greater robustness, maintaining performance even when sampling with fewer time steps. These advancements make TANGOFLUX a practical and scalable solution for widespread adoption.

References

- Michael S. Albergo and Eric Vanden-Eijnden. Building normalizing flows with stochastic interpolants, 2023. URL https://arxiv.org/abs/2209.15571.
- Zixiang Chen, Yihe Deng, Huizhuo Yuan, Kaixuan Ji, and Quanquan Gu. Self-play fine-tuning converts weak language models to strong language models, 2024. URL https://arxiv.org/abs/2401.01335.
- Yunfei Chu, Jin Xu, Xiaohuan Zhou, Qian Yang, Shiliang Zhang, Zhijie Yan, Chang Zhou, and Jingren Zhou. Qwen-audio: Advancing universal audio understanding via unified large-scale audio-language models, 2023. URL https://arxiv.org/abs/2311.07919.
- Yunfei Chu, Jin Xu, Qian Yang, Haojie Wei, Xipin Wei, Zhifang Guo, Yichong Leng, Yuanjun Lv, Jinzheng He, Junyang Lin, Chang Zhou, and Jingren Zhou. Qwen2-audio technical report, 2024. URL https://arxiv.org/abs/2407.10759.
- Hyung Won Chung, Le Hou, Shayne Longpre, Barret Zoph, Yi Tay, William Fedus, Yunxuan Li, Xuezhi Wang, Mostafa Dehghani, Siddhartha Brahma, Albert Webson, Shixiang Shane Gu, Zhuyun Dai, Mirac Suzgun, Xinyun Chen, Aakanksha Chowdhery, Alex Castro-Ros, Marie Pellat, Kevin Robinson, Dasha Valter, Sharan Narang, Gaurav Mishra, Adams Yu, Vincent Zhao, Yanping Huang, Andrew Dai, Hongkun Yu, Slav Petrov, Ed H. Chi, Jeff Dean, Jacob Devlin, Adam Roberts, Denny Zhou, Quoc V. Le, and Jason Wei. Scaling instruction-finetuned language models, 2022. URL https://arxiv.org/abs/2210.11416.
- Jade Copet, Felix Kreuk, Itai Gat, Tal Remez, David Kant, Gabriel Synnaeve, Yossi Adi, and Alexandre Défossez. Simple and controllable music generation, 2024. URL https://arxiv.org/ abs/2306.05284.
- Aurora Linh Cramer, Ho-Hsiang Wu, Justin Salamon, and Juan Pablo Bello. Look, listen, and learn more: Design choices for deep audio embeddings. In ICASSP 2019 - 2019 IEEE International Conference on Acoustics, Speech and Signal Processing (ICASSP), pp. 3852–3856, 2019. doi: 10.1109/ICASSP.2019.8682475.
- Patrick Esser, Sumith Kulal, Andreas Blattmann, Rahim Entezari, Jonas Müller, Harry Saini, Yam Levi, Dominik Lorenz, Axel Sauer, Frederic Boesel, Dustin Podell, Tim Dockhorn, Zion English, Kyle Lacey, Alex Goodwin, Yannik Marek, and Robin Rombach. Scaling rectified flow transformers for high-resolution image synthesis, 2024. URL https://arxiv.org/abs/2403.03206.

- Zach Evans, CJ Carr, Josiah Taylor, Scott H. Hawley, and Jordi Pons. Fast timing-conditioned latent audio diffusion, 2024a. URL https://arxiv.org/abs/2402.04825.
- Zach Evans, Julian D. Parker, CJ Carr, Zack Zukowski, Josiah Taylor, and Jordi Pons. Long-form music generation with latent diffusion, 2024b. URL https://arxiv.org/abs/2404. 10301.
- Zach Evans, Julian D. Parker, CJ Carr, Zack Zukowski, Josiah Taylor, and Jordi Pons. Stable audio open, 2024c. URL https://arxiv.org/abs/2407.14358.
- Leo Gao, John Schulman, and Jacob Hilton. Scaling laws for reward model overoptimization, 2022. URL https://arxiv.org/abs/2210.10760.
- Deepanway Ghosal, Navonil Majumder, Ambuj Mehrish, and Soujanya Poria. Text-to-audio generation using instruction-tuned llm and latent diffusion model, 2023. URL https://arxiv. org/abs/2304.13731.
- Caglar Gulcehre, Tom Le Paine, Srivatsan Srinivasan, Ksenia Konyushkova, Lotte Weerts, Abhishek Sharma, Aditya Siddhant, Alex Ahern, Miaosen Wang, Chenjie Gu, Wolfgang Macherey, Arnaud Doucet, Orhan Firat, and Nando de Freitas. Reinforced self-training (rest) for language modeling, 2023. URL https://arxiv.org/abs/2308.08998.
- Tiankai Hang, Shuyang Gu, Chen Li, Jianmin Bao, Dong Chen, Han Hu, Xin Geng, and Baining Guo. Efficient diffusion training via min-snr weighting strategy, 2024. URL https://arxiv.org/abs/2303.09556.
- Jonathan Ho and Tim Salimans. Classifier-free diffusion guidance, 2022. URL https://arxiv.org/abs/2207.12598.
- Jonathan Ho, Ajay Jain, and Pieter Abbeel. Denoising diffusion probabilistic models, 2020. URL https://arxiv.org/abs/2006.11239.
- Jiawei Huang, Yi Ren, Rongjie Huang, Dongchao Yang, Zhenhui Ye, Chen Zhang, Jinglin Liu, Xiang Yin, Zejun Ma, and Zhou Zhao. Make-an-audio 2: Temporal-enhanced text-to-audio generation, 2023a. URL https://arxiv.org/abs/2305.18474.
- Rongjie Huang, Jiawei Huang, Dongchao Yang, Yi Ren, Luping Liu, Mingze Li, Zhenhui Ye, Jinglin Liu, Xiang Yin, and Zhou Zhao. Make-an-audio: Text-to-audio generation with prompt-enhanced diffusion models, 2023b. URL https://arxiv.org/abs/2301.12661.
- Hakan Inan, Kartikeya Upasani, Jianfeng Chi, Rashi Rungta, Krithika Iyer, Yuning Mao, Michael Tontchev, Qing Hu, Brian Fuller, Davide Testuggine, and Madian Khabsa. Llama guard: Llmbased input-output safeguard for human-ai conversations, 2023. URL https://arxiv.org/ abs/2312.06674.
- Tero Karras, Miika Aittala, Timo Aila, and Samuli Laine. Elucidating the design space of diffusionbased generative models, 2022. URL https://arxiv.org/abs/2206.00364.
- Chris Dongjoo Kim, Byeongchang Kim, Hyunmin Lee, and Gunhee Kim. AudioCaps: Generating captions for audios in the wild. In Jill Burstein, Christy Doran, and Thamar Solorio (eds.), Proceedings of the 2019 Conference of the North American Chapter of the Association for Computational Linguistics: Human Language Technologies, Volume 1 (Long and Short Papers), pp. 119–132, Minneapolis, Minnesota, June 2019. Association for Computational Linguistics. doi: 10.18653/v1/N19-1011. URL https://aclanthology.org/N19-1011.
- Dahyun Kim, Yungi Kim, Wonho Song, Hyeonwoo Kim, Yunsu Kim, Sanghoon Kim, and Chanjun Park. sdpo: Don't use your data all at once, 2024a. URL https://arxiv.org/abs/2403. 19270.
- Myunsoo Kim, Donghyeon Ki, Seong-Woong Shim, and Byung-Jun Lee. Adaptive non-uniform timestep sampling for diffusion model training, 2024b. URL https://arxiv.org/abs/2411.09998.

- Diederik P Kingma and Max Welling. Auto-encoding variational bayes, 2022. URL https: //arxiv.org/abs/1312.6114.
- Zhifeng Kong, Sang gil Lee, Deepanway Ghosal, Navonil Majumder, Ambuj Mehrish, Rafael Valle, Soujanya Poria, and Bryan Catanzaro. Improving text-to-audio models with synthetic captions, 2024. URL https://arxiv.org/abs/2406.15487.
- Nathan Lambert, Jacob Morrison, Valentina Pyatkin, Shengyi Huang, Hamish Ivison, Faeze Brahman, Lester James V. Miranda, Alisa Liu, Nouha Dziri, Shane Lyu, Yuling Gu, Saumya Malik, Victoria Graf, Jena D. Hwang, Jiangjiang Yang, Ronan Le Bras, Oyvind Tafjord, Chris Wilhelm, Luca Soldaini, Noah A. Smith, Yizhong Wang, Pradeep Dasigi, and Hannaneh Hajishirzi. Tulu 3: Pushing frontiers in open language model post-training, 2024a. URL https://arxiv.org/abs/2411.15124.
- Nathan Lambert, Valentina Pyatkin, Jacob Morrison, LJ Miranda, Bill Yuchen Lin, Khyathi Chandu, Nouha Dziri, Sachin Kumar, Tom Zick, Yejin Choi, Noah A. Smith, and Hannaneh Hajishirzi. Rewardbench: Evaluating reward models for language modeling, 2024b. URL https://arxiv.org/abs/2403.13787.
- Matthew Le, Apoorv Vyas, Bowen Shi, Brian Karrer, Leda Sari, Rashel Moritz, Mary Williamson, Vimal Manohar, Yossi Adi, Jay Mahadeokar, and Wei-Ning Hsu. Voicebox: Text-guided multilingual universal speech generation at scale, 2023. URL https://arxiv.org/abs/2306. 15687.
- Huan Liao, Haonan Han, Kai Yang, Tianjiao Du, Rui Yang, Zunnan Xu, Qinmei Xu, Jingquan Liu, Jiasheng Lu, and Xiu Li. Baton: Aligning text-to-audio model with human preference feedback, 2024. URL https://arxiv.org/abs/2402.00744.
- Yaron Lipman, Ricky T. Q. Chen, Heli Ben-Hamu, Maximilian Nickel, and Matt Le. Flow matching for generative modeling, 2023. URL https://arxiv.org/abs/2210.02747.
- Alexander H. Liu, Matt Le, Apoorv Vyas, Bowen Shi, Andros Tjandra, and Wei-Ning Hsu. Generative pre-training for speech with flow matching, 2024a. URL https://arxiv.org/abs/ 2310.16338.
- Haohe Liu, Zehua Chen, Yi Yuan, Xinhao Mei, Xubo Liu, Danilo Mandic, Wenwu Wang, and Mark D. Plumbley. Audioldm: Text-to-audio generation with latent diffusion models, 2023. URL https://arxiv.org/abs/2301.12503.
- Haohe Liu, Yi Yuan, Xubo Liu, Xinhao Mei, Qiuqiang Kong, Qiao Tian, Yuping Wang, Wenwu Wang, Yuxuan Wang, and Mark D. Plumbley. Audioldm 2: Learning holistic audio generation with self-supervised pretraining, 2024b. URL https://arxiv.org/abs/2308.05734.
- Huadai Liu, Jialei Wang, Rongjie Huang, Yang Liu, Heng Lu, Wei Xue, and Zhou Zhao. Flashaudio: Rectified flows for fast and high-fidelity text-to-audio generation, 2024c. URL https: //arxiv.org/abs/2410.12266.
- Xingchao Liu, Chengyue Gong, and Qiang Liu. Flow straight and fast: Learning to generate and transfer data with rectified flow, 2022. URL https://arxiv.org/abs/2209.03003.
- Ilya Loshchilov and Frank Hutter. Decoupled weight decay regularization, 2019. URL https: //arxiv.org/abs/1711.05101.
- Navonil Majumder, Chia-Yu Hung, Deepanway Ghosal, Wei-Ning Hsu, Rada Mihalcea, and Soujanya Poria. Tango 2: Aligning diffusion-based text-to-audio generations through direct preference optimization, 2024. URL https://arxiv.org/abs/2404.09956.
- Xinhao Mei, Chutong Meng, Haohe Liu, Qiuqiang Kong, Tom Ko, Chengqi Zhao, Mark D. Plumbley, Yuexian Zou, and Wenwu Wang. WavCaps: A ChatGPT-assisted weakly-labelled audio captioning dataset for audio-language multimodal research. *IEEE/ACM Transactions on Audio*, *Speech, and Language Processing*, pp. 1–15, 2024.

- Derek Onken, Samy Wu Fung, Xingjian Li, and Lars Ruthotto. Ot-flow: Fast and accurate continuous normalizing flows via optimal transport, 2021. URL https://arxiv.org/abs/2006.00104.
- Long Ouyang, Jeff Wu, Xu Jiang, Diogo Almeida, Carroll L. Wainwright, Pamela Mishkin, Chong Zhang, Sandhini Agarwal, Katarina Slama, Alex Ray, John Schulman, Jacob Hilton, Fraser Kelton, Luke Miller, Maddie Simens, Amanda Askell, Peter Welinder, Paul Christiano, Jan Leike, and Ryan Lowe. Training language models to follow instructions with human feedback, 2022. URL https://arxiv.org/abs/2203.02155.
- Arka Pal, Deep Karkhanis, Samuel Dooley, Manley Roberts, Siddartha Naidu, and Colin White. Smaug: Fixing failure modes of preference optimisation with dpo-positive, 2024. URL https: //arxiv.org/abs/2402.13228.
- Richard Yuanzhe Pang, Weizhe Yuan, Kyunghyun Cho, He He, Sainbayar Sukhbaatar, and Jason Weston. Iterative reasoning preference optimization, 2024. URL https://arxiv.org/ abs/2404.19733.
- William Peebles and Saining Xie. Scalable diffusion models with transformers, 2023. URL https://arxiv.org/abs/2212.09748.
- Rafael Rafailov, Yaswanth Chittepu, Ryan Park, Harshit Sikchi, Joey Hejna, Bradley Knox, Chelsea Finn, and Scott Niekum. Scaling laws for reward model overoptimization in direct alignment algorithms, 2024a. URL https://arxiv.org/abs/2406.02900.
- Rafael Rafailov, Joey Hejna, Ryan Park, and Chelsea Finn. From r to q*: Your language model is secretly a q-function, 2024b. URL https://arxiv.org/abs/2404.12358.
- Rafael Rafailov, Archit Sharma, Eric Mitchell, Stefano Ermon, Christopher D. Manning, and Chelsea Finn. Direct preference optimization: Your language model is secretly a reward model, 2024c. URL https://arxiv.org/abs/2305.18290.
- Colin Raffel, Noam Shazeer, Adam Roberts, Katherine Lee, Sharan Narang, Michael Matena, Yanqi Zhou, Wei Li, and Peter J. Liu. Exploring the limits of transfer learning with a unified text-to-text transformer, 2023. URL https://arxiv.org/abs/1910.10683.
- Robin Rombach, Andreas Blattmann, Dominik Lorenz, Patrick Esser, and Björn Ommer. Highresolution image synthesis with latent diffusion models, 2022. URL https://arxiv.org/ abs/2112.10752.
- Tim Salimans, Ian Goodfellow, Wojciech Zaremba, Vicki Cheung, Alec Radford, and Xi Chen. Improved techniques for training gans, 2016. URL https://arxiv.org/abs/1606.03498.
- Jiaming Song, Chenlin Meng, and Stefano Ermon. Denoising diffusion implicit models, 2022. URL https://arxiv.org/abs/2010.02502.
- Yang Song and Stefano Ermon. Generative modeling by estimating gradients of the data distribution, 2020. URL https://arxiv.org/abs/1907.05600.
- Changli Tang, Wenyi Yu, Guangzhi Sun, Xianzhao Chen, Tian Tan, Wei Li, Lu Lu, Zejun Ma, and Chao Zhang. Salmonn: Towards generic hearing abilities for large language models, 2024. URL https://arxiv.org/abs/2310.13289.
- Ashish Vaswani, Noam Shazeer, Niki Parmar, Jakob Uszkoreit, Llion Jones, Aidan N. Gomez, Lukasz Kaiser, and Illia Polosukhin. Attention is all you need, 2023. URL https://arxiv. org/abs/1706.03762.
- Apoorv Vyas, Bowen Shi, Matthew Le, Andros Tjandra, Yi-Chiao Wu, Baishan Guo, Jiemin Zhang, Xinyue Zhang, Robert Adkins, William Ngan, Jeff Wang, Ivan Cruz, Bapi Akula, Akinniyi Akinyemi, Brian Ellis, Rashel Moritz, Yael Yungster, Alice Rakotoarison, Liang Tan, Chris Summers, Carleigh Wood, Joshua Lane, Mary Williamson, and Wei-Ning Hsu. Audiobox: Unified audio generation with natural language prompts, 2023. URL https://arxiv.org/abs/ 2312.15821.

- Bram Wallace, Meihua Dang, Rafael Rafailov, Linqi Zhou, Aaron Lou, Senthil Purushwalkam, Stefano Ermon, Caiming Xiong, Shafiq Joty, and Nikhil Naik. Diffusion model alignment using direct preference optimization, 2023. URL https://arxiv.org/abs/2311.12908.
- Yusong Wu*, Ke Chen*, Tianyu Zhang*, Yuchen Hui*, Taylor Berg-Kirkpatrick, and Shlomo Dubnov. Large-scale contrastive language-audio pretraining with feature fusion and keyword-to-caption augmentation. In *IEEE International Conference on Acoustics, Speech and Signal Processing, ICASSP*, 2023.
- Jinlong Xue, Yayue Deng, Yingming Gao, and Ya Li. Auffusion: Leveraging the power of diffusion and large language models for text-to-audio generation, 2024. URL https://arxiv.org/ abs/2401.01044.
- Weizhe Yuan, Richard Yuanzhe Pang, Kyunghyun Cho, Xian Li, Sainbayar Sukhbaatar, Jing Xu, and Jason Weston. Self-rewarding language models, 2024. URL https://arxiv.org/ abs/2401.10020.
- Eric Zelikman, Yuhuai Wu, Jesse Mu, and Noah D. Goodman. Star: Bootstrapping reasoning with reasoning, 2022. URL https://arxiv.org/abs/2203.14465.

Model	Steps	CFG	$FD_{open13}\downarrow$	$KL_{passt}\downarrow$	$CLAP_{score} \uparrow$
	50	3.0	77.7	1.14	0.479
TANCOLUN	50	3.5	76.1	1.14	0.481
TANGOFLUX	50	4.0	74.9	1.15	0.476
	50	4.5	75.1	1.15	0.480
	50	5.0	74.6	1.15	0.472

Table 6: TANGOFLUX with different classifier free guidance (CFG) values.

A APPENDIX

A.1 EFFECT OF CFG SCALE

We conduct an ablation of the effect of CFG scale for **TANGOFLUX** and show the result in Table 6. It reveals a trade-off: higher CFG values improve FD score (lower FD) but slightly reduce semantic alignment (CLAP score), which peaks at CFG=3.5. The results emphasize CFG=3.5 as the optimal balance between fidelity and semantic relevance.

A.2 INFERENCE TIME VS PERFORMANCE COMPARISON

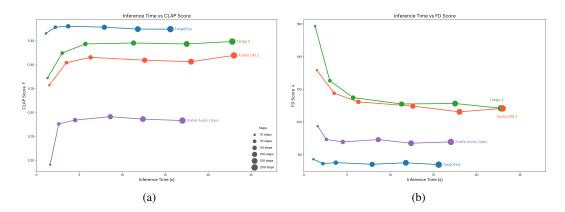


Figure 5: Comparison of (a) CLAP and (b) FD Scores vs Inference Time for each model. Results are plotted for step counts of 10, 25, 50, 100, 150, and 200.

Across models, we compare the trajectory of CLAP and FD scores with increasing inference time for steps 10, 25, 50, 100, 150, and 200, as shown in Figure 5. TANGOFLUX demonstrates a remarkable balance between efficiency and performance, consistently achieving higher CLAP scores and lower FD scores while requiring significantly less inference time compared to other models. For example, at 50 steps, TANGOFLUX achieves a CLAP score of 0.480 and an FD score of 75.1 in just 3.7 seconds. In comparison, Stable Audio Open requires 4.5 seconds for the same step count but only achieves a CLAP score of 0.284 (41% lower than TANGOFLUX) and an FD score of 87.8 (17% worse than TANGOFLUX). This demonstrates that TANGOFLUX achieves superior performance metrics in less time. Additionally, at a lower step count of 10, TANGOFLUX maintains strong performance with a CLAP score of 0.465 and an FD score of 77.2 in just 1.1 seconds. In contrast, Audioldm2 at the same step count achieves a lower CLAP score of 0.357 (23% lower) and a significantly worse FD score of 131.7 (70% higher), while requiring 1.5 seconds (36% more time). We also observe that reducing the step count from 200 to 10 has a minimal impact on TANGOFLUX's performance, highlighting its robustness. Specifically, TANGOFLUX's CLAP score decreases by only 3.2% (from 0.480 to 0.465), and its FD score increases by only 4.5% (from 73.9 to 77.2). In contrast, Tango 2 shows a larger degradation, with its CLAP score decreasing by 16.0% (from 0.443 to 0.372) and its FD score increasing by 37.8% (from 108.4 to 158.6).

These results highlight **TANGOFLUX**'s effectiveness in delivering high-quality outputs with lower computational requirements, making it a highly efficient choice for scenarios where inference time is critical.

A.3 HUMAN EVALUATION

The human evaluation was performed using a web-based Gradio⁵ app. Each annotator was presented with 20 prompts, each having four audio samples generated by four distinct text-to-audio models, shuffled randomly, as shown in Fig. 6. Before the annotation process, the annotators were instructed with the following directive:

Welcome *username*

Instructions for evaluating audio clips

Please carefully read the instructions below.

Task

You are to evaluate four 10-second-long audio outputs to each of the 20 prompts below. These four outputs are from four different models. You are to judge each output with respect to two qualities:

- Overall Quality (OVL): The overall quality of the audio is to be judged on a scale from 0 to 100: 0 being absolute noise with no discernible feature. Whereas, 100 is perfect. **Overall fidelity, clarity, and noisiness of the audio are important here.**
- Relevance (REL): The extent of audio alignment with the prompt is to be judged on a scale from 0 to 100: with 0 being absolute irrelevance to the input description. Whereas, 100 is a perfect representation of the input description. You are to judge if the concepts from the input prompt appear in the audio in the described temporal order.

You may want to compare the audios of the same prompt with each other during the evaluation.

Listening guide

- 1. Please use a head/earphone to listen to minimize exposure to the external noise.
- 2. Please move to a quiet place as well, if possible.

UI guide

- 1. Each audio clip has two attributes OVL and REL below. You may select the appropriate option from the dropdown list.
- 2. To save your judgments, please click on any of the *save* buttons. All the *save* buttons function identically. They are placed everywhere to avoid the need to scroll to save.

Hope the instructions were clear. Please feel free to reach out to us for any queries.

A.3.1 EVALUATION DATASET

To evaluate the instruction-following capabilities and robustness of TTA models, we created 50 outof-distribution complex captions, such as "*A pile of coins spills onto a wooden table with a metallic clatter, followed by the hushed murmur of a tavern crowd and the creak of a swinging door*". These captions describe 3–6 events and aim to go beyond conventional or overused sounds in the evaluation sets, such as simple animal noises, footsteps, or city ambiance. Events were identified using GPT40 to evaluate the captions generated. Each of the generated prompts contains multiple events including several where the temporal order of the events must be maintained. Details of our caption generation template and samples of generated captions can be found in the Appendix A.3.

⁵https://www.gradio.app

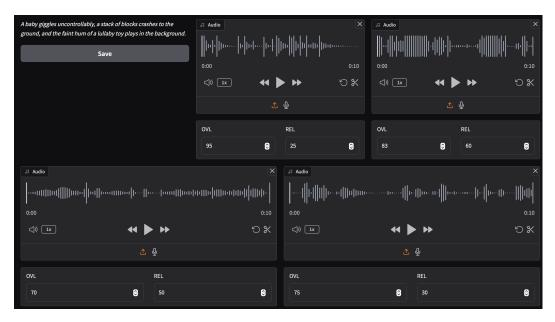


Figure 6: The Gradio-based human evaluation form created for the annotators to score the model generated audios with respect to the input prompts.

A.3.2 METRICS

We report three key metrics for subjective evaluation:

z-score: The average of the scores assigned by individual annotators. Due to the subjective nature of these scores and the significant variance observed in the annotator scoring patterns, the ratings were normalized to z-scores at the annotator level: $z_{ij} = (s_{ij} - \mu_i)/\sigma_i$. z_{ij} : The z-score for annotator *i*'s score of model M_j . This is the score after applying z-score normalization. s_{ij} : The raw score assigned by annotator *i* to model *j*. This is the original score before normalization. μ_i : The mean score assigned by annotator *i* across all models. It represents the central tendency of the annotator's scoring pattern. σ_i : The standard deviation of annotator *i*'s scores across all models. This measures the variability or spread in the annotator's ratings.

This normalization procedure adjusts the raw scores, centering them around the annotator's mean score and scaling by the annotator's score spread (standard deviation). This ensures that scores from different annotators are comparable, helping to mitigate individual scoring biases.

Ranking: Despite z-score normalization, the variability in annotator scoring can still introduce noise into the evaluation process. To address this, models are also ranked based on their absolute scores. We utilize the mean (average rank of a model), and mode (the most common rank of a model) as metrics for evaluating these rankings.

Elo: Elo-based evaluation, a widely adopted method in language model assessment, involves pairwise model comparisons. We first normalized the absolute scores of the models using z-score normalization and then derived Elo scores from these pairwise comparisons. Elo score mitigates the noise and inconsistencies observed in scoring and ranking techniques. Specifically, Elo considers the relative performance between models rather than relying solely on absolute or averaged scores, providing a more robust measure of model quality under subjective evaluation. While ranking-based evaluation provides an ordinal comparison of models, determining the order of performance (e.g., Model A ranks first, Model B ranks second), it does not capture the magnitude of differences between ranks. For instance, if the difference between the first and second rankers is minimal, this is not evident from ranks alone. Elo scoring addresses this limitation by integrating both ranking and pairwise performance data. In ranking-based systems, the rank R_i of a model M_i is determined purely by its position relative to others:

 $R_i =$ position of M_i in the sorted list of models based on performance.

However, this approach fails to quantify: 1) The gap in performance between consecutive ranks. 2) The consistency of relative performance across different pairwise comparisons. Elo scoring provides a probabilistic measure of model performance based on pairwise comparisons. By leveraging annotator scores, Elo assigns a continuous score E_i to each model M_i , capturing its relative strength.

A.3.3 PROMPTS USED IN THE EVALUATION

Prompts	Multiple Events	Temporal Events
A robotic arm whirs frantically while an electric plasma arc crackles and a metallic voice counts down ominously, interspersed with glass vials clinking to the floor.	<i>√</i>	<i>✓</i>
Unfamiliar chirps overlap with a low, throbbing hum as bioluminescent plants audibly crackle and squelch with movement.	✓	×
Dripping water echoes sharply, a distant growl rever- berates through the cavern, and soft scraping metal suggests something lurking unseen.	✓	×
Alarms blare with rising urgency as fragments clatter against a metallic hull, interrupted by a faint hiss of escaping air.	✓	 Image: A start of the start of
Hundreds of tiny wings buzz with a chaotic pitch shift, joined by the faint clattering of mandibles and an organic squish as they collide.	✓	×
Jagged rocks crumble underfoot while distant ocean waves crash below, punctuated by the sudden snap of a rope.	✓	✓
Digital beeps and chirps meld with overlapping chat- ter in multiple languages, as automated drones whiz past, scanning barcodes audibly.	✓	×
Rusted swings creak in rhythmic disarray, a faint me- chanical laugh stutters from a distant speaker, and the sound of gravel crunches under unseen footsteps.	✓	×
Bubbling lava gurgles ominously, instruments beep ir- regularly, and faint crackling signals static from a fail- ing radio.	1	✓
Tiny pops and hisses of chemical reactions intermin- gle with the rhythmic pumping of a centrifuge and the soft whirr of air filtration.	 Image: A start of the start of	×
The faint hiss of a gas leak grows louder as metal chains rattle and a single marble rolls across the floor.	1	✓
A hand slaps a table sharply, followed by the shuffle of playing cards and the hum of an overhead fan.	1	 Image: A start of the start of
A train horn blares in the distance as a bicycle bell chimes and a soda can pops open with a fizzy hiss.	1	×
A drawer creaks open, papers rustle wildly, and the sharp click of a lock snapping shut echoes.	1	×
A burst of static interrupts soft typing sounds, fol- lowed by the distant chirp of a pager and a cough.	1	✓

A heavy book thuds onto a desk, accompanied by the faint buzz of a fluorescent light and a muffled sneeze.	✓	×
The sharp squeak of sneakers on a gym floor blends with the rhythmic bounce of a basketball and the screech of a metal door.	1	×
An elevator dings, its doors sliding open, as muffled voices overlap with the shuffle of heavy bags.	✓	×
A clock ticks steadily, a light switch clicks on, and the crackle of a fire igniting briefly fills the silence.	<i>✓</i>	 Image: A start of the start of
A fork scrapes a plate, water drips slowly into a sink, and the faint hum of a refrigerator lingers in the back- ground.	1	×
A cat hisses sharply as glass shatters nearby, followed by hurried footsteps and the slam of a closing door.	1	✓
A parade marches through a town square, with drum- beats pounding, children clapping, and a horse neigh- ing amidst the commotion.	1	 Image: A start of the start of
A basketball bounces rhythmically on a court, shoes squeak against the floor, and a referee's whistle cuts through the air.	1	×
A baby giggles uncontrollably, a stack of blocks crashes to the ground, and the faint hum of a lullaby toy plays in the background.	1	×
The rumble of a subway train grows louder, followed by the screech of brakes and muffled announcements over a crackling speaker.	1	✓
A beekeeper moves carefully as bees buzz intensely, a smoker puffs softly, and wooden frames creak as they're lifted.	✓	×
A dog shakes off water with a noisy splatter, a bicycle bell rings, and a distant lawnmower hums faintly in the background.	✓	×
Books fall off a shelf with a heavy thud, a chair scrapes loudly across a wooden floor, and a surprised gasp echoes.	1	×
A soccer ball hits a goalpost with a metallic clang, followed by cheers, clapping, and the distant hum of a commentator's voice.	1	✓
A hiker's pole taps against rocks, a mountain goat bleats sharply, and loose gravel tumbles noisily down a steep slope.	✓	✓
A rooster crows loudly at dawn, joined by the rustle of feathers and the crunch of chicken feed scattered on the ground.	✓	×
A carpenter saws through wood with steady strokes, a hammer strikes nails rhythmically, and a measuring tape snaps back with a metallic zing.	1	×

A frog splashes into a pond as dragonflies buzz nearby, accompanied by the distant croak of toads echoing through the marsh.	✓	×
The crack of a whip startles a herd of cattle, their hooves clatter against a dirt path as a rancher shouts commands.	1	×
A paper shredder whirs noisily, the rustle of docu- ments being fed in grows louder, and a stapler clicks shut in rapid succession.	✓	×
An elephant trumpets in the savanna as a herd stomps through dry grass, accompanied by the buzz of flies and the distant roar of a lion.	✓	×
A mime claps silently as a juggling act clinks glass balls together, and a crowd bursts into laughter at the clatter of a dropped prop.	\checkmark	×
A train conductor blows a sharp whistle, metal wheels screech on the rails, and passengers murmur while settling into their seats.	\checkmark	\checkmark
A squirrel chitters nervously as acorns drop from a tree, landing with dull thuds, while leaves rustle above in quick bursts of movement.	\checkmark	×
A blacksmith hammers molten iron with rhythmic clangs, a bellows pumps air with a whoosh, and sparks sizzle on a stone floor.	✓	×
A skateboard grinds loudly against a metal rail, fol- lowed by the sharp slap of wheels hitting pavement and a triumphant cheer from the rider.	\checkmark	×
An old typewriter clacks rapidly as paper rustles with each keystroke, interrupted by the sharp ding of the carriage return.	✓	×
A pack of wolves howls in unison as dry leaves crunch underfoot, and the faint trickle of a nearby stream echoes through the forest.	<i>√</i>	×

Table 7: Prompts used in human evaluation and their characteristics.

A.4 BATON AS A PREFERENCE DATASET

BATON contains human-annotated data where annotators assign a binary label of 0 or 1 to each audio sample based on its alignment with a given prompt: 1 indicates alignment, while 0 indicates misalignment. We construct a preference dataset by pairing audio samples labeled 1 (winners) with those labeled 0 (losers) for the same prompt, creating a set of winner-loser pairs.

A.5 MULTI-STAGED RELATION-AWARE EVALUATION

Main	Sub-	Sample Text Prompt	Main Category	Sub-Category	
Relation	Relation		Human	baby crying; talking; laughing;	
Temporal	before;	generate dog barking audio,	Audio	coughing; whistling	
Order	after; simultaneity	followed by cat meowing;	Animal Audio	cat meowing; bird chirping; dog barking; rooster crowing;	
a	close first;	close first: generate dog barking audio		sheep bleating	
Spatial Distance	far first; equal dist.	that is 1 meter away, follow- ed by another 5 meters away.	Machinery	boat horn; car horn; door bell; paper shredder; telephone ring	
Count	count	produce 3 audios: dog bark- ing, cat meowing and talking.	Human-Object Interaction	vegetable chopping; door slam; footstep; keyboard typing; toi- let flush	
Composit	Composit and; or;				
ionality	not; if-then-else	create dog barking audio or cat meowing audio.	Object-Object Interaction	emergent brake; glass drop; hammer nailing; key jingling;	
				wood sawing	

Table 8: Audio Events Relation Corpus.

Table 9: Audio Events Category Corpus.