
LOST IN THE DOCS

Felix Schumacher
Tomcat & JMeter
fschumacher@apache.org





AGENDA

- Where to find documentation
- Interesting bits found in the deep labyrinth of documentation



CONVENTIONS USED ON THE SLIDES

 Shorten long package names from org.apache.tomcat to o.a.t (or c for catalina)



LOST IN THE DOCS

- Possible reasons
 - Not reading the docs
 - Too much docs
 - Too many features
 - Source-Documented





HOW TO READ THE DOCS

Four main sources for documentation

- User Guide
- Reference
- Wiki
- Source



DOCS: TOMCAT USER GUIDE

Common use cases with sample code

https://tomcat.apache.org/tomcat-9.0-doc

When in doubt Start here



DOCS: REFERENCE

List of all configurable elements

Grouped by function

https://tomcat.apache.org/tomcat-9.0-doc/config/index.html

Good when you know what to look for



DOCS: WIKI

Community generated content

https://cwiki.apache.org/confluence/display/ TOMCAT

Helpful when you are looking for broader information about general usage



DOCS: SOURCE

Who needs documentation anyway

https://github.com/apache/tomcat/

Right place when you think documentation is wrong or missing



DOCS: OTHER SOURCES

Have a look around on the internet

E.g. by searching "site:tomcat.apache.org stuck thread" or use the mailing list


http://tomcat.apache.org/lists.html

For hard problems mailing list is really helpful



LOST IN THE DOCS

- Randomly picked interesting topics
- Subjective choice



PARALLEL DEPLOYMENT

- Enables deploying of new versions of your software without interruption
- Routes sessions to the correct version of your app
- Removes old versions when they are not used anymore (undeploy0ldVersions)



PARALLEL DEPLOYMENT MORE DOCS

Mentioned in Tomcat Reference and User Guide:

https://tomcat.apache.org/tomcat-9.0-doc/config/context.html

https://tomcat.apache.org/tomcat-9.0-doc/manager-howto.html



PARALLEL DEPLOYMENT USAGE

Deploy a new WAR with a name ending on ##VERSION_STRING

Example: R00T##001.war

Look out for warnings in the logs. You may hold on to your objects too tightly.



LOST IN SYSTEM PROPS

Tomcat can be fine tuned using quite a few system properties

They are listed at the reference section

http://tomcat.apache.org/tomcat-9.0-doc/config/systemprops.html



LOST IN TOO MANY SYSTEM PROPS

- System props can be defined in conf/catalina.properties
- CATALINA_OPTS is used on startup only
- System props are set for the whole JVM
- Location of catalina.properties can be specified by catalina.config property



PROPERTY_SOURCE

Inserts values into Tomcat's configuration files (context.xml, server.xml, web.xml)

New PropertySource that reads values from environment variables

Mentioned in Tomcat Reference:

https://tomcat.apache.org/tomcat-9.0-doc/config/systemprops.html



PROPERTY_SOURCE USAGE

In config file reference a value

```
<Context>
     <Resource name="jdbc/database"
         port="${db.port:-5432}" .../>
</Context>
that is set by Java system property
CATALINA OPTS="-Ddb.port=4223"
```



PROPERTY_SOURCE ADVANCED

o.a.t.util.digester.
PROPERTY_SOURCE=my.PropertySource

Create **my.PropertySource** that implements o.a.t.util.IntrospectionUtils.PropertySource and place it in \${CATALINA_BASE}/lib



RECYCLE_FACADES

Tomcat is re-using request/response objects

If you are **holding** onto those objects, you will get in **trouble**

This option gives you a new one every time



RECYCLE_FACADES

Set o.a.c.connector.RECYCLE_FACADES to true

Mentioned in Tomcat Reference

https://tomcat.apache.org/tomcat-9.0-doc/config/systemprops.html



DEFAULTS FOR VIRTUAL HOSTS

Tomcat can set defaults for web.xml and context.xml based on virtual hosts

Useful to customize webapps for different parties on the same instance



DEFAULTS FOR VIRTUAL HOST PREPS

Add a virtual host to server.xml inside Engine tag

```
<Host name="customerone"
    appBase="portal-webapps"
    unpackWars="true"
    autoDeploy="true" />
```

Create the webapps and conf folder

- \$ mkdir -p conf/Catalina/customerone
- \$ mkdir portal-webapps



DEFAULTS FOR VIRTUAL HOSTS USAGE

- Put web.xml.default and/or context.xml.default files in conf/Catalina/customerone
- Possible content is same as web.xml and context.xml
- Order of element lookup in the files is
 - 1) Files deployed with the webapp
 - 2) Files found in the virtual host config dir
 - 3) Files found in the default host (which is called localhost in default setup)



DEFAULTS FOR VIRTUAL HOSTS

Mentioned in Tomcat Reference https://tomcat.apache.org/tomcat-9.0-doc/c onfig/context.html

Mentioned in Tomcat User Guide https://tomcat.apache.org/tomcat-9.0-doc/virtual-hosting-howto.html



SOURCE CODE DOCS

A new way of Tomcat's cluster setup using Kubernetes is documented in the source only

OK, it can be found in the wiki, too



CLUSTER SETUP FOR KUBERNETES

- Tomcat's builtin session replication uses multicast to find cluster nodes
- Kubernetes doesn't like multicast
- Configure Membership Provider for Kubernetes
- Configure your application on Kubernetes



CLUSTER SETUP FOR KUBERNETES (TOMCAT SIDE)


Add a cluster definition in server.xml to your Engine or Host tag

```
<Cluster className="org.apache.catalina.ha.tcp.SimpleTcpCluster">
        <Channel
        className="org.apache.catalina.tribes.group.GroupChannel">
              <Membership
        className="o.a.c.t.membership.cloud.CloudMembershipService"/>
        </Channel>
    </Cluster>
```



CLUSTER SETUP DOCS

- https://www.slideshare.net/jfclere/from-acluster-to-the-cloud
- https://github.com/jfclere/tomcat-kuberne tes
- https://cwiki.apache.org/confluence/displa y/tomcat/ClusteringCloud



VALVES

- A small selection of built-in valves
 - StuckThreadDetectionValve
 - SemaphoreValve
 - RewriteValve



VALVES EXAMPLE 1

- StuckThreadDetectionValve detects requests that take too long
- Information about those requests is available through JMX and will be logged
- Optionally interrupts stuck threads




VALVES EXAMPLE 2

- SemaphoreValve guards a resource from too much concurrency
- Most useful for synchronous servlets
- Guards all or nothing:(
- Subclasses can control concurrency by overwriting SemaphoreValve#controlConcurrency(request, response)



VALVES EXAMPLE 3

- RewriteValve mimics Apache httpd rewrite module
- Use it for simple rewrite rules that are read from a file named rewrite.config



LOST IN TOO MANY FEATURES

You may be wondering why Tomcat provides **two** different pool implementations for JDBC



WHICH JDBC POOL

jdbc-pool

fixed problems found in old dbcp based pool capable of advanced stuff development has stalled

tomcat-dbcp

dbcp2 based pool (fixed the problems with old dbcp based pool) is actively maintained



LOST ON THE RUN

An often overlooked gem is the file **RUNNING.txt** in the root directory of a fresh Tomcat installation



BIN/SETENV.SH

Customize environment settings

Don't edit catalina.sh or startup.sh

- You don't need to
- Makes updates easier



MULTI-INSTANCE SETUP

- easy updates and lightweight instances
- CATALINA_HOME
 points to the extracted binaries downloaded from Tomcat homepage, can be read only
- CATALINA_BASE
 points to a stripped down installation that gets
 laid over CATALINA_HOME



MULTI-INSTANCE SETUP USAGE

```
$ TCV=apache-tomcat-9.0.38
 mkdir -p /srv/tomcat && cd /srv/tomcat
 tar xf "/tmp/${TCV}.tar.gz"
 mkdir -p
tc-instance/{bin,logs,webapps,temp,work}
 cp -r "${TCV}/conf" tc-instance
 export CATALINA HOME="$PWD/${TCV}"
 export CATALINA_BASE="$PWD/tc-instance"
$ "${CATALINA HOME}/bin/startup.sh"
```



RESOURCE FRAMEWORK

- Every "file" classes, jars, static resources in Tomcat is read through the resource framework. (Tomcat 8.5 and up)
- Replaces VirtualDirContext and VirtualWebappClassLoader from Tomcat 7.0 and below



RESOURCES EXAMPLE

```
<Context>
 <Resources>
 <PreResources
 base=
 "${catalina.base}/special-config.jar"
 className=
  "o.a.c.webresources.JarResourceSet"
 webAppMount=
 "/WEB-INF/classes" />
 </Resources>
</Context>
```



RESOURCES TYPES

- WebResourceSet (Interface)
- DirResourceSet (files as files)
- FileResourceSet (one file as a file)
- JarResourceSet (files inside jar as files)



RESOURCES ORDERING

- PreResources
- MainResources
- ClassResources
- JarResources
- PostResources



LOST IN THE DOCS

- Thanks for listening
- Questions?





LOST IN THE DOCS

- Thanks for listening
- Find missing docs and add them



