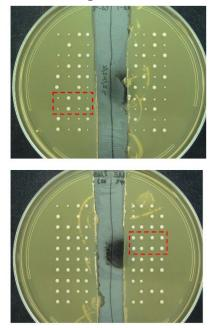
## Source data for Fig4e



Red Rectangles Represent Area Used in Main Figures


# advyc GFlag oMyc oFlag oFlag

### Source data for Fig4f

Red Rectangles Represent Area Used in Main Figures


#### Source data for Fig4g YPD

MMS (0.01%)



Red Rectangles Represent Area Used in Main Figures

#### Source data for Fig4h



Red Rectangles Represent Area Used in Main Figures