Monthly Debt Roundup asianbondsonline.adb.org



March 2022

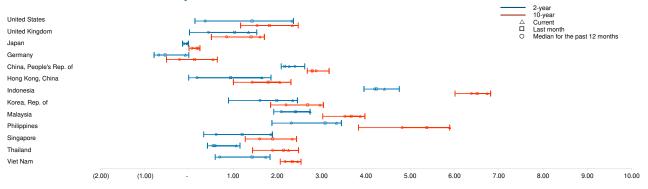
Changes in Financial Conditions (28 February-31 March 2022)

Economies	2-Year Government Bond (bps)	10-Year Government Bond (bps)	5-Year Credit Default Swap Spread (bps)	Equity Index (%)	FX Rate (%)	
United States	▲ 90.22	▲ 51.30	-	▲ 3.58	-	
United Kingdom	▲ 31.30	▲ 20.00	▲ 3.61	▲ 0.77	▼ 2.10	
Japan	▼ 0.50	▲ 2.80	▼ 0.30	▲ 3.94	▼ 5.51	
Germany	▲ 45.70	▲ 41.30	▲ 6.03	▼ 0.32	▼ 1.35	
China, People's Rep. of	▲ 10.00	▼ 0.30	▼ 3.55	▼ 6.07	▼ 0.48	
Hong Kong, China	▲ 71.10	▲ 26.50	-	▼ 3.15	▼ 0.24	
Indonesia	▲ 18.00	A 22.30	▼ 30.97	▲ 2.66	▲ 0.13	
Korea, Rep. of	▲ 36.10	▲ 28.00	▼ 2.38	▲ 2.17	▼ 0.79	
Malaysia	▲ 33.20	▲ 20.60	▼ 9.46	▼ 1.30	0.11	
Philippines	▲ 25.60	▲ 51.85	▼ 17.82	▼ 1.47	▼ 0.93	
Singapore	▲ 64.60	▲ 43.80	-	▲ 5.13	▲ 0.03	
Thailand	▲ 48.10	▲ 11.20	▼ 3.82	▲ 0.60	▼ 1.77	
Viet Nam	▲ 30.90	▲ 12.70	▼ 24.41	▲ 0.14	▼ 0.07	
- = not available, bps = basis points, FX = fore	eign exchange.					

Notes:

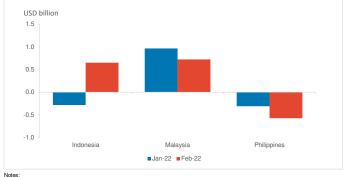
Notes: 1. Data reflect changes between 28 February and 31 March 2022. 2. Figures provided are in absolute terms. An arrow up (down) indicates an increase (decrease) from the figure of the previous month. For the foreign exchange rate, an arrow up (down) reflects an appreciation (depreciation) of the currency versus the US dollar Source: Bloomberg LP.

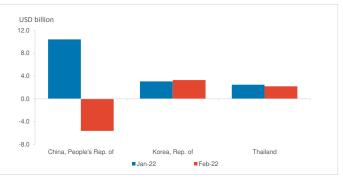
2-Year and 10-Year Local Currency Government Bond Yields



Note: End points reflect minimum and maximum for the past 12 months. Data coverage is up to 31 March 2022. Source: Bloomberg LP.

Foreign Bond Flows in Select Emerging East Asian Economies





and Thailand Thailand Pointing of the data of the second of

Policy Rate Adjustments, Select Economies (31 March 2021-31 March 2022)

	· · · · · · · · · · · · · · · · · · ·			•				·						
Economies	Policy Rate as of 31 March 2021	Monthly Change in Policy Rate										Policy Rate as of		
		Apr-21	May-21	Jun-21	Jul-21	Aug-21	Sep-21	Oct-21	Nov-21	Dec-21	Jan-22	Feb-22	Mar-22	31 March 2022
United States	0.25												▲ 0.25	0.50
Euro Area	-0.50													-0.50
Japan	-0.10													-0.10
China, People's Rep. of	2.95										V 0.	10		2.85
India	4.00													4.00
Indonesia	3.50													3.50
Korea, Rep. of	0.50					▲ 0.25			▲ 0.2	25	<u>م</u> 0.:	25		1.25
Malaysia	1.75													1.75
Philippines	2.00													2.00
Singapore	-							A			A			-
Thailand	0.50													0.50
Viet Nam	4.00													4.00

Notes:

1. Figures in percent. 2. For the People's Republic of China, the 1-year medium-term lending facility rate is used. While the 1-year benchmark lending rate is the official policy rate of the People's Bank of China, market players use the 1-year medium-term lending facility rate as a guide for the monetary policy linection of the People's Bank of China. Sources: Bloomberg LP and various central bank websites.